NETGEAR® BUSINESS





SDVoE-Ready M4300-96X Up to 96-port 10G, PoE options

The NETGEAR® M4300 Stackable Switch Series delivers L2/L3/L4 and IPv4/IPv6 cost-effective services for mid-enterprise edge and SMB core deployments with unrivalled ease of use: 10/40 Gigabit models can seamlessly stack with 1 Gigabit models within the series, enabling spine and leaf line-rate topologies. Nonstop forwarding (NSF) virtual chassis architectures provide advanced High

Availability (HA) with hitless failover across the stack. Intelligent NETGEAR IGMP Plus™ multicast allows for scalable Pro AV installations at Layer 2 without the PIM complexity. Dual redundant, modular power supplies equipping full width models contribute to business continuity management. Layer 3 feature set includes static, dynamic and policy-based routing - as standard. The NETGEAR M4300

Switch Series is perfect for wireless access, unified communications and professional AV-over-IP installations.

NETGEAR Intelligent Edge Switch solutions combine latest advances in hardware and software engineering for higher flexibility, lower complexity and stronger investment protection, at a highvalue price point.

Highlights

Best-in-class stacking

- M4300 is flexible enough for mixed stacking between 10/40 Gigabit and 1 Gigabit models, using any 10G/40G port with any media type (RJ45, SFP+, DAC cables)
- High-availability is another key
 differentiator for stackable solutions:
 in case of a master switch failure, NSF
 and hitless failover ensure the standby
 switch takes over while forwarding
 plane continues to forward traffic on
 the operational stack members
 without any service interruption

10G/40G modular solution

- The M4300-96X scales from 8 to 96 ports of 10G Ethernet by multiple of 8 ports, and from 2 to 24 ports of 40G Ethernet by multiple of 2 ports
- The 96X lets you start small with copper and fiber, including Multi-Gigabit
 2.5G/5G and PoE+ over 10G, and grow later in "non-blocking" mode just by adding port expansion cards

Higher flexibility

- Two half-width M4300 switches can be paired in a single rack space for redundant Top of Rack installations with Auto-iSCSI prioritization
- Removing the need for Layer-3
 PIM routing, IGMP Plus greatly simplifies
 system architectures with automated
 IGMP techniques across the entire AV
 over-IP network



Lower complexity

- Entire feature set including PTPv2, L2 switching (IGMP Plus) and L3 routing (static, RIP, OSPF, VRRP, PIM-SSM, PBR) is available without license
- DHCP/BootP innovative autoinstallation including firmware and configuration file upload automation

Investment protection

- Line-rate spine and leaf stacking topologies offer multiple possibilities in server rooms, in branch collapsed cores or at the edge of growing networks
- Even if an organization is not ready for high-speed backbone, 10G and 40G models can be added later to stacks of 1G models

Secure services

- With successive tiering, the Authentication Manager allows for authentication methods per port for a tiered authentication based on configured time-outs
- With BYOD, tiered Dot1x -> MAB
 Captive Portal authentication is
 powerful and simple to implement
 with strict policies

Industry standard management

- Industry standard command line interface (CLI), functional NETGEAR web interface (GUI), SNMP, sFlow and RSPAN
- Single-pane-of-glass NMS300
 management platform with centralized
 firmware updates and massconfiguration support

Industry leading warranty

- NETGEAR M4300 series is covered under NETGEAR ProSAFE Limited Lifetime Hardware Warranty**
- 90 days of Technical Support via phone and email, Lifetime Technical Support through online chat and Lifetime Next Business Day hardware replacement









Hardware at a Glance

				FRONT		RE	AR	MANAGEMENT	
10G models Model name	Form- Factor	Switching Fabric	10GBASE-T RJ45 ports	10GBASE-X SFP+ ports	40GBASE-X QSFP+ports	PSU	Fans	Out-of-band Console	Model number
M4300-8X8F	Half-width 1-unit 1U 2-unit 1U rack mount	320 Gps	8 ports (independent) 100M; 1G; 10G	8 ports (independent) 1G; 10G	-	Modular 1 bay 1 PSU included: APS250W	Fixed Front-to-back 36.9dB	Ethernet: Out-of-band 1G port (Front) Console: RJ45 RS232 (Front) Console: Mini-USB (Front) Storage: USB (Front)	XSM4316S
M4300-16X	Half-width 1-unit 1U 2-unit 1U rack mount	320 Gps	16 ports PoE+100M; 1G; 2.5G; 5G; 10G	-	-	Modular 1 bay For either APS299W or APS600W	Fixed Front-to-back 35dB	Ethernet: Out-of-band 1G port (Back) Console: RJ45 RS232 (Back) Console: Mini-USB (Front) Storage: USB (Front)	
			199W PoE Budget	1	1	1 PSU included: APS299W	1	1	XSM4316PA
			500 W PoE Budget			1 PSU included: APS600W			XSM4316PB
M4300-12X12F	Half-width 1-unit 1U 2-unit 1U rack mount	480 Gps	12 ports (independent) 100M; 1G; 10G	12 ports (independent) 1G; 10G	-	Modular 1 bay 1 PSU included: APS250W	Fixed Front-to-back 36.9dB	Ethernet: Out-of-band 1G port (Back) Console: RJ45 RS232 (Back) Console: Mini-USB (Front) Storage: USB (Front)	XSM4324S
M4300-24X	Half-width 1-unit 1U 2-unit 1U rack mount	480 Gps	24 ports 100M; 1G; 10G	4 ports (shared, back) 1G; 10G	-	Modular 1 bay 1 PSU included: APS250W	Fixed Front-to-back 37dB	Ethernet: Out-of-band 1G port (Back) Console: RJ45 RS232 (Back) Console: Mini-USB (Front) Storage: USB (Front)	XSM4324CS
M4300-24XF	Half-width 1-unit 1U 2-unit 1U rack mount	480 Gps	2 ports (shared, back) 100M; 1G; 10G	24 ports 1G; 10G	-	Modular 1 bay 1 PSU included: APS250W	Fixed Front-to-back 39.07dB	Ethernet: Out-of-band 1G port (Back) Console: RJ45 RS232 (Back) Console: Mini-USB (Front) Storage: USB (Front)	XSM4324FS
M4300-24X24F	Full width 1-unit 1U rack mount	960 Gps	24 ports (independent) 100M; 1G; 10G	24 ports (independent) 1G; 10G	-	Modular 2 bays 1 PSU included: APS250W	Fixed Front-to-back 35.8dB	Ethernet: Out-of-band 1G port (Front) Console: RJ45 RS232 (Front) Console: Mini-USB (Front) Storage: USB (Front)	XSM4348S
M4300-48X	Full width 1-unit 1U rack mount	960 Gps	48 ports 100M; 1G; 10G	4 ports (shared) 1G; 10G	-	Modular 2 bays 1 PSU included: APS250W	Fixed Front-to-back 40.3dB	Ethernet: Out-of-band 1G port (Back) Console: RJ45 RS232 (Back) Console: Mini-USB (Front) Storage: USB (Front)	XSM4348CS
M4300-48XF	Full width 1-unit 1U rack mount	960 Gps	2 ports (shared) 100M; 1G; 10G	48 ports 1G; 10G	-	Modular 2 bays 1 PSU included: APS250W	Fixed Front-to-back 42.04dB	Ethernet: Out-of-band 1G port (Back) Console: RJ45 RS232 (Back) Console: Mini-USB (Front) Storage: USB (Front)	XSM4348FS
M4300-96X	Modular 1-unit 2U rack mount	1.920 Tbps	up to 96 ports 100M; 1G; 2.5G; 5G; 10G	up to 96 ports 1G; 10G	Up to 24 ports 40G	Modular 2 bays for APS600W or APS1200W	Fixed Front-to-back 35.8dB (no PoE)	Ethernet: Out-of-band 1G port (Back) Console: RJ45 RS232 (Back) Console: Mini-USB (Back) Storage: USB (Back)	
							66.8dB (max PoE)		
12 slo	ots for port expa	nsion cards:	APM408C (8 ports) APM408P (8 ports PoE+)*	APM408F (8 ports)	APM402XL (2 ports)	Empty switch ver	sion, no PSU (PSU I	must be purchased separately)	XSM4396K0
			APM408P cards f	s are delivering PoE or 48 PoE+ ports p s preferred for PoE	er switch.	Starter Kit with	n the switch, 48 x S	FP+ (6 x APM408F) and 1 PSU APS600W	XSM4396K1
			110V/220V AC	34W (min) 232W Budget with 1 x A or 1+1 redundan	APS600W PSU,	110V/220V AC 110V AC		x) PoE Budget with 2 x APS1200W PSUs in 282W (max) PoE Budget with APS600W+AI	
			110V/220V AC 110V AC	634W (min) 832V Budget with 2 x A	V (max) PoE APS600W	220V AC	in shared mode	l32W (max) PoE Budget with APS600W+AI	
			220V AC	PSUs in shared m 484W (min) 682V Budget with 1 x A PSU, or 1+1 redu	V (max) PoE APS1200W		s.a mode		
M4300-96X online c				634W (min) 832V Budget with 1 x A PSU, or 1+1 redu	V (max) PoE APS1200W				

^{*} PoE Budget depends on number of PSU and APM port cards per switch. Min values above are guaranteed when 6xAPM408P (48x10G PoE+) plus any combination of 6 other port cards. Max values are guaranteed when only 6xAPM408P (48x10G PoE+) per switch, or less. APS600W provides 600W@110V/220VAC; APS1200W delivers 1,050W@110VAC or 1,200W@220VAC per PSU. The system consumes 110W, plus 5W per empty slot. APM408C/APM408P consume 38W per port card. APM408F/APM402XL consume 23W per port card.



Hardware at a Glance

				FRONT		REA	AR	MANAGEMENT	
1G models Model name	Form- Factor	Switching Fabric	10/100/ 1000 BASE-T RJ45 ports	100/1000/ 10G BASE-T RJ45 ports	1000/10G BASE-X SFP+ ports	PSU	Fans	Out-of-band Console	Model number
M4300-28G	Full width 1-unit 1U rack mount	128 Gps	24 ports (No 10M/half on ports 17-24)	2 ports (independent) 100M; 1G; 10G	2 ports (independent) 1G; 10G	Modular 2 bays 1 PSU included: APS150W	Fixed Front-to-back 30.3dB	Ethernet: Out-of-band 1G port (Front) Console: RJ45 RS232 (Back) Console: Mini-USB (Front) Storage: USB (Front)	GSM4328S
M4300-52G	Full width 1-unit 1U rack mount	176 Gps	48 ports (No 10M/ half 17-24 and 41-48)	2 ports (independent) 100M; 1G; 10G	2 ports (independent) 1G; 10G	Modular 2 bays 1 PSU included: APS150W	Fixed Front-to-back 31.5dB	Ethernet: Out-of-band 1G port (Front) Console: RJ45 RS232 (Back) Console: Mini-USB (Front) Storage: USB (Front)	GSM4352S
M4300-28G-PoE+	Full width 1-unit 1U rack mount	128 Gps	24 ports PoE+ (No 10M/ half on ports 17-24)	2 ports (independent) 100M; 1G; 10G	2 ports (independent) 1G; 10G	Modular 2 bays	Fixed Front-to-back 39.8dB	Ethernet: Out-of-band 1G port (Front) Console: RJ45 RS232 (Back) Console: Mini-USB (Front) Storage: USB (Front)	GSM4328PA
				480W PoE Budget wit 480W PoE Budget wit 720W PoE Budget wit		1 PSU included: APS550W			
			110V AC input	720W PoE Budget wit	h 2 PSUs in RPS mode h 2 PSUs in EPS mode	1 PSU included: APS1000W			GSM4328PE
			AC input	720W PoE Budget wit 720W PoE Budget wit	h 2 PSUs in RPS mode				
M4300-52G-PoE+	Full width 1-unit 1U rack mount	176 Gps	48 ports PoE+ (No 10M/ half 17-24 and 41-48)	2 ports (independent) 100M; 1G; 10G	2 ports (independent) 1G; 10G	Modular 2 bays RPS connector	Fixed Front-to-back 39.8dB	Ethernet: Out-of-band 1G port (Front) Console: RJ45 RS232 (Back) Console: Mini-USB (Front) Storage: USB (Front)	
			110V/220V AC input	480W PoE Budget wit 480W PoE Budget witl 720W PoE Budget wit		1 PSU included: APS550W	External RPS4 2 inter	l 1000 for power redundancy (RPS) when rnal PSUs are used in EPS mode	GSM4352PA
			110V AC input	591W PoE Budget wit 591W PoE Budget witl 1,010W PoE Budget w		1 PSU included: APS1000W		1000 for power redundancy (RPS) when rnal PSUs are used in EPS mode	GSM4352PE
			220V AC input	860W PoE Budget wit 860W PoE Budget wit 1,440W PoE Budget wi	n 2 PSUs in RPS mode				

PoE models: APS550W and APS1000W cannot be mixed and matched. A switch can only have two APS550W, or two APS1000W. PA versions can be upgraded to PB, but their APS550W must be replaced by APS1000W (and reversely).



Software at a Glance

					LAYER	3 PACKAGE						
Model name	Management	Usability Enhancements	IPv4/IPv6 ACL and QoS, DiffServ	IPv4/IPv6 Multicast filtering	IPv4 / IPv6 Policing and Conver- gence	Spanning Tree Green Ethernet	VLANs	Trunking Port Channel	IPv4/IPv6 Authentica- tion Security	IPv4/IPv6 Static Routing	IPv4/IPv6 Dynamic Routing	Model number
M4300 series	Out-of-band; Web GUI; HTTPs; CLI; Telnet; SSH SNMP, MIBs RSPAN Radius Users, TACACS+	Stacking NSF witth Hitless Failover Link Dependency (Enable or Disable one or more ports based on the link state of one or more dif- ferent ports) Syslog and Packet Captures can be sent to USB storage	Ingress/ egress 1 Kbps shaping Time-based Single Rate Policing	NETGEAR IGMP Plus™ for automatic IGMP IGMPv3 MLDv2 Snooping, Proxy ASM & SSM IGMPv1,v2 Querier (compatible v3) Control Packet Flooding	Auto-VoIP Auto-iSCSI Policy-based routing (PBR) LLDP-MED IEEE 1588 PTPv2** 1-Step End- to-End Transparent Clock	STP, MTP, RSTP PV(R)STP ¹ BPDU/STRG Root Guard EEE (802.3az)	Static, Dynamic, Voice, MAC GVRP/ GMRP Double VLAN mode Private VLANs	Distributed LAG across the stack Static or Dynamic LACP (LACP automatically reverts to and from Static LAG) Seven (7) L2/L3/L4 hashing algorithms	Successive Tiering (DOT1X; MAB; Captive Portal) DHCP Snooping Dynamic ARP Inspection IP Source Guard	Port, Subnet, VLAN routing, DHCP Relay; Multicast static routes; Stateful DHCPv6 Server	IPv4: RIP, VRRP IPv4/IPv6: OSPF, Proxy ARP, PIM-5M, PIM-DM, 6-to-4 tunnels	All models

¹ CLI only ** All M4300 models except 48-port 10G platforms (M4300-24X24F, M4300-48XF). Standalone mode, or Stack Master only. On M4300-52G and M4300-52G-PoE+ models, PTP is supported between port 1 and port 24, and between port 25 and port 48.

Performance at a Glance

						TABLE SIZE	<u></u> *						
Model name	MAC ARP/ NDP	Routing / Switching Capacity	Through- put	Application Route Scaling	Packet Buffer	Latency	IP Multicast Forwarding Entries	CPU	Multicast IGMP Group member- ship	VLANs	DHCP	sFlow	Model number
M4300-96X	256K MAC* 8K ARP/ NDP*	1.920 Tbps Line-rate	2,857 Mpps	Static: 64v4/ 64v6 RIP: 512 OSPF: 12,000	96Mb	64-byte frames <2.56µs 10G RJ45 <0.89µs 10G SFP	2,048 IPv4 1,024 IPv6	CPU 1.4 Ghz 2GB RAM 256MB Flash					XSM4396K0 XSM4396K1
M4300- 24X24F M4300-48X M4300-48XF	128K MAC* 8K ARP/ NDP*	960 Gbps Line-rate	714 Mpps	Static: 64v4/ 64v6 RIP: 512 OSPF: 12,000	56Mb	M4300-24X24F <2.39µs 10G RJ45 <0.88µs 10G SFP+ M4300-48X <2.41µs 10G SFP+ M4300-48XF <1.51µs 10G SFP+ M4300-48XF <1.245µs 10G RJ45 <0.9µs 10G SFP+	1,024 IPv4 512 IPv6	CPU 800 Mhz 1GB RAM 256MB Flash	2K IPv4 2K IPv6	4K VLANs	DHCP Server: 2K leases IPv4: 256 pools IPv6: 16 pools	416 samplers 416 pollers 8 receiv- ers	XSM4348S XSM4348CS XSM4348FS
M4300 other models	16K MAC 888 ARP/ NDP	Up to 480 Gbps All models Line-rate	Up to 357 Mpps	Static: 64v4/ 64v6 RIP: 512 OSPF: 512	M4300- 12X12F, 24X and 24XF: 32Mb Others: 16Mb	M4300-8X8F: <2.43μs 10G RJ45 <0.89μs 10G SFP+ All others: <2.76μs 10G RJ45 <1.83μs 10G SFP+	96 IPv4 32 IPv6	CPU 800 Mhz 1GB RAM 256MB Flash					All other models

^{*} For mixed stacking between more capable devices and less capable devices, SDM mixed stacking template is used based on "least common denominator" set of capacities and capabilities. Other SDM "native" templates can be used on superior platforms, for a larger table size. A stack requires an uniform table size across all stack members.



Product Brief

The M4300 Stackable L3 Managed Switch Series comes with 40G, 10G and 1G models in a variety of form factors including PoE+ full provisioning. M4300 Switch Series delivers IPv4/IPv6 rich services for mid-enterprise edge and SMB core with mixed stacking between 40-, 10- and 1-Gigabit models. Layer 3 feature set includes static and policy-based routing, RIP, VRRP, OSPF, and PIM dynamic routing. M4300 is ideal for server aggregation, wireless access, unified communications and Video-over-IP.

NETGEAR M4300 series key features:

- Cost effective 1G access layer in campus LAN networks, and high performance 10G/40G distribution layer for midsize organizations networks
- Zero Touch AV-over-IP with pre-configured L2 Multicast (SDVoE-ready)
- Advanced Layer 2, Layer 3 and Layer 4 feature set no license required - including Policy Based Routing, RIP, VRRP, OSPF and PIM
- Innovative mixed "Spine and Leaf", 1G, 10G and 40G stacking with nonstop forwarding (NSF) and hitless failover redundancy
- Low acoustics, half-width 16-port and 24-port 10G models can be paired in a single rack space for redundant Top of Rack
- Modular 12-slot 2RU model scaling up to 96-port 10G by multiple of 8 ports or 24-port 40G by multiple of 2 ports
- Up to 768 (10 Gigabit) ports, 192 (40 Gigabit) ports or 384 (1 Gigabit) ports, or a combination in a single logical switch
- PoE+ (30 watts per port) with hot swap, redundant power supplies and full provisioning

NETGEAR M4300 series software features:

- Advanced classifier-based, time-based hardware implementation for L2 (MAC), L3 (IP) and L4 (UDP/TCP transport ports) security and prioritization
- Selectable Port-Channel/LAG (802.3ad 802.1AX) L2/L3/L4 hashing for fault tolerance and load sharing with any type of Ethernet channeling
- Voice VLAN with SIP, H323 and SCCP protocols detection and LLDP-MED IP phones automatic QoS and VLAN configuration
- Efficient authentication tiering with successive DOT1X, MAB and Captive Portal methods for streamlined BYOD
- Comprehensive IPv4/IPv6 static and dynamic routing including Proxy ARP, OSPF, Policy-based routing and automatic 6-to-4 tunneling
- Scalable Pro AV deployments with NETGEAR IGMP Plus™ automatic L2 multicast (only subscribed videos flow from one switch to the other across the L2 topology)
- High performance IPv4/IPv6 multicast routing with PIM timer accuracy and unhandled PIM (S,G,rpt) state machine events transitioning
- Advanced IPv4/IPv6 security implementation including malicious code detection, DHCP Snooping, IP Source Guard protection and DoS attacks mitigation
- Innovative multi-vendor Auto-iSCSI capabilities for easier virtualization optimization

NETGEAR M4300 series resiliency and availability features:

- Dual redundant, modular power supplies equipping full width models contribute to business continuity management
- Vertical or horizontal flexible stacking with management unit hitless failover and nonstop forwarding (NSF) across operational stack members
- Spine and leaf architecture with every leaf switch (1G access switches) connecting to every spine switch (distributed 10G "core" switches)
- Stacking and distributed link aggregation allow for multi-resiliency with zero downtime and load balancing capabilities
- Link Dependency new feature enables or disables ports based on the link state of different ports
- Per VLAN Spanning Tree and Per VLAN Rapid Spanning Tree (PVSTP/ PVRSTP) offer interoperability with PVST+ infrastructures

NETGEAR M4300 series management features:

- DHCP/BootP innovative auto-installation including firmware and configuration file upload automation
- Industry standard SNMP, RMON, MIB, LLDP, AAA, sFlow, RSPAN and PTPv2 1-step transparent clock implementation (select M4300 models)
- Service port for out-of-band Ethernet management (OOB)
- Standard RS232 straight-through serial RJ45 and Mini-USB ports for local management console
- Standard USB port for local storage, logs, configuration or image files
- Dual firmware image for updates with minimum service interruption
- Industry standard command line interface (CLI) for IT admins used to other vendors commands
- Fully functional Web console (GUI) for IT admins who prefer an easy to use graphical interface
- Single-pane-of-glass NMS300 management platform with massconfiguration support

NETGEAR M4300 series warranty and support:

- NETGEAR ProSAFE Limited Lifetime Hardware Warranty**
- Included Lifetime Technical Support
- Included Lifetime Next Business Day Hardware Replacement



Modern access layer features highlights

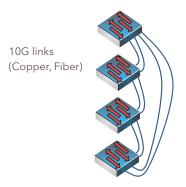
High Density Layer 2/Layer 3/Layer 4 Stackable Switch Solution

M4300 switch series supports Nonstop Forwarding (NSF) virtual chassis stacking with up to 8 switches in a single logical switch, with hitless management failover

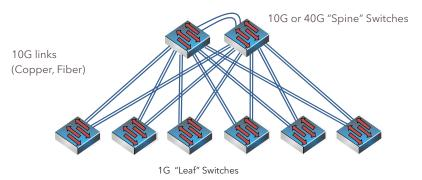
- Any 40G or 10G port (copper, fiber) and any media type (RJ45, SFP+, DAC) can be used for stacking on any M4300 models
- Hot-swappable stacking of up to 8 units, vertical or horizontal
- 40G and 10G models can stack with 1G models in legacy dual ring topologies, or innovative spine and leaf topologies
- L2, L3 and L4 switching features (access control list, classification, filtering, IPv4/IPv6 routing, IPv6 transition services) are performed in hardware at interface line rate for voice, video, and data convergence

M4300 series Layer 3 software package provides advanced IPv4/IPv6 fault tolerant routing capabilities for interfaces, VLANs, subnets and multicast

Example of single or dual ring topology:



Example of spine and leaf topology:



1G models: up to (4) 10G ports per switch can be used for stacking (depending on inter-switch links oversubscription requirements)

10G/40G models: up to (16) 40G or 10G ports per switch can be used for stacking (again, depending on oversubscription requirements between switches)

Best value switching performance:

96p 10G models: 256K MAC address table, 4K concurrent VLANs and 12K Layer 3 route table size for the most demanding enterprise or campus networks

48p 10G models: 128K MAC address table and same other constants as 96p 10G models

All other models: 16K MAC address table, 4K concurrent VLANs and 512 Layer 3 route table size for typical midsize environnements

Mixed stacking between more capable and less capable devices uses SDM template based on "least common denominator" set of capacities and capabilities

Each switch provides line-rate local switching and routing capacity

80 PLUS certified power supplies for energy high efficiency

Full width models come with two PSU bays: a second PSU (sold separately) will add 1+1 power redundancy

Increased packet buffering with up to 96Mb (96p 10G models), 72 Mb (48p 10G models), 32 Mb (24p 10G models) and 16 Mb (all other models)

Low latency at all network speeds, including 40 Gigabit and 10 Gigabit copper / fiber interfaces

Jumbo frames support of up to 9Kb accelerating storage performance for backup and cloud applications

iSCSI Flow Acceleration and Automatic Protection/ QoS for virtualization and server room networks containing iSCSI initiators and iSCSI targets

- Detecting the establishment and termination of iSCSI sessions and connections by snooping packets used in the iSCSI protocol
- Maintaining a database of currently active iSCSI sessions and connections to store data, including classifier rules for desired QoS treatment
- Installing and removing classifier rule sets as needed for the iSCSI session traffic
- Monitoring activity in the iSCSI sessions to allow for aging out session entries if the session termination packets are not received
- Avoiding session interruptions during times of congestion that would otherwise cause iSCSI packets to be dropped

Tier 1 availability

Virtual Chassis Stacking technology upsurges overall network availability, providing both better resiliency in network architectures, and better performance with advanced load balancing capabilities between network uplinks

- Up to (8) M4300 switches can be aggregated using a virtual back plane and a single console or web management interface
- There is no 10G or 40G port pre-configured as Stacking port: all 10G or 40G ports are configured in Ethernet mode by default
 - Port configuration can be changed to Stack mode in Web GUI (System/ Stacking/Advanced/Stack-port Configuration)
 - Or using CLI command << #stack-port unit/slot/port stack >> in Stack Global Configuration section
- Other devices in the network see the stack as a single bridge or a single router
- Within the stack, a switch is elected (or chosen based on priority settings) as the "management unit" responsible for the stack members' routing tables
- Another switch is designated (or chosen based on priority settings) as an alternate, backup management unit
- In typical spine and leaf architectures, 10G / 40G "spine" switches are meant to handle management unit and backup management unit roles
- The Non-Stop Forwarding (NSF) feature enables the stack to secure forwarding end-user traffic when the management unit fails
- Non-Stop Forwarding is supported for the following events:
 - Power failure of the management unit
 - Other hardware failure causing the management unit to hang or to reset
 - Software failure causing the management unit to hang or to reset
 - Failover initiated by the administrator
 - Loss of cascade connectivity between the management unit and the backup unit
- As the backup management unit takes over, end-user data streams may lose a few packets, but do not lose their IP sessions, such as VoIP calls
- Instant failover from management unit to redundant management unit is hitless for world-class resiliency and availability
- Back to normal production conditions, hitless failback requires a command in CLI or in GUI, for more control

Adding a second PSU to full width models enables redundant 1+1 power protection and contributes to business continuity management

Distributed Link Aggregation, also called Port Channeling or Port Trunking, offers powerful network redundancy and load balancing between stacked members

- Servers and other network devices benefit from greater bandwidth capacity with active-active teaming (LACP-link aggregation control protocol)
- From a system perspective, a LAG (Link Aggregation Group) is treated as a physical port by M4300 stack for even more simplicity

Rapid Spanning Tree (RSTP) and Multiple Spanning Tree (MSTP) allow for rapid transitionning of the ports to the Forwarding state and the suppression of Topology Change Notification

NETGEAR PVSTP implementation (CLI only) follows the same rules than other vendor's Per VLAN STP for strict interoperability

- Including industry-standard PVST+ interoperability
- PVSTP is similar to the MSTP protocol as defined by IEEE 802.1s, the main difference being PVSTP runs one
 instance per VLAN
- $\bullet~$ In other words, each configured VLAN runs an independent instance of PVSTP
- FastUplink feature immediately moves an alternate port with lowest cost to forwarding state when the root port goes down to reduce recovery time
- FastBackbone feature selects new indirect port when an indirect port fails

NETGEAR PVRSTP implementation (CLI only) follows the same rules than other vendor's Per VLAN RSTP for strict interoperability

- Including industry-standard RPVST+ interoperability
- PVRSTP is similar to the RSTP protocol as defined by IEEE 802.1w, the main difference being PVRSTP runs one instance per VLAN
- In other words, each configured VLAN runs an independent instance of PVRSTP
- Each PVRSTP instance elects a root bridge independent of the other
- Hence there are as many Root Bridges in the region as there are VLANs configured
- Per VLAN RSTP has in built support for FastUplink and FastBackbone





IP address conflict detection performed by embedded DHCP servers prevents accidental IP address duplicates from perturbing the overall network stability

IP Event Dampening reduces the effect of interface flaps on routing protocols: the routing protocols temporarily disable their processing (on the unstable interface) until the interface becomes stable, thereby greatly increasing the overall stability of the network

Ease of deployment

Automatic configuration with DHCP and BootP Auto Install eases large deployments with a scalable configuration files management capability, mapping IP addresses and host names and providing individual configuration files to multiple switches as soon as they are initialized on the network

Both the Switch Serial Number and Switch primary MAC address are reported by a simple "show" command in the CLI - facilitating discovery and remote configuration operations

M4300 DHCP L2 Relay agents eliminate the need to have a DHCP server on each physical network or subnet

- DHCP Relay agents process DHCP messages and generate new DHCP messages
- Supports DHCP Relay Option 82 circuit-id and remote-id for VLANs
- DHCP Relay agents are typically IP routing-aware devices and can be referred to as Layer 3 relay agents

Automatic Voice over IP prioritization with Auto-VoIP simplifies most complex multi-vendor IP telephones deployments either based on protocols (SIP, H323 and SCCP) or on OUI bytes (default database and user-based OUIs) in the phone source MAC address; providing the best class of service to VoIP streams (both data and signaling) over other ordinary traffic by classifying traffic, and enabling correct egress queue configuration

An associated Voice VLAN can be easily configured with Auto-VoIP for further traffic isolation

When deployed IP phones are LLDP-MED compliant, the Voice VLAN will use LLDP-MED to pass on the VLAN ID, 802.1P priority and DSCP values to the IP phones, accelerating convergent deployments

Versatile connectivity

24- and 48-port 1G models with 10G uplinks, including 2-port 10GBASE-T and 2-port 10GBASE-X SFP+

IEEE 802.3at Power over Ethernet Plus (PoE+) provides up to 30W power per port using 2 pairs while offering backward compatilibity with 802.3af

IEEE 802.3at Layer 2 LLDP method and 802.3at PoE+ 2-event classification method fully supported for compatibility with most PoE+ PD devices

16-, 24-, 48- and 96-port 10G models with a variety of 10GBASE-T and 10GBASE-X SFP+ interfaces

M4300-96X offers 12 slots for 8x10G or 2x40G port expansion cards and hundreds of combinations

Large 10 Gigabit choice with SFP+ ports for fiber or short, low-latency copper DAC cables; 10GBASE-T ports for legacy Cat6 RJ45 short connexions (up to 55m) and Cat6A / Cat7 connections up to 100m

Automatic MDIX and Auto-negotiation on all ports select the right transmission modes (half or full duplex) as well as data transmission for crossover or straight-through cables dynamically for the admin

1G models (M4300-28G and M4300-52G, PoE+ versions included): the 10 Mbps / Half Duplex mode isn't supported on ports 17-24 and 41-48

Link Dependency feature enables or disables one or more ports based on the link state of one or more different ports

IPv6 full support with IPv6 host, dual stack (IPv4 and IPv6), multicasting (MLD for IPv6 filtering and PIM-SM / PIM-DM for IPv6 routing), ACLs and QoS, static routing and dynamic routing (OSPFv3) as well as Configured 6to4 and Automatic 6to4 tunneling for IPv6 traffic encapsulation into IPv4 packets

Ease of management and granular control

Dual firmware image and dual configuration file for transparent firmware updates / configuration changes with minimum service interruption

Flexible Port-Channel/LAG (802.3ad - 802.1AX) implementation for maximum compatibility, fault tolerance and load sharing with any type of Ethernet channeling from other vendors switch, server or storage devices conforming to IEEE 802.3ad - including static (selectable hashing algorithms) - or to IEEE 802.1AX with dynamic LAGs or port-channel (highly tunable LACP Link Aggregation Control Protocol)

LACP mode automatically reverts to and from Static LAG, useful when the host isn't LACP anymore, for instance during a factory reset or re-configuration

Unidirectional Link Detection Protocol (UDLD) and Aggressive UDLD detect and avoid unidirectional links automatically, in order to prevent forwarding anomalies in a Layer 2 communication channel in which a bi-directional link stops passing traffic in one direction

Port names feature allows for descriptive names on all interfaces and better clarity in real word admin daily tasks



SDM (System Data Management, or switch database) templates allow for granular system resources distribution depending on IPv4 or IPv6 applications

- ARP Entries (the maximum number of entries in the IPv4 Address Resolution Protocol ARP cache for routing interfaces)
- IPv4 Unicast Routes (the maximum number of IPv4 unicast forwarding table entries)
- IPv6 NDP Entries (the maximum number of IPv6 Neighbor Discovery Protocol NDP cache entries)
- IPv6 Unicast Routes (the maximum number of IPv6 unicast forwarding table entries)
- ECMP Next Hops (the maximum number of next hops that can be installed in the IPv4 and IPv6 unicast forwarding tables)
- IPv4 Multicast Routes (the maximum number of IPv4 multicast forwarding table entries)
- IPv6 Multicast Routes (the maximum number of IPv6 multicast forwarding table entries)

Loopback interfaces management for routing protocols administration

Private VLANs and local Proxy ARP help reduce broadcast with added security

Management VLAN ID is user selectable for best convenience

Industry-standard VLAN management in the command line interface (CLI) for all common operations such as VLAN creation; VLAN names; VLAN "make static" for dynamically created VLAN by GVRP registration; VLAN trunking; VLAN participation as well as VLAN ID (PVID) and VLAN tagging for one interface, a group of interfaces or all interfaces at once

Simplified VLAN configuration with industry-standard Access Ports for 802.1Q unaware endpoints and Trunk Ports for switch-to-switch links with Native VLAN

System defaults automatically set per-port broadcast, multicast, and unicast storm control for typical, robust protection against DoS attacks and faulty clients which can, with BYOD, often create network and performance issues

IP Telephony administration is simplified with consistent Voice VLAN capabilities per the industry standards and automatic functions associated

Comprehensive set of "system utilities" and "Clear" commands help troubleshoot connectivity issues and restore various configurations to their factory defaults for maximum admin efficiency: traceroute (to discover the routes that packets actually take when traveling on a hop-by-hop basis and with a synchronous response when initiated from the CLI), clear dynamically learned MAC addresses, counters, IGMP snooping table entries from the Multicast forwarding database etc...

Syslog and Packet Captures can be sent to USB storage for rapid network troubleshooting

 $Replaceable\ factory-default\ configuration\ file\ for\ predictable\ network\ reset\ in\ distributed\ branch\ offices\ without\ IT\ personnel$

All major centralized software distribution platforms are supported for central software upgrades and configuration files management (HTTP, TFTP), including in highly secured versions (HTTPS, SFTP, SCP)

Simple Network Time Protocol (SNTP) can be used to synchronize network resources and for adaptation of NTP, and can provide synchronized network timestamp either in broadcast or unicast mode (SNTP client implemented over UDP - port 123)

 ${\sf Embedded\ RMON\ (4\ groups)\ and\ sFlow\ agents\ permit\ external\ network\ traffic\ analysis}$

Engineered for convergence and AV-over-IP

Audio (Voice over IP) and Video (multicasting) comprehensive switching, filtering, routing and prioritization

Auto-VoIP, Voice VLAN and LLDP-MED support for IP phones QoS and VLAN configuration

IEEE 1588 (section 10 and 11.5) PTPv2 Transparent Clock (TC) End-to-End implementation considering the residence time of PTPv2 packets from ingress to egress

- The 48-port 10G models (M4300-24X24F, M4300-48X, M4300-48XF) don't support PTPv2 E2E TC
- 1-step Transparent Clock mode, using the residence time of the PPTPv2 packet at the egress port level in Standalone mode, or Stack Master only
- On M4300-52G and M4300-52G-PoE+ models, PTPv2 is supported between port 1 and port 24, and between port 25 and port 48
- The "Sync & Delay_Req" field of passing/egressing out PTPv2 packets is updated with the residence time in the switch, the other fields in PTPv2 packets ("Announce", "Delay_Resp", "Pdelay_Req" and "Pdelay_Resp") are not updated

NETGEAR IGMP Plus™ enhanced implementation for automatic multicast across a M4300 / M4500 L2 network (Spine and Leaf topologies), removing the need for L3 PIM routing

- IGMP Plus is pre-configured on default VLAN 1 out of the box in all M4300 and M4500 models (M4300: starting 12.0.8.x release)
- IGMP Plus can be configured on another VLAN for automatic IGMP across switches on that VLAN (uplinks can make part of that VLAN in trunk mode)
- IGMP Plus allow AV-over-IP devices (TX/Encoders and RX/Decoders) to be connected across multiple M4300 and M4500 switches in a star topology
- New show igmpsnooping group command in CLI and GUI displays the Source and Group IP addresses
 along with their corresponding MAC addresses that are learnt through IGMP Snooping in a given VLAN on a
 given interface



IGMP Snooping and Proxy for IPv4, MLD Snooping and Proxy for IPv6, and Querier mode facilitate fast receivers joins and leaves for multicast streams and ensure multicast traffic only reaches interested receivers everywhere in a Layer 2 or a Layer 3 network, including source-specific (SSM) and any-source (ASM) multicast

Multicast VLAN Registration (MVR) uses a dedicated Multicast VLAN to forward multicast streams and avoid duplication for clients in different VLANs

Distance Vector Multicast Routing Protocol (DVMRP) is a dense mode multicast protocol also called Broadcast and Prune Multicasting protocol

- DVMRP uses a distributed routing algorithm to build per-source-group multicast trees
- DVMRP assumes that all hosts are part of a multicast group until it is informed of multicast group changes
- It dynamically generates per-source-group multicast trees using Reverse Path Multicasting
- Trees are calculated and updated dynamically to track membership of individual groups

Multicast routing (PIM-SM and PIM-DM, both IPv4 and IPv6) ensure multicast streams can reach receivers in different L3 subnets

- Multicast static routes allowed in Reverse Path Forwarding (RPF) selection
- Multicast dynamic routing (PIM associated with OSPF) including PIM multi-hop RP support for routing around damage advanced capabilities
- Full support of PIM (S,G,Rpt) state machine events as described in RFC 4601
- Improved Multicast PIM timer accuracy with hardware abstraction layer (HAPI) polling hit status for multicast entries in real time (without caching)

PoE power management and schedule enablement

Power redundancy for higher availability when mission critical convergent installation, including hot-swap main PSU replacement without interruption

Layer 3 routing package

Static Routes/ECMP Static Routes for IPv4 and IPv6

- Static and default routes are configurable with next IP address hops to any given destination
- Permitting additional routes creates several options for the network administrator
- The admin can configure multiple next hops to a given destination, intending for the router to load share across the next hops
- The admin distinguishes static routes by specifying a route preference value: a lower preference value is a more preferred static route
- A less preferred static route is used if the more preferred static route is unusable (down link, or next hop cannot be resolved to a MAC address)
- Preference option allows admin to control the preference of individual static routes relative to routes learned
 from other sources (such as OSPF) since a static route will be preferred over a dynamic route when routes
 from different sources have the same preference

Advanced Static Routing functions for administrative traffic control

- Static Reject Routes are configurable to control the traffic destined to a particular network so that it is not forwarded through the router
- $\bullet\,$ Such traffic is discarded and the ICMP destination unreachable message is sent back to the source
- Static reject routes can be typically used to prevent routing loops
- Default routes are configurable as a preference option

In order to facilitate VLAN creation and VLAN routing using Web GUI, a VLAN Routing Wizard offers following automated capabilities:

- Create a VLAN and generate a unique name for VLAN
- Add selected ports to the newly created VLAN and remove selected ports from the default VLAN
- Create a LAG, add selected ports to a LAG, then add this LAG to the newly created VLAN
- Enable tagging on selected ports if the port is in another VLAN
- Disable tagging if a selected port does not exist in another VLAN
- Exclude ports that are not selected from the VLAN
- Enable routing on the VLAN using the IP address and subnet mask entered as logical routing interface

DHCP Relay Agents relay DHCP requests from any routed interface, including VLANs, when DHCP server doesn't reside on the same IP network or subnet

- The agent relays requests from a subnet without a DHCP server to a server or next-hop agent on another subnet
- Unlike a router which switches IP packets transparently, a DHCP relay agent processes DHCP messages and generates new DHCP messages
- Supports DHCP Relay Option 82 circuit-id and remote-id for VLANs
- Multiple Helper IPs feature allows to configure a DHCP relay agent with multiple DHCP server addresses per
 routing interface and to use different server addresses for client packets arriving on different interfaces on the
 relay agent server addresses for client packets arriving on different interfaces on the relay agent



Virtual Router Redundancy Protocol (VRRP) provides
backup for any statically allocated next-hop router
address going down, based on RFC 3768 (IPv4)

- VRRP is based on the concept of having more than one router recognize the same router IP address
- VRRP increases the availability of the default path without requiring configuration of dynamic routing, or router discovery protocols on end stations
- Multiple virtual routers can be defined on any single router interface
- One of the routers is elected the master router and handles all traffic sent to the specified virtual router IP address
- When the master router fails, one of the backup routers is elected in its place and starts handling traffic sent to the address

As an enhancement to RFC 3768, VRRP Interface can be configured as pingable to help troubleshoot network connectivity issues

- In that case, VRRP master responds to both fragmented and unfragmented ICMP echo requests packets destined to VRRP address(es)
- VRRP master responds with VRRP address as the source IPv4 address and VRMAC as the source MAC address
- A virtual router in backup state discards these ICMP echo requests

VRRP Route/Interface Tracking feature extends the capability of the Virtual Router Redundancy Protocol (VRRP)

Router Discovery Protocol is an extension to ICMP

dress of routers on local IP subnets

and enables hosts to dynamically discover the IP ad-

- Allows tracking of specific route/interface IP states, within the router, that can alter the priority level of a virtual router for a VRRP group
- It ensures the best VRRP router is master for the group
- Based on RFC 1256 for IPv4
- · Routers periodically send router discovery messages to announce their presence to locally-attached hosts
- The router discovery message advertises one or more IP addresses on the router that hosts can use as their default gateway
- Hosts can send a router solicitation message asking any router that receives the message to immediately send a router advertisement
- Router discovery eliminates the need to manually configure a default gateway on each host
- It enables hosts to switch to a different default gateway if one goes down

 $Loop back \ interfaces \ are \ available \ as \ dynamic, \ stable \ IP \ addresses \ for \ other \ devices \ on \ the \ network, \ and \ for \ routing \ protocols$

Tunnel interfaces are available for IPv4 and IPv6

- Each router interface (port, or VLAN interface) can have multiple associated tunnel interfaces
- Support for Configured 6to4 (RFC 4213) and Automatic 6to4 tunneling (RFC 3056) for IPv6 traffic encapsulation into IPv4 packets
- 6to4 tunnels are automatically formed for IPv4 tunnels carrying IPv6 traffic
- M4300 can act as a 6to4 border router that connects a 6to4 site to a 6to4 domain

Support of Routing Information Protocol (RIPv2) as a distance vector protocol specified in RFC 2453 for IPv4

- Each route is characterized by the number of gateways, or hops, a packet must traverse to reach its intended destination
- Route Redistribution feature enables the exchange of routing information among different routing protocols all operating within a router
- Categorized as an interior gateway protocol, RIP operates within the scope of an autonomous system
- Configurable when different routing protocols use different ways of expressing the distance to a destination or different metrics and formats
- For instance, when OSPF redistributes a route from RIP, and needs to know how to set each of the route's path attributes

Open Shortest Path First (OSPF) link-state protocol for IPv4 and IPv6

- For IPv4 networks, OSPF version 2 is supported in accordance with RFC 2328, including compatibility mode for the RFC 1583 older specification
- For IPv6 networks, OSPF version 3 is fully supported
- OSPF can operate within a hierarchy, the largest entity within the hierarchy is the autonomous system (AS)
- An AS is a collection of networks under a common administration sharing a common routing strategy (routing domain)
- · An AS can be divided into a number of areas or groups of contiguous networks and attached hosts
- $\bullet \ \, \text{Two different types of OSPF routing occur as a result of area partitioning: Intra-area and Inter-area}$
- Intra-area routing occurs if a source and destination are in the same area
- Inter-area routing occurs when a source and destination are in different areas
- An OSPF backbone distributes information between areas



Advanced OSPF implementation for large routing domains

- OSPF NSSA feature supports RFC 3101, The OSPF Not-So-Stubby Area (NSSA) Option
- Forwarding of OSPF Opaque LSAs is enabled by default
- Passive interface feature can disable sending OSPF routing updates on an interface
- Static Area Range Costs feature allows to configure a fixed OSPF cost that is always advertised when an area range is active
- OSPF Equal Cost Multipath (ECMP) feature allows to forward traffic through multiple paths, taking advantage
 of more bandwidth
- ECMP routes can be learned dynamically, or configured statically with multiple static routes to same destination but with different next hops
- OSPF Max Metric feature allows to to override the metric in summary type 3 and type 4 LSAs while in stub
 router mode
- Automatic Exiting of Stub Router Mode feature allows to exit stub router mode, reoriginating the router LSA with proper metric values on transit links
- Static Area Range Costs feature allows to configure a fixed OSPF cost that is always advertised when an area range is active

OSPF LSA Pacing feature improves the efficiency of LSA flooding, reducing or eliminating the packet drops caused by bursts in OSPF control packets

- LSA transmit pacing limits the rate of LS Update packets that OSPF can send
- With LSA refresh groups, OSPF efficiently bundles LSAs into LS Update packets when periodically refreshing self-originated LSAs

OSPF Flood Blocking feature allows to disable LSA flooding on an interface with area or AS (domainwide) scope

• In that case, OSPF does not advertise any LSAs with area or AS scope in its database description packets sent to neighbors

OSPF Transit-Only Network Hiding is supported based on RFC 6860 with transit-only network defined as a network connecting only routers

- Transit-only networks are usually configured with routable IP addresses which are advertised in LSAs but are not needed for data traffic
- If router-to-router subnets are advertised, remote attacks can be launched against routers by sending
 packets to these transit-only networks
- Hiding transit-only networks speeds up network convergence and reduces vulnerability to remote attacks
- 'Hiding' implies that the prefixes are not installed in the routing tables on OSPFv2 and OSPFv3 routers

IP Multinetting allows to configure more than one IP address on a network interface (other vendors may call it IP Aliasing or Secondary Addressing)

ICMP Throttling feature adds configuration options for the transmission of various types of ICMP messages

- ICMP Redirects can be used by a malicious sender to perform man-in-the-middle attacks, or divert packets to a malicious monitor, or to cause Denial of Service (DoS) by blackholing the packets
- ICMP Echo Requests and other messages can be used to probe for vulnerable hosts or routers
- Rate limiting ICMP error messages protects the local router and the network from sending a large number of messages that take CPU and bandwidth

The Policy Based Routing feature (PBR) overrides routing decision taken by the router and makes the packet to follow different actions based on a policy

- It provides freedom over packet routing/forwarding instead of leaving the control to standard routing protocols based on L3
- For instance, some organizations would like to dictate paths instead of following the paths shown by routing protocols
- Network Managers/Administrators can set up policies such as:
 - My network will not carry traffic from the Engineering department
 - Traffic originating within my network with the following characteristics will take path A, while other traffic will take path B
 - When load sharing needs to be done for the incoming traffic across multiple paths based on packet entities in the incoming traffic

Enterprise security

Traffic control MAC Filter and Port Security help restrict the traffic allowed into and out of specified ports or interfaces in the system in order to increase overall security and block MAC address flooding issues

DHCP Snooping monitors DHCP traffic between DHCP clients and DHCP servers to filter harmful DHCP message and builds a bindings database of (MAC address, IP address, VLAN ID, port) tuples that are considered authorized in order to prevent DHCP server spoofing attacks

IP source guard and Dynamic ARP Inspection use the DHCP snooping bindings database per port and per VLAN to drop incoming packets that do not match any binding and to enforce source IP/MAC addresses for malicious users traffic elimination

Time-based Layer 2 / Layer 3-v4 / Layer 4 Access Control Lists (ACLs) can be binded to ports, Layer 2 interfaces, VLANs and LAGs (Link Aggregation Groups or Port channel) for fast unauthorized data prevention and right granularity



For in-band switch management, management ACLs on CPU interface (Control Plane ACLs) are used to define the IP/MAC or protocol through which management access is allowed for increased HTTP/HTTPS or Telnet/SSH management security

Out-of-band management is available via dedicated service port (1G RJ45 OOB) when in-band management can be prohibited via management ACLs

Bridge protocol data unit (BPDU) Guard allows the network administrator to enforce the Spanning Tree (STP) domain borders and keep the active topology consistent and predictable - unauthorized devices or switches behind the edge ports that have BPDU enabled will not be able to influence the overall STP by creating loops Spanning Tree Root Guard (STRG) enforces the Layer 2 network topology by preventing rogue root bridges potential issues when for instance, unauthorized or unexpected new equipment in the network may accidentally become a root bridge for a given VLAN

Dynamic 802.1x VLAN assignment mode, including Dynamic VLAN creation mode and Guest VLAN / Unauthenticated VLAN are supported for rigorous user and equipment RADIUS policy server enforcement RADIUS

802.1x MAC Address Authentication Bypass (MAB) is a supplemental authentication mechanism that lets non-802.1x devices bypass the traditional 802.1x process altogether, letting them authenticate to the network using their client MAC address as an identifier

With Successive Tiering, the Authentication Manager

Tiered Authentication based on configured time-outs

allows for authentication methods per port for a

Up to 48 clients (802.1x) per port are supported, including the authentication of the users domain, in order
to facilitate convergent deployments. For instance when IP phones connect PCs on their bridge, IP phones
and PCs can authenticate on the same switch port but under different VLAN assignment policies (Voice
VLAN versus other Production VLANs)

- A list of authorized MAC addresses of client NICs is maintained on the RADIUS server for MAB purpose
- MAB can be configured on a per-port basis on the switch
- MAB initiates after unsuccessful dot1x authentication process (configurable time out), when clients don't respond to any of EAPOL packets
- When 802.1X unaware clients try to connect, the switch sends the MAC address of each client to the authentication server
- The RADIUS server checks the MAC address of the client NIC against the list of authorized addresses
- The RADIUS server returns the access policy and VLAN assignment to the switch for each client
- By default, configuration authentication methods are tried in this order: Dot1x, then MAB, then Captive Portal (web authentication)
- With BYOD, such Tiered Authentication is powerful and simple to implement with strict policies
- For instance, when a client is connecting, M4300 tries to authenticate the user/client using the three methods above, the one after the other
- The admin can restrict the configuration such that no other method is allowed to follow the captive portal method, for instance

Double VLANs (DVLAN) pass traffic from one customer domain to another through the "metro core" in a multi-tenancy environment: customer VLAN IDs are preserved and a service provider VLAN ID is added to the traffic can pass the metro core in a simple, secure manner

Private VLANs (with Primary VLAN, Isolated VLAN, Community VLAN, Promiscuous port, Host port, Trunks) provide Layer 2 isolation between ports that share the same broadcast domain, allowing a VLAN broadcast domain to be partitioned into smaller point-to-multipoint subdomains accross switches in the same Layer 2 network

- Private VLANs are useful in DMZ when servers are not supposed to communicate with each other but need to communicate with a router
- They remove the need for more complex port-based VLANs with respective IP interface/subnets and associated L3 routing
- Another Private VLANs typical application are carrier-class deployments when users shouldn't see, snoop or attack other users' traffic

SSL version 3 and TLS version 2 ensure Web GUI sessions are secured

Secure Shell (SSH version 2) and SNMPv3 (with or without MD5 or SHA authentication) ensure SNMP and Telnet sessions are secured

2048-bit RSA key pairs, SHA2-256 and SHA2-512 cryptographic hash functions for SSLv3 and SSHv2 are supported on all M4300 models

TACACS+ and RADIUS enhanced administrator management provides strict "Login" and "Enable" authentication enforcement for the switch configuration, based on latest industry standards: exec authorization using TACACS+ or RADIUS; command authorization using TACACS+ and RADIUS Server; user exec accounting for HTTP and HTTPS using TACACS+ or RADIUS; and authentication based on user domain in addition to user ID and password

Superior quality of service

Advanced classifier-based hardware implementation for Layer 2 (MAC), Layer 3 (IP) and Layer 4 (UDP/TCP transport ports) prioritization

8 queues (7 in a stack) for priorities and various QoS policies based on 802.1p (CoS) and DiffServ can be applied to interfaces and VLANs

 $Advanced \ rate \ limiting \ down \ to \ 1 \ Kbps \ granularity \ and \ mininum-guaranteed \ bandwidth \ can be associated \ with \ ACLs \ for \ best \ granularity$

Single Rate Policing feature enables support for Single Rate Policer as defined by RFC 2697

- Committed Information Rate (average allowable rate for the class)
- Committed Burst Size (maximum amount of contiguous packets for the class)
- Excessive Burst Size (additional burst size for the class with credits refill at a slower rate than committed burst size)
- DiffServ feature applied to class maps

Automatic Voice over IP prioritization with protocol-based (SIP, H323 and SCCP) or OUI-based Auto-VoIP up to 144 simultaneous voice calls

iSCSI Flow Acceleration and automatic protection / QoS with Auto-iSCSI



Flow Control

802.3x Flow Control implementation per IEEE 802.3 Annex 31B specifications with Symmetric flow control, Asymmetric flow control or No flow control

Allows traffic from one device to be throttled for a specified period of time: a device that wishes to inhibit transmission of data frames from another device on the LAN transmits a PAUSE frame

The Priority Flow Control (PFC) is standardized by the IEEE 802.1Qbb specification and enables flow control per traffic class on IEEE 802 full-duplex links

- Asymmetric flow control allows the switch to respond to received PAUSE frames, but the ports cannot generate PAUSE frames
- · Symmetric flow control allows the switch to both respond to, and generate MAC control PAUSE frames
- A device that wishes to inhibit transmission of data frames from another device on the LAN transmits a PAUSE frame
- By pausing congested priorities independently, highly loss sensitive protocols can share the same link with traffic that has different loss tolerances
- The priorities are differentiated by the priority field of the 802.1Q VLAN header
- PFC uses a new control packet defined in 802.1Qbb and therefore disables 802.3x standard flow control on PFC configured interfaces
- PFC comes with CLI configuration and it is only supported on M4300-12X12F, 24X, 24X24F, 48X and 96X models

UDLD Support

UDLD implementation detects unidirectional links physical ports (UDLD must be enabled on both sides of the link in order to detect an unidirectional link)

- UDLD protocol operates by exchanging packets containing information about neighboring devices
- The purpose is to detect and avoid unidirectional link forwarding anomalies in a Layer 2 communication

Both "normal-mode" and "aggressive-mode" are supported for perfect compatibility with other vendors implementations, including port "D-Disable" triggering cases in both modes

M4300-24X

M4300-48X

M4300-16X M4300-24XF

M4300-48XF

M4300-8X8F M4300-12X12F

M4300-24X24F


M4300-28G

M4300-52G

M4300-28G-PoE+

M4300-52G-PoE+

M4300-96X





M4300-24X

M4300-48X

M4300-16X M4300-24XF

M4300-48XF

M4300-8X8F M4300-12X12F

M4300-24X24F

M4300-28G

M4300-52G

M4300-28G-PoE+

M4300-52G-PoE+

M4300-96X



Target Application (IT)

Building 1

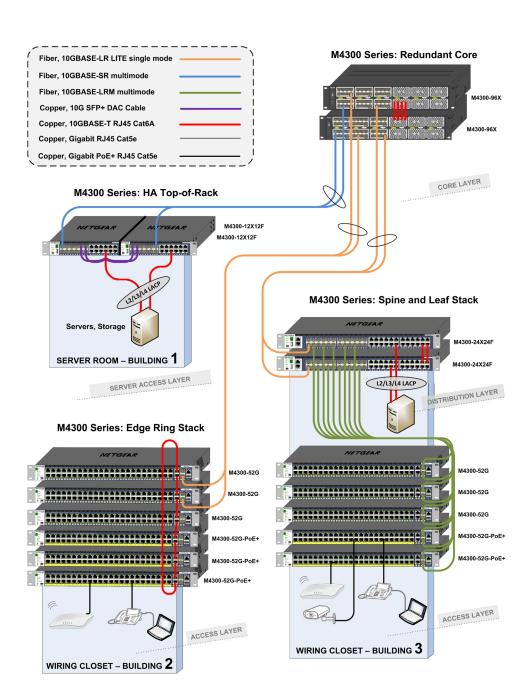
- For midsize server installations, two half-width M4300 10GbE models can be paired in a single rack space for redundant top-of-rack
- Compared with single top-of-rack switch installation, such two-unit horizontal stacking is cost-effective yet highly efficient for HA
- Management unit hitless failover and nonstop forwarding ensure no single point of failure for servers and storage

Building 2

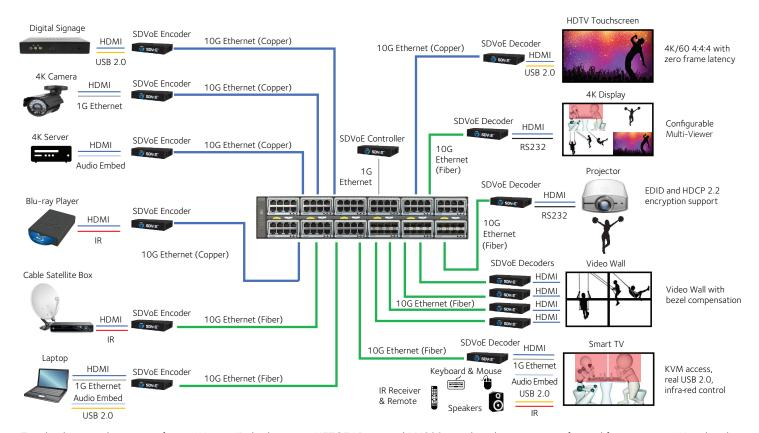
- Common for intermediate distribution frames (IDF) in K-12 and other large campuses, stacking topologies greatly simplify deployments at the edge
- While reducing the number of logical units to manage, stacking also brings network resiliency with distributed uplinks in aggregation to the core
- Management unit hitless failover and nonstop forwarding ensures continuous uptime for clients across the stack

Building 3

- For typical collapsed core installations, with a variety of 1G and 10G access ports in branch offices, server rooms or campus high performance labs
- M4300 10G models can stack with M4300 1G models, enabling innovative "spine and leaf" topologies
- Spine and leaf architectures deliver highest performance with every leaf switch (1G) connecting to every spine switch (10G) for a fully non-blocking deployment
- With management unit hitless failover and nonstop forwarding, leaf switches keep forwarding L2 and L3 traffic in and out, while backup spine unit guarantees connectivity to the core



Target Application (SDVoE)



To take the complexity out of your AV-over-IP deployment, NETGEAR created M4300 switches that are preconfigured for easy, true AV and multicast Zero Touch network configuration. Namely, IGMP Snooping, IGMP Fast Leave, IGMP Querier are already enabled for the default VLAN 1 that all your devices will automatically use. Connect your encoder and decoder devices, and power on the switch - it just works!

Enabling Zero-Touch install of SDVoE Video-over-IP

- M4300-96X streamlines AV-over-IP SDVoE solutions, replacing 48x48 switchers and any other in/out distribution
 - Non-blocking fabric for 96x10G or 24x40G or a combination
 - 12 empty slots in 2RU for 8x10G or 2x40G port expansion cards
- \bullet Use the M4300-96X online configurator to design your modular switch
 - www.netgear.com/96x-config
- Plug and play and ready to grow as per your requirements
- Takes the complexity out of your AV-over-IP deployment
- Zero Touch AV-over-IP with pre-configured L2 Multicast (SDVoE-ready)
 - IGMP Snooping, IGMP Fast Leave, IGMP Querier are already enabled
- Easy-to-use Web browser-based management GUI

The SDVoE Alliance is an eco-system of companies in and around the AV-over-IP space, working together to create a platform for the next generation of audiovisual applications. NETGEAR SDVoE Partners provide the SDVoE audio-video products and NETGEAR provides the backbone network that makes it all possible.





M4300-8X8F

Stackable Managed Switch

Ordering information

- Americas, Europe: XSM4316S-100NES
- Asia Pacific: XSM4316S-100AJS
- Warranty: Limited Lifetime ProSAFE Hardware Warranty**



- 8-port 10GBASE-T (RJ45) all independent
- 8-port 10GBASE-X (SFP+) all independent
- 320Gbps non-blocking fabric across 16 ports
- Out-of-band 1G Ethernet management port
- Mini-USB and RJ45 RS232 console ports and USB storage port
- Full L3 feature set and non-stop forwarding (NSF) stacking
- Half-width form factor with one- and two-unit rack mount kit
- Two half-width switches can be installed in a single rack space for redundant top-of-rack
- Ships with one modular APS250W PSU in its power supply slot
- Low acoustics (36.9dB @25°C / 77°F), or fans off



To install a single half-width switch in a rack, a 19-inch rack-mount kit is supplied with the switch:



To install two half-width switches in a rack, inside and outside middle mounts and rack-mount brackets are supplied with the switches:





M4300-12X12F

Stackable Managed Switch

Ordering information

- Americas, Europe: XSM4324S-100NES
- Asia Pacific: XSM4324S-100AJS
- Warranty: Limited Lifetime ProSAFE Hardware Warranty**



- 12-port 10GBASE-T (RJ45) all independent
- 12-port 10GBASE-X (SFP+) all independent
- 480Gbps non-blocking fabric across 24 ports
- Out-of-band 1G Ethernet management port
- Mini-USB and RJ45 RS232 console ports and USB storage port
- Full L3 feature set and non-stop forwarding (NSF) stacking
- Half-width form factor with one- and two-unit rack mount kit
- Two half-width switches can be installed in a single rack space for redundant top-of-rack
- Ships with one modular APS250W PSU in its power supply slot
- Low acoustics (36.9dB @25°C / 77°F)



M4300-16X

Stackable Managed Switch

- Americas, Europe (299W PSU): XSM4316PA-100NES
- Americas, Europe (600W PSU): XSM4316PB-100NES
- Asia Pacific (299W PSU): XSM4316PA-100AJS
- Asia Pacific (600W PSU): XSM4316PB-100AJS
- Warranty: Limited Lifetime ProSAFE Hardware Warranty**



- 16-port 100M/1G/2.5G/5G/10GBASE-T with PoE+ (copper RJ45)
- 320Gbps non-blocking fabric across 16 ports
- Out-of-band 1G Ethernet management port
- Mini-USB and RJ45 RS232 console ports and USB storage port
- Full L3 feature set and non-stop forwarding (NSF) stacking
- Half-width form factor with one- and two-unit rack mount kit
- Two half-width switches can be installed in a single rack space for redundant top-of-rack
- (XSM4316PA) Ships with one modular APS299W PSU in its power supply slot
- (XSM4316PB) Ships with one modular APS600W PSU in its power supply slot
- Low acoustics (36dB with APS299W, 35dB with APS600W, @25°C / 77°F)



M4300-24X

Stackable Managed Switch

Ordering information

- Americas, Europe: XSM4324CS-100NES
- Asia Pacific: XSM4324CS-100AJS
- Warranty: Limited Lifetime ProSAFE Hardware Warranty**



- 24-port 10GBASE-T (RJ45)
- 4-port 10GBASE-X (SFP+) (shared, back)
- 480Gbps non-blocking fabric across 24 ports
- Out-of-band 1G Ethernet management port
- Mini-USB and RJ45 RS232 console ports and USB storage port
- Full L3 feature set and non-stop forwarding (NSF) stacking
- Half-width form factor with one- and two-unit rack mount kit
- Two half-width switches can be installed in a single rack space for redundant top-of-rack
- Ships with one modular APS250W PSU in its power supply slot
- Low acoustics (37dB @25°C / 77°F)



M4300-24XF Stackable Managed Switch

- Americas, Europe: XSM4324FS-100NES
- Asia Pacific: XSM4324FS-100AJS
- Warranty: Limited Lifetime ProSAFE Hardware Warranty**



- 24-port 10GBASE-X (SFP+)
- 2-port 10GBASE-T (RJ45) (shared, back)
- 480Gbps non-blocking fabric across 24 ports
- Out-of-band 1G Ethernet management port
- Mini-USB and RJ45 RS232 console ports and USB storage port
- Full L3 feature set and non-stop forwarding (NSF) stacking
- \bullet Half-width form factor with one- and two-unit rack mount kit
- Two half-width switches can be installed in a single rack space for redundant top-of-rack
- Ships with one modular APS250W PSU in its power supply slot
- Low acoustics (39.7dB @25°C / 77°F)





M4300-24X24F Stackable Managed Switch

Ordering information

- Americas, Europe: XSM4348S-100NES
- Asia Pacific: XSM4348S-100AJS
- Warranty: Limited Lifetime ProSAFE Hardware Warranty**



- 24-port 10GBASE-T (RJ45) all independent
- 24-port 10GBASE-X (SFP+) all independent
- 960Gbps non-blocking fabric across 48 ports
- Out-of-band 1G Ethernet Management port
- Mini-USB and RJ45 RS232 console ports and USB storage port
- Full L3 feature set and non-stop forwarding (NSF) stacking
- Full width form factor with one-unit rack mount kit
- Ships with one modular APS250W PSU in first power supply slot
- Ship with a blank cover in the second power supply slot
- Low acoustics (35.8dB @25°C / 77°F)



M4300-48X Stackable Managed Switch

- Americas, Europe: XSM4348CS-100NES
- Asia Pacific: XSM4348CS-100AJS
- Warranty: Limited Lifetime ProSAFE Hardware Warranty**



- 48-port 10GBASE-T (RJ45)
- 4-port 10GBASE-X (SFP+) (shared)
- 960Gbps non-blocking fabric across 48 ports
- Out-of-band 1G Ethernet Management port
- Mini-USB and RJ45 RS232 console ports and USB storage port
- Full L3 feature set and non-stop forwarding (NSF) stacking
- Full width form factor with one-unit rack mount kit
- \bullet Ships with one modular APS250W PSU in first power supply slot
- Ship with a blank cover in the second power supply slot
- Low acoustics (40.3dB @25°C / 77°F)





M4300-48XF Stackable Managed Switch

- Americas, Europe: XSM4348FS-100NES
- Asia Pacific: XSM4348FS-100AJS
- Warranty: Limited Lifetime ProSAFE Hardware Warranty**



- 48-port 10GBASE-X (SFP+)
- 2-port 10GBASE-T (RJ45) (shared)
- 960Gbps non-blocking fabric across 48 ports
- Out-of-band 1G Ethernet Management port
- Mini-USB and RJ45 RS232 console ports and USB storage port
- Full L3 feature set and non-stop forwarding (NSF) stacking
- Full width form factor with one-unit rack mount kit
- Ships with one modular APS250W PSU in first power supply slot
- Ship with a blank cover in the second power supply slot
- Low acoustics (42.4dB @25°C / 77°F)





M4300-96X

Stackable and Modular Managed Switch

Ordering information

- Worldwide (Empty Switch, No PSU): XSM4396K0-10000S
- Americas, Europe (Starter Kit 48xSFP+): XSM4396K1-100NES
- Asia Pacific (Starter Kit 48xSFP+): XSM4396K1-100AJS
- Worldwide (10G Copper card): APM408C-10000S
- Worldwide (10G Copper PoE+ card): APM408P-10000S
- Worldwide (10G Fiber card): APM408F-10000S
- Worldwide (40G Fiber card): APM402XL-10000S
- Warranty: Limited Lifetime ProSAFE Hardware Warranty**



Empty version (XSM4396K0)



- 1.92Tbps non-blocking fabric for 96-port 10G or 24-port 40G or a combination
 - 12 slots (front) available in 2RU for 8x10G or 2x40G port expansion cards
 - XSM4396K0 is the SKU for the M4300-96X empty switch (no PSU)
 - XSM4396K1 is the starter kit including 48xSFP+ and 1x600W PSU
- 4 port cards and hundreds of combinations
 - APM408C features 8-port 100M/1G/2.5G/5G/10GBASE-T (copper RJ45)
 - APM408P features 8-port 100M/1G/2.5G/5G/10GBASE-T with PoE+ (copper RJ45)
 - APM408F features 8-port 1G/10GBASE-X (fiber SFP+)
 - APM402XL features 2-port 40GBASE-X (QSFP+)
- PoE over 10G is supported up to 48 x 10G PoE+ 30W per system (first 6 slots)
- Out-of-band 1G Ethernet Management port
- Mini-USB and RJ45 RS232 console ports and USB storage port
- Full L3 feature set and non-stop forwarding (NSF) stacking
- Full width 2RU form factor with 2-post and 4-post rack mount kit
- Ships with blank covers in empty slots (front I/O; rear PSU)
- Low acoustics (35.8dB @25°C / 77°F) when no PoE
- 66.8dB @25°C / 77°F with Max PoE (1,440W)

Use the M4300-96X online configurator to design your modular switch: www.netgear.com/96x-config



48xSFP+ and 1x600W PSU Starter Kit (XSM4396K1)





8x10GBASE-T Port Card - 100M/1G/2.5G/5G/10G (APM408C)



8x10GBASE-T PoE+ Port Card - 100M/1G/2.5G/5G/10G (APM408P)



8xSFP+ Port Card - 1G/10G (APM408F)



2xQSFP+ Port Card - 40G (APM402XL)



M4300-28G Stackable Managed Switch

Ordering information

- Americas, Europe: GSM4328S-100NES
- Asia Pacific: GSM4328S-100AJS
- Warranty: Limited Lifetime ProSAFE Hardware Warranty**



- 24-port 1000BASE-T (RJ45)
- 2-port 10GBASE-T (RJ45) all independent
- 2-port 10GBASE-X (SFP+) all independent
- 128Gbps non-blocking fabric across 28 ports
- Out-of-band 1G Ethernet Management port
- Mini-USB and RJ45 RS232 console ports and USB storage port
- Full L3 feature set and non-stop forwarding (NSF) stacking
- Full width form factor with one-unit rack mount kit
- Ships with one modular APS150W PSU in first power supply slot
- Ship with a blank cover in the second power supply slot
- Low acoustics (30.3dB @25°C / 77°F)



M4300-52G Stackable Managed Switch

- Americas, Europe: GSM4352S-100NES
- Asia Pacific: GSM4352S-100AJS
- Warranty: Limited Lifetime ProSAFE Hardware Warranty**



- 48-port 1000BASE-T (RJ45)
- 2-port 10GBASE-T (RJ45) all independent
- 2-port 10GBASE-X (SFP+) all independent
- 176Gbps non-blocking fabric across 52 ports
- Out-of-band 1G Ethernet Management port
- Mini-USB and RJ45 RS232 console ports and USB storage port
- Full L3 feature set and non-stop forwarding (NSF) stacking
- Full width form factor with one-unit rack mount kit
- Ships with one modular APS150W PSU in first power supply slot
- Ship with a blank cover in the second power supply slot
- Low acoustics (31.5dB @25°C / 77°F)





M4300-28G-PoE+ Stackable Managed Switch

Ordering information

- Americas, Europe (550W PSU): GSM4328PA-100NES
- Americas, Europe (1,000W PSU): GSM4328PB-100NES
- Asia Pacific (550W PSU): GSM4328PA-100AJS
- Asia Pacific (1,000W PSU): GSM4328PB-100AJS
- Warranty: Limited Lifetime ProSAFE Hardware Warranty**



- 24-port 1000BASE-T (RJ45) PoE+
- 2-port 10GBASE-T (RJ45) all independent
- 2-port 10GBASE-X (SFP+) all independent
- 128Gbps non-blocking fabric across 28 ports
- Out-of-band 1G Ethernet Management port
- Mini-USB and RJ45 RS232 console ports and USB storage port
- Full L3 feature set and non-stop forwarding (NSF) stacking
- Full width form factor with one-unit rack mount kit
- (GSM4328PA) Ships with one modular APS550W PSU in first power supply slot
- (GSM4328PB) Ships with one modular APS1000W PSU in first power supply slot
- Ship with a blank cover in the second power supply slot



M4300-52G-PoE+ Stackable Managed Switch

- Americas, Europe (550W PSU): GSM4352PA-100NES
- Americas, Europe (1,000W PSU): GSM4352PB-100NES
- Asia Pacific (550W PSU): GSM4352PA-100AJS
- Asia Pacific (1,000W PSU): GSM4352PB-100AJS
- Warranty: Limited Lifetime ProSAFE Hardware Warranty**



- 48-port 1000BASE-T (RJ45) PoE+
- 2-port 10GBASE-T (RJ45) all independent
- 2-port 10GBASE-X (SFP+) all independent
- 176Gbps non-blocking fabric across 52 ports
- Out-of-band 1G Ethernet Management port
- Mini-USB and RJ45 RS232 console ports and USB storage port
- Full L3 feature set and non-stop forwarding (NSF) stacking
- Full width form factor with one-unit rack mount kit
- (GSM4352PA) Ships with one modular APS550W PSU in first power supply slot
- (GSM4352PB) Ships with one modular APS1000W PSU in first power supply slot
- Ship with a blank cover in the second power supply slot



Accessories

RPS4000v2 RPS unit for up to 4 concurrent switches

Ordering information

• Americas, Europe: RPS4000-200NES

• Asia Pacific: RPS4000-200AJS

• Warranty: 5 years

RPS mode: provide N+1 redundancy to M4300-52G-PoE+ when its two internal PSUs are used in EPS (shared) mode

- One APS1000W per M4300-52G-PoE+ connected to the RPS4000 unit
- Up to four (4) M4300-52G-PoE+ switches per RPS4000 unit





Front view

• RPS4000 is 1RU unit with four (4) empty slots

Rear view

- Four (4) embedded RPS connectors
- Switch selectors for RPS/EPS power modes

Included:

- Four (4) RPS cables 60cm each (~2 ft)
- Rack mount kit

APS1200W Power Supply Unit

Ordering information

- Americas, Europe: APS1200W-100NES
- Asia Pacific: APS1200W-100AJS
- Warranty: 5 years



- Modular PSU for M4300-96X (PoE applications)
- C15 connector
- Capacity:
 - 110V-240V AC power input
- Up to 1,050W output power at 110V AC
- Up to 1,200W output power at 220V AC $\,$

APS1000W Power Supply Unit

- Americas, Europe: APS1000W-100NES
- Asia Pacific: APS1000W-100AJS
- Warranty: 5 years



- Power module for RPS4000 unit
- Additionnal PSU for M4300-28G-PoE+ (GSM4328PB) and M4300-52G-PoE+ (GSM4352PB)
- C15 connector
- Capacity:
- 110V-240V AC power input
- Up to 640W output power at 110V AC
- Up to 910W output power at 220V AC $\,$

Accessories

APS600W Power Supply Unit

Ordering information

- Americas, Europe: APS600W-100NES
- Asia Pacific: APS600W-100AJS
- Warranty: 5 years



- Modular PSU for M4300-96X (non-PoE applications)
- Replacement PSU for M4300-16X (PoE applications)
- C14 connector
- Capacity:
 - 110V-240V AC power input
- Up to 600W output power at 110/220V AC

APS550W Power Supply Unit

Ordering information

- Americas, Europe: APS550W-100NES
- Asia Pacific: APS550W-100AJS
- Warranty: 5 years



- Additional PSU for M4300-28G-PoE+ (GSM4328PA) and M4300-52G-PoE+ (GSM4352PA)
- C14 connector
- Capacity:
- 110V-240V AC power input
- Up to 575W output power at 110/220V AC

APS299W Power Supply Unit

- Americas, Europe: APS299W-100NES
- Asia Pacific: APS299W-100AJS
- Warranty: 5 years



- Replacement PSU for M4300-16X (no or limited PoE applications)
- C14 connector
- Capacity:
 - 110V-240V AC power input
 - Up to 250W output power at 110/220V AC

Accessories

APS250W Power Supply Unit

Ordering information

• Americas, Europe: APS250W-100NES

• Asia Pacific: APS250W-100AJS

• Warranty: 5 years



- Replacement PSU for M4300-8X8F, M4300-12X12F, M4300-24X, M4300-24XF
- Additional PSU for M4300-24X24F, M4300-48X, M4300-48XF
- C14 connector
- Capacity
- 110V-240V AC power input
- Up to 250W output power at 110/220V AC

APS150W Power Supply Unit

Ordering information

- Americas, Europe: APS150W-100NES
- Asia Pacific: APS150W-100AJS
- Warranty: 5 years



- Additional PSU for M4300-28G and M4300-52G
- C14 connector
- Capacity:
- 110V-240V AC power input
- Up to 150W output power at 110/220V AC

Copper SFP and SFP+ Optics for M4300 series

AGM734 1000BASE-T RJ45 SFP (Gigabit)

Ordering information

- Worldwide: AGM734-10000S
- Warranty: 5 years



- Fits into M4300 models SFP+ interfaces
- 1 port Gigabit RJ45
- Supports only 1000Mbps full-duplex mode
- Up to 100m (328 ft) with Cat5 RJ45 or better
- Conveniently adds 1G copper connectivity to M4300 fiber interfaces

AXM765 10GBASE-T RJ45 SFP+ (10 Gigabit)

- Worldwide: AXM765-10000S
- Warranty: 5 years



- Fits into M4300 models SFP+ interfaces
- 1 port 10GBASE-T RJ45
- Copper connectivity up to 30 m (98 feet) distance
- CAT6a or better wiring required for 10GBASE-T up to 30 meters
- Conveniently adds 10G copper connectivity to M4300 fiber interfaces



GBIC SFP and SFP+ Optics for M4300 series

ORDERING INFORMATION	Multimode Fib	per (MMF)	Single mode Fiber (SMF)
WORLDWIDE: SEE TABLE BELOW WARRANTY: 5 YEARS	OM1 or OM2 62.5/125μm	OM3 or OM4 50/125μm	9/125μm
• Fits into M4300-96X / APM402XL QSFP+ interfaces		AXLM761 40GBASE-MR4 Duplex 1 MMF link - LC duplex connector up to 150m (492 ft) AXLM761-10000S (1 unit)	AXLM762 40GBASE-LR4 long reach single mode LC duplex connector up to 10km (6.2 miles) AXLM762-10000S (1 unit)
10 Gigabit SFP+	AXM763 10GBase-LRM long reach multimode 802.3aq - LC duplex connector up to 220m (722 ft) AXM763-10000S (1 unit)	AXM763 10GBase-LRM long reach multimode 802.3aq - LC duplex connector up to 260m (853 ft) AXM763-10000S (1 unit)	AXM762 10GBase-LR long reach single mode LC duplex connector up to 10km (6.2 miles) AXM762-10000S (1 unit) AXM762P10-10000S (pack of 10 units)
• Fits into M4300 models SFP+ interfaces		AXM761 10GBase-SR short reach multimode LC duplex connector OM3: up to 300m (984 ft) OM4: up to 550m (1,804 ft) AXM761-10000S (1 unit) AXM761P10-10000S (pack of 10 units)	AXM764 10GBase-LR LITE single mode LC duplex connector up to 2km (1.2 mile) AXM764-10000S (1 unit)
Gigabit SFP • Fits into M4300 models SFP+ interfaces	AGM731F 1000Base-SX short range multimode LC duplex connector up to 275m (902 ft) AGM731F (1 unit)	AGM731F 1000Base-SX short range multimode LC duplex connector OM3: up to 550m (1,804 ft) OM4: up to 1,000m (3,280 ft) AGM731F (1 unit)	AGM732F 1000Base-LX long range single mode LC duplex connector up to 10km (6.2 miles) AGM732F (1 unit)



Direct Attach Cables for M4300 series

ORDERING INFORMATION		SFP+ to SFP+	
WORLDWIDE: SEE TABLE BELOW WARRANTY: 5 YEARS	1 meter (3.3 ft)	3 meters (9.8 ft)	
40 Gigabit DAC	AXLC761	AXLC763	
	40G QSFP+ Cu (passive) QSFP+ connectors	40G QSFP+ Cu (passive) QSFP+ connectors	
• Fits into M4300-96X / APM402XL QSFP+ interfaces	AXLC761-10000S (1 unit)	AXLC763-10000S (1 unit)	
10 Gigabit DAC	1 meter (3.3 ft)	3 meters (9.8 ft)	5 meters (16.4 ft)
	AXC761	AXC763	AXC765
	10GSFP+ Cu (passive) SFP+ connectors	10GSFP+ Cu (passive) SFP+ connectors	10GSFP+ Cu (active) SFP+ connectors
	AXC761-10000S (1 unit)	AXC763-10000S (1 unit)	AXC765-10000S (1 unit)
	7 meters (23.0 ft)	10 meters (32.8 ft)	15 meters (49.2 ft)
	AXC767	AXC7610	AXC7615
	10GSFP+ Cu (active) SFP+ connectors	10GSFP+ Cu (active) SFP+ connectors	10GSFP+ (duplex fiber optic) SFP+ connectors
	AXC767-10000S (1 unit)	AXC7610-10000S (1 unit)	AXC7615-10000S (1 unit)
	20 meters (65.6 ft)		
	AXC7620 10GSFP+ (duplex fiber optic) SFP+ connectors		
	AXC7620-10000S (1 unit)		

[•] Fits into M4300 models SFP+ interfaces



Aurora Multimedia™ 24 port 10G PoE+ injector



NETGEAR has validated the Aurora Multimedia IP-24PoE+ injector for use with the M4300 switches. It can add PoE/PoE+ up to 30W per port to any 1G or 10G M4300 model. The IP-24PoE+ allows for a clean installation of 1G or 10G PD capable devices, such as 10G AV over IP encoders and decoders.



IP-24PoE+

Highlights


- Input (top): 24 ports 1G/10GBASE-T
- Output (bottom): 24 ports 1G/10GBASE-T with added PoE+
- 30 Watts per port (IEEE 802.3af, IEEE 802.3at)
- 750 Watts total power, 1RU

Please visit https://auroramultimedia.com/products/ip-24poe/ for more information or send an email to sales@auroramm.com for procurement.



Technical Specifications

Requirements based on 12.0 software release



Model Name	Description	Model number
M4300-8X8F	Half-Width 16x10G including 8x10GBASE-T and 8xSFP+	XSM4316S
M4300-12X12F	Half-Width 24x10G including 12x10GBASE-T and 12xSFP+	XSM4324S
M4300-16X	Half-Width 16x100M/1G/2.5G/5G/10GBASE-T with PoE+ (299W PSU)	XSM4316PA
	Half-Width 16x100M/1G/2.5G/5G/10GBASE-T with PoE+ (600W PSU)	XSM4316PB
M4300-24X	Half-Width 24x10G including 24x10GBASE-T and 4xSFP+ (shared)	XSM4324CS
M4300-24XF	Half-Width 24x10G including 24xSFP+ and 2x10GBASE-T (shared)	XSM4324FS
M4300-24X24F	48x10G including 24x10GBASE-T and 24xSFP+	XSM4348S
M4300-48X	48x10G including 48x10GBASE-T and 4xSFP+ (shared)	XSM4348CS
M4300-48XF	48x10G including 48xSFP+ and 2x10GBASE-T (shared)	XSM4348FS
M4300-96X	12-slot 2RU empty switch (no PSU)	XSM4396K0
	48x10G SFP+ starter kit (600W PSU)	XSM4396K1
APM408C	8x100M/1G/2.5G/5G/10GBASE-T Port Card	APM408C
APM408P	8x100M/1G/2.5G/5G/10GBASE-T PoE+ Port Card (6 first slots)	APM408P
APM408F	8x1G/10G SFP+ Port Card	APM408F
APM402XL	2x40G QSFP+ Port Card	APM402XL
M4300-28G	24x1G with 2x10GBASE-T and 2xSFP+	GSM4328S
M4300-28G-PoE+	24x1G PoE+ with 2x10GBASE-T and 2xSFP+ (550W PSU)	GSM4328PA
	24x1G PoE+ with 2x10GBASE-T and 2xSFP+ (1,000W PSU)	GSM4328PB
M4300-52G	48x1G with 2x10GBASE-T and 2xSFP+	GSM4352S
M4300-52G-PoE+	48x1G PoE+ with 2x10GBASE-T and 2xSFP+ (550W PSU)	GSM4352PA
	48x1G PoE+ with 2x10GBASE-T and 2xSFP+ (1,000W PSU)	GSM4352PB
APS150W	PSU for M4300-28G; M4300-52G	APS150W
APS250W	PSU for M4300-8X8F; -12X12F;-24X; -24XF, -24X24F; -48X; -48XF	APS250W
APS299W	PSU for M4300-16X (non- or limited PoE applications, PA version)	APS299W
APS550W	PSU for M4300-28G-PoE+; M4300-52G-PoE+ (PA versions)	APS550W
APS600W	PSU for M4300-16X (PoE applications), M4300-96X (non-PoE applications)	APS600W
APS1000W	PSU for M4300-28G-PoE+; M4300-52G-PoE+ (PB versions)	APS1000W
APS1200W	PSU for M4300-96X (PoE applications)	APS1200W



Physical Interfaces					
Gigabit and 10 Gigabit Ethernet Ports	Auto-sensing RJ45 10/100/1000BASE-T	Auto-sensing RJ45 100/1000/10GBASE-T	Auto-sensing RJ45 100/1000/2.5/5/10GBASE-T	Auto-sensing SFP+ ports 1000/10GBASE-X	QSFP+ 40GBASE-
M4300-8X8F	-	8	-	8 (independent)	-
M4300-12X12F	-	12	-	12 (independent)	-
И4300-16X	-	-	16	-	-
M4300-24X	-	24	-	4 (shared, back)	-
M4300-24XF	-	2 (shared, back)	-	24	-
/14300-24X24F	-	24	-	24 (independent)	-
И4300-48X	-	48	-	4 (shared)	-
M4300-48XF	-	2 (shared, back)	-	48	-
л4300-96X 12 slots for port cards)	-	-	Up to 96 (independent)	Up to 96 (independent)	Up to 24 (independe
APM408C Port Card	=	=	8	=	-
APM408P Port Card	-	-	8 (first 6 slots for PoE+)	-	-
APM408F Port Card	-	-	-	8	-
APM402XL Port Card	-	-	-	=	2
M4300-28G, M4300-28G-PoE+	24	2	-	2 (independent)	-
M4300-52G, M4300-52G-PoE+	48	2	-	2 (independent)	-
л4300-28G, M4300-28G-PoE+, л4300-52G, M4300-52G-PoE+		10M Half-Dup	lex isn't supported on ports 17-24	and 41-48	
Total Usable Port Count	1G Ports	10G Ports	40G Ports		
//4300-8X8F, M4300-16X	-	16	-		
Л4300-12X12F, М4300-24X, Л4300-24XF	-	24	-		
И4300-24X24F, М4300-48X, И4300-48XF	-	48	-		
M4300-96X	-	Up to 96	Up to 24		
И4300-28G, M4300-28G-PoE+	24	4	-		
//4300-52G, M4300-52G-PoE+	48	4	-		
Management Ports	Consc	ole ports	Service port (Out-of-	band Ethernet)	Storage po
14300-8X8F, M4300-24X24F	Serial RS232 RJ45 (f	front) ; Mini-USB (front)	1 x RJ45 10/100/100	OBASE-T (front)	1 x USB (fro
14300-12X12F, -16X, -24X, -24XF, 48X, -48XF	Serial RS232 RJ45 (I	back) ; Mini-USB (front)	1 x RJ45 10/100/100	OBASE-T (back)	1 x USB (fro
/4300-96X	Serial RS232 RJ45 (I	back) ; Mini-USB (back)	1 x RJ45 10/100/100	OBASE-T (back)	1 x USB (ba
M4300-28G, M4300-28G-PoE+, M4300-52G, M4300-52G-PoE+	Serial RS232 RJ45 (I	back) ; Mini-USB (front)	1 x RJ45 10/100/100	0BASE-T (front)	1 x USB (fro



Modular Power Supplies	PSU Slots	Include	d PSU	Application with 2nd	PSU (sold separately)
M4300-8X8F, M4300-12X12F, M4300-24X, M4300-24XF	1	1 x APS:	250W		-
M4300-16X (XSM4316PA version 199W PSU)	1	1 x APS	299W		-
M4300-16X (XSM4316PB version 600W PSU)	1	1 x APS	600W		-
M4300-24X24F, M4300-48X, M4300-48XF	2	1 x APS	250W	RPS (redun	dant) mode
M4300-96X (XSM4396K0 empty version)	2	None (APS600W or APS1	1200W sold separately)	RPS (redundant) or	EPS (shared) modes
M4300-96X (XSM4396K1 starter kit)	2	1 x APS	600W	RPS (redundant) or	EPS (shared) modes
M4300-28G, M4300-52G	2	1 x APS	150W	RPS (redun	dant) mode
M4300-28G-PoE+ GSM4328PA version 550W PSU)	2	1 x APS	550W	RPS (redundant) or	EPS (shared) modes
M4300-28G-PoE+ GSM4328PB version 1,000W PSU)	2	1 x APS1	000W	RPS (redundant) or	EPS (shared) modes
M4300-52G-PoE+ GSM4352PA version 550W PSU)	2 + external RPS port	1 x APS	550W	RPS (redundant) or	EPS (shared) modes
M4300-52G-PoE+ GSM4352PB version 1,000W PSU)	2 + external RPS port	1 x APS1	1000W	RPS (redundant) or	EPS (shared) modes
Fixed fans					
All models	Front-to-back airflow				
ower over Ethernet					
PSE Capacity	PoE+ ports				
M4300-16X (all versions)	16				
M4300-96X	Up to 48	Only first 6 slots are delive		08P cards for 48 PoE+ por	ts per switch. APS1200
M4300-28G-PoE+ (all versions)	24		preis	erred.	
M4300-28G-FoE+ (all versions)	48				
VI4300-32G-FOE+ (all versions)					
PoE Budget	1 PSU or 2 in RPS mode	@ 110V AC in 2 PSUs in EPS mode	1 PSU or 2 in RPS mode	@ 220V AC in 2 PSUs in EPS mode	External RPS Application
M4300-16X (XSM4316PA version APS299W PSU)	199 Watts	-	199 Watts	-	
M4300-16X (XSM4316PB version APS600W PSU)	500 Watts	-	500 Watts	-	
M4300-96X (APS600W PSU and 48x10G PoE+)	232 Watts	832 Watts	232 Watts	832 Watts	
M4300-96X (APS600W PSU and 96x10GBT incl. 48 PoE+)	34 Watts	634 Watts	34 Watts	634 Watts	
M4300-96X (APS600W+APS1200W PSU and 48x10G PoE+)	-	1,282 Watts	-	1,432 Watts	
M4300-96X (APS600W+APS1200W PSU and 96x10GBT incl. 48 PoE+)	-	1,084 Watts	-	1,234 Watts	
M4300-96X (APS1200W PSU and 48x10G PoE+)	682 Watts	1,440 Watts	832 Watts	1,440 Watts	
M4300-96X (APS1200W PSU and 96x10GBT incl. 48 PoE+)	484 Watts	1,440 Watts	634 Watts	1,440 Watts	
M4300-96X (PoE Budget depends on number of PSU and APM port cards per switch)		des 600W@110V/220VAC; er PSU. The system consun APM408P: 38W; APM4	nes 110W, plus 5W per e		
M4300-28G-PoE+ (GSM4328PA version 550W PSU)	480 Watts	720 Watts	480 Watts	720 Watts	
M4300-28G-PoE+	630 Watts	720 Watts	720 Watts	720 Watts	
(GSM4328PB version 1,000W PSU)					
	480 Watts	720 Watts	480 Watts	720 Watts	Power redundand (RPS) when 2 PSUs



Features Support		
IEEE 802.3af (up to 15.4W per port)	Yes	
IEEE 802.3at (up to 30W per port)	Yes	
IEEE 802.3at Layer 2 (LLDP) method	Yes	
IEEE 802.3at 2-event classification	Yes	
PoE timer/schedule (week, days, hours)	Yes	
Processor/Memory		
Processor (CPU) - M4300-96X		Integrated 1.4Ghz CPU in switching silicon
Processor (CPU) - all other models		Integrated 800Mhz CPU in switching silicon
System memory (RAM) - M4300-96X		2 GB
System memory (RAM) - all other models		1 GB
Code storage (flash) - all other models	256 MB	Dual firmware image
Packet Buffer Memory		
M4300-96X	96 Mb	
M4300-24X24F, M4300-48X, M4300-48XF	56 Mb	
		Dynamically shared across only used ports
M4300-12X12F, M4300-24X, M4300-24XF	32 Mb	
All other models	16 Mb	
/irtual Chassis Stacking		
Max physical switches per stack		8 (any combination of M4300 switches)
Max physical ports per stack	384 x 1G po	rts or 768 x 10G ports or 192 x 40G ports or a combination
Mixed stacking between 1G models and 10G/40G models		Yes
Mixed stacking table size	Mixed stacking SDM ten	nplate is used based on "least common denominator" set of capacities
Stacking ports (pre-configuration)		gured stacking port: any 40G or 10G port (copper, fiber) and nedia type (RJ45, SFP+, DAC) can be used for stacking
Stacking ports (max number)	1G models: up	to 4 ports per switch 10G models: up to 16 ports per switch
Vertical and horizontal stacking topologies	С	hain, single ring, dual ring, mesh, spine and leaf
Distant stacking using fiber		Yes
Non-stop forwarding (NSF)		Yes
Hitless management unit failover and failback		Yes, no service interruption across the stack
Automatic unit replacement (AUR)		Yes
Distributed Link Aggregation (LAGs across the stack)		Yes
Stack with previous M5300, M7100, M7300 versions		Not supported
Performance Summary		
Switching fabric		
M4300-8X8F, M4300-16X	320 Gbps	
M4300-12X12F, M4300-24X, M4300-24XF	480 Gbps	
M4300-24X24F, M4300-48X, M4300-48XF	960 Gbps	
M4300-96X	1.920 Tbps	Line-rate (non blocking fabric)
M4300-28G, M4300-28G-PoE+	128 Gbps	
M4300-52G, M4300-52G-PoE+	176 Gbps	
Throughput		
M4300-8X8F, M4300-16X		238 Mpps
M4300-12X12F, M4300-24X, M4300-24XF		357 Mpps
M4300-24X24F, M4300-48X, M4300-48XF		714 Mpps
M4300-96X		2,857 Mpps
M4300-28G, M4300-28G-PoE+		95.2 Mpps
M4300-52G, M4300-52G-PoE+		130.9 Mpps



atency - 10G Fiber	64-byte frames	512-byte frames	1024-byte frames	1518-byte frames
M4300-8X8F	0.889µs	0.874µs	0.876µs	0.87µs
M4300-16X	-	-	-	-
M4300-12X12F	1.189µs	1.313µs	1.373µs	1.309µs
M4300-24X	1.827µs	1.919µs	1.971µs	1.905µs
И4300-24XF	1.323µs	1.432µs	1.489µs	1.421µs
И4300-24X24F	0.879µs	0.889µs	0.89µs	0.88µs
M4300-48X	1.508µs	1.516µs	1.516µs	1.523µs
M4300-48XF	0.9µs	0.907μs	0.91µs	0.898µs
M4300-96X	0.75µs	1.170µs	1.603µs	1.970µs
M4300-28G, M4300-28G-PoE+	1.961µs	1.952µs	1.941µs	1.95µs
M4300-52G, M4300-52G-PoE+	1.24µs	1.225µs	1.232µs	1.196µs
atency - 10G Copper	64-byte frames	512-byte frames	1024-byte frames	1518-byte frame:
//4300-8X8F	2.432µs	2.421µs	2.421µs	2.414µs
л4300-16X	2.470µs	2.460µs	2.458µs	2.453µs
И4300-12X12F	2.755µs	2.879µs	2.938µs	2.876µs
M4300-24X	2.728µs	2.85µs	2.904µs	2.841µs
//4300-24XF	2.722µs	2.844µs	2.895µs	2.84µs
M4300-24X24F	2.387µs	2.407µs	2.415µs	2.402µs
M4300-48X	2.409µs	2.425µs	2.43µs	2.432µs
И4300-48XF	1.245µs	1.247µs	1.287µs	1.265µs
л4300-96X	1.491µs	1.921µs	2.354µs	2.722µs
//4300-28G, M4300-28G-PoE+	2.74µs	2.71µs	2.732µs	2.706µs
M4300-52G, M4300-52G-PoE+	2.71µs	2.7µs	2.692µs	2.676µs
atency - 1G Fiber	64-byte frames	512-byte frames	1024-byte frames	1518-byte frame
M4300-8X8F	2.622µs	2.543µs	2.538µs	2.557µs
Л4300-16X		-	-	-
И4300-12X12F	2.741µs	2.875µs	2.901µs	2.853µs
Л4300-24X	2.289µs	2.393µs	2.423µs	2.379µs
//4300-24XF	2.333µs	2.403µs	2.427µs	2.383µs
Л4300-24X24F	2.752µs	2.767µs	2.784µs	2.752µs
л4300-48X	2.285µs	2.39µs	2.426µs	2.379µs
л4300-48XF	2.153µs	2.162µs	2.176µs	2.165µs
л4300-96X	TBD	TBD	TBD	TBD
M4300-28G, M4300-28G-PoE+	1.908µs	1.914µs	1.918µs	1.936µs
M4300-52G, M4300-52G-PoE+	1.618µs	1.594µs	1.578µs	1.576µs
atency - 1G Copper	64-byte frames	512-byte frames	1024-byte frames	1518-byte frame
14300-8X8F	2.572µs	2.564µs	2.592µs	2.589µs
л4300-16X	4.479µs	4.309µs	4.298µs	4.432µs
л4300-12X12F	2.751µs	2.848µs	2.941µs	2.868µs
л4300-24X	2.707µs	2.821µs	2.866µs	2.826µs
/4300-24XF	3.805µs	3.774µs	3.822µs	3.795µs
/4300-24X24F	2.772µs	2.79μs	2.814µs	2.784μs
A4300-48X	2.702µs	2.714µs	2.73µs	2.709µs
И4300-48XF	2.83µs	2.82µs	2.822µs	2.802µs
л4300-96X	TBD	TBD	TBD	TBD
44200 20C M4200 20C D F.	3.745µs	3.756µs	3.746µs	3.762µs
л4300-28G, M4300-28G-PoE+ л4300-52G, M4300-52G-PoE+	2.688µs	2.644µs	2.648µs	2.666µs

Deactivated by default

PAGE 36 of 60



F 1: 1	<u> </u>	()		
Forwarding mode	Store-and-			
Addressing	48-bit MAC address			
Address database size (M4300-96X) (M4300-24X24F, M4300-48X, M4300-48XF) (all other models)	256K MAC addresses 128K MAC addresses 16K MAC addresses			
Number of VLANs	4,093 VLANs (802.1Q) simulta 4,093 VLANs - stack mode (except when mixed stacks of			
Number of multicast groups filtered (IGMP)	4K total (2,048 IPv4	and 2,048 IPv6)		
Number of Link Aggregation Groups (LAGs)	128 LAGs with up to 8 ports per group 802.3ad	/ 802.1AX-2008		
Number of hardware queues for QoS (Standalone)	8 que	ues		
Number of hardware queues for QoS (Stack)	7 que:			
Number of Hardware quedes for 203 (Stack)	7 que	ues		
Number of routes (M4300-24X24F, -48X, -48XF, -96X) IPv4 IPv6 (all other models) IPv4 IPv6	12,288 IPv4 Unicast Routes in IPv4 Routing Default SDM Template 4,096 IPv6 Unicast Routes in Dual IPv4 and IPv6 SDM Template 512 IPv4 Unicast Routes in IPv4 Routing Default SDM Template 256 IPv6 Multicast Routes in Dual IPv4 and IPv6 SDM Template	SDM (System Data Management, or switch database) templates allow for granular syste resources distribution depending on IPv4 o IPv6 applications		
Number of static routes IPv4 IPv6	64 64			
RIP application route scaling IPv4	512	2		
OSPF application route scaling (M4300-24X24F, -48X, -48XF, -96X) IPv4 IPv6 (all other models) IPv4 IPv6	12,20 4,09 512 256	6		
Number of IP interfaces (port or VLAN)	128	3		
Jumbo frame support	up to 9KB pa			
Acoustic noise (ANSI-S10.12)	@ 25°C ambient (77°F)			
M4300-8X8F	36.9 dB			
M4300-16X (XSM4316PA version, APS299W PSU)	36.4 dB			
M4300-16X (XSM4316PB version, APS600W PSU)	35 dB			
M4300-10X (X3M43101 B Version, Ar 3000W 130)	36.9 dB			
M4300-24X	37.dB			
M4300-24XF	39.7 dB			
M4300-24X24F	35.8 dB			
M4300-48X	53.6 dB Fan speed control 40.3dB			
M4300-48XF	42.4 dB			
M4300-96X	35.8dB (no PoE); 66.8dB (max PoE)			
M4300-28G	30.3 dB			
M4300-28G-PoE+	39.8 dB			
M4300-52G	31.5 dB			
	20 02			



Heat Dissipation (BTU)	1 PSU	2 PSUs in RPS mode	2 PSUs in EPS mode	2 PSUs in EPS mode with external RPS
M4300-8X8F	185.77 BTU/hr	-	-	-
M4300-16X (APS199W, without PoE)	186 BTU/hr -		-	-
M4300-16X (APS199W PSU, with max PoE 199W)	1,053.43 BTU/hr -		-	-
M4300-16X (APS600W PSU, with max PoE 500W)	2,081.64 BTU/hr	-	-	-
M4300-12X12F	367.75 BTU/hr	-	-	-
M4300-24X	473.9 BTU/hr	-	-	-
M4300-24XF	330.6 BTU/hr	-	-	-
M4300-24X24F	610.39 BTU/hr	610.39 BTU/hr	-	-
M4300-48X	899.9 BTU/hr	899.9 BTU/hr	-	-
M4300-48XF	577.8 BTU/hr	-	-	-
M4300-96X (without PoE)	2145.82 BTU/hr	2145.82 BTU/hr		-
M4300-96X (with max PoE: 1,440W)	-	-	7,605.15 BTU/hr	-
M4300-28G	117.78 BTU/hr	117.78 BTU/hr	-	-
M4300-28G-PoE+ (GSM4328PA version 550W PSU)	1,969.88 BTU/hr	1,963.05 BTU/hr	2,720.96 BTU/hr	-
M4300-28G-PoE+ (GSM4328PB version 1,000W PSU)	2,844.55 BTU/hr	2,842.15 BTU/hr	2,844.55 BTU/hr	-
M4300-52G	161.82 BTU/hr	161.82 BTU/hr	-	-
M4300-52G-PoE+ (GSM4352PA version 550W PSU)	2,079.13 BTU/hr	2,085.95 BTU/hr	2,953.11 BTU/hr	3,123.81 BTU/hr
M4300-52G-PoE+ (GSM4352PB version 1,000W PSU)	3,031.63 BTU/hr	3,079.43 BTU/hr	5,411.19 BTU/hr	5,650.17 BTU/hr
Mean Time Between Failures (MTBF)	@ 25°C	ambient (77°F)	@ 50°C an	nbient (131°F)
M4300-8X8F	196,120 hc	ours (~22.4 years)	123,644 hou	ırs (~14.1 years)
M4300-16X	690,301 hc	ours (~78.8 years)	207,500 hou	ırs (~23.7 years)
M4300-12X12F		ours (~22 years)		ırs (~13.9 years)
M4300-24X		ours (~28.2 years)		ırs (~17.5 years)
M4300-24XF	968,447 hours (~110.6 years)			ırs (~18.2 years)
M4300-24X24F				ırs (~12.8 years)
M4300-96X	133,176 hours (~15.2 years) 519,784 hours (~59.3 years)			ırs (~22.4 years)
M4300-48X		ours (28.4 years)		urs (17.6 years)
M4300-48XF		ours (~75 years)		ırs (~11.7 years)
M4300-28G		ours (~151.7 years)		ırs (~50.7 years)
M4300-28G-PoE+		ours (~135.8 years)		ırs (~56.1 years)
M4300-52G		ours (~66 years)		ırs (~34.4 years)
M4300-52G-PoE+		ours (~76.9 years)		irs (~28.3 years)
2 Services - VLANs	·		,	
IEEE 802.1Q VLAN Tagging	802	1Q-1998	Un to 4.003 VI At	Ns - 802.1Q Tagging
Protocol Based VLANs	002.		es	vs - 002.1Q Tagging
IP subnet			es es	
ARP			es ,	
IPX Subpat based VI ANA			es (es	
Subnet based VLANs			es	
MAC based VLANs			es	butos (internal alat l
Voice VLAN		Yes	or user-maintained) or	bytes (internal databas protocols (SIP, H323 a CCP)
Private Edge VLAN		Y	'es	



Private VLAN		Yes
IEEE 802.1x Guest VLAN RADIUS based VLAN assignment via .1x RADIUS based Filter ID assignment via .1x MAC-based .1x Unauthenticated VLAN	Yes Yes Yes Yes Yes Yes	802.1x-2004 IP phones and PCs can authenticate on the same port but under different VLAN assignmen policies
Double VLAN Tagging Enabling dvlan-tunnel makes interface Global ethertype (TPID) Interface ethertype (TPID) Customer ID using PVID		Yes Yes Yes Yes
GARP with GVRP/GMRP	Yes	Automatic registration for membership in VLANs or in multicast groups
Multiple Registration Protocol (MRP)		Can replace GARP functionality
Multicast VLAN Registration Protocol (MVRP)	Yes	Can replace GARP functionality
MVR (Multicast VLAN registration)		Yes
2 Services - Availability		
IEEE 802.3ad - LAGs LACP LACP LACP automatically reverts to and from Static LAG Static LAGs Local Preference per LAG	Yes Yes Yes Yes Yes	Up to 128 LAGs and up to 8 ports per group
LAG Hashing		Yes
LAG Member Port Flaps Tracking		Yes
LAG Local Preference	Yes	Known unicast traffic egresses only out of local blade LAG interfarce members
Distributed Link Aggregation	Yes	LAGs across the stack
Storm Control	Yes	
IEEE 802.3x (Full Duplex and flow control) Per port Flow Control	Yes Yes	Asymmetric and Symmetric Flow Control
Priority Flow Control (PFC) Standardized by IEEE 802.1Qbb	M4300-12X12F, 24X, 24XF, 24X2- 48XF and 96X only	4F, 48X, Enables Flow Control per traffic class, full- duplex, CLI
UDLD Support (Unidirectional Link Detection) Normal-Mode Aggressive-Mode		Yes Yes Yes
Link Dependency	Yes Allow the link status of s	specified ports to be dependent on the link status of other ports
IEEE 802.1D Spanning Tree Protocol		Yes
IEEE 802.1w Rapid Spanning Tree		Yes
IEEE 802.1s Multiple Spanning Tree		Yes
er VLAN STP (PVSTP) with FastUplink and FastBackbone	Yes (CLI only)	PVST+ interoperability
er VLAN Rapid STP (PVRSTP)	Yes (CLI only)	RPVST+ interoperability
STP Loop Guard		Yes
		Yes
STP Root Guard		
STP Root Guard STP BPDU Guard		Yes



IGMPv2 Snooping Support	Yes
IGMPv3 Snooping Support	Yes
NETGEAR IGMP Plus™ Enhanced Implementation	Yes For automatic multicast across M4300/M4500 (Spine and Leaf) at Layer 2, removing the need for L PIM routing
MLDv1 Snooping Support	Yes
MLDv2 Snooping Support	Yes
Expedited Leave function	Yes
Static L2 Multicast Filtering	Yes
Enable IGMP / MLD Snooping per VLAN	Yes
IGMPv1/v2 Snooping Querier, compatible v3 queries	Yes
MLDv1 Snooping Querier	Yes
IGMP Snooping Enable IGMP Snooping per VLAN Snooping Querier	Yes Yes
MGMD Snooping Control Packet Flooding Flooding to mRouter Ports Remove Flood-All-Unregistered Option	Yes Yes Yes
Multicast VLAN registration (MVR)	Yes
3 Services - Multicast Routing	
IGMP Proxy	Yes
MLD Proxy	Yes
Any Source Multicast (ASM)	Yes
Source Specific Multicast (SSM)	Yes
Multicast streams routing between subnets, VLANs	Yes
Multicast static routes (IPv4, IPv6)	Yes
DVMRP (Distance Vector Multicast Routing Protocol)	Yes
Neighbor discovery	Yes
PIM-DM (Multicast Routing - dense mode)	Yes
PIM-DM (IPv6)	Yes
PIM-SM (Multicast Routing - sparse mode)	Yes
PIM-SM (IPv6)	Yes
PIM multi-hop RP support	Yes
PIM Timer Accuracy	Yes
PIM-SM Unhandled Events	Yes
IPMC replication (hardware support)	Yes
3 Services - DHCP	
DHCP IPv4 / DHCP IPv6 Client	Yes
DHCP IPv4 / DHCP IPv6 Server (Stateless, Stateful)	Yes
DHCP Snooping IPv4 / IPv6	Yes
BootP Relay IPv4 / IPv6	Yes
DHCP Relay IPv4 / IPv6	Yes
DHCP Relay Option 82 circuit-id and remote-id for VLANs	Yes
Multiple Helper IPs	Yes
Auto Install (DHCP options 66, 67, 150 and 55, 125)	Yes



3 Services - Routing	
Static Routing / ECMP Static Routing	IPv4/IPv6
Multiple next hops to a given destination	Yes
Load sharing, Redundancy Default routes	Yes Yes
Static Reject routes	Yes
Port Based Routing	Yes
VLAN Routing	Yes
802.3ad (LAG) for router ports	Yes
VRRP	IPv4
Pingable VRRP interface VRRP Route/Interface Tracking	Yes Yes
Loopback Interfaces	Yes
Tunnel interfaces	IPv4 / IPv6
Configured 6to4 tunnels	Yes
Automatic 6to4 tunnels	Yes
6to4 Border Router	Yes
RIP	IPv4
RIPv1/RIPv2	Yes
Route Redistribution	Enables the exchange of routing informations Yes among different routing protocols operations within a router
OSPF	IPv4/IPv6
OSPFv2 RFC 2328 including older RFC 1583 support	Yes
OSPFv3	Yes
OSPF Not-So-Stubby Area (NSSA) Option	Yes
Forwarding of OSPF Opaque LSAs Passive interface feature	Yes Yes
Static Area Range Costs feature	Yes
OSPF Equal Cost Multipath (ECMP)	Yes
Dynamically learned ECMP routes	Yes
Statically learned ECMP routes	Yes
OSPF Max Metric feature	Yes
Automatic Exiting of Stub Router Mode feature	Yes
Static Area Range Costs feature	Yes
OSPE Classification feature	Yes
OSPF Flood Blocking feature OSPF Transit-Only Network Hiding	Yes Yes
P Multinetting	Yes
CMP throttling	Yes
Router Discovery Protocol	Yes
DNS Client	IPv4/IPv6
P Helper	Yes
Max IP Helper entries	512
P Event Dampening	IPv4/IPv6
Proxy ARP	IPv4/IPv6
CMP	IPv4/IPv6
ICMP redirect detection in hardware	Yes
Policy Based Routing (PBR)	IPv4/IPv6
Based on the size of the packet Based on the Protocol of the payload (Protocol ID	Yes
Based on the Protocol of the payload (Protocol ID field)	Yes
Based on Source MAC address	Yes
Based on Source or Destination IP address	Yes
Based on VLAN tag	Yes
Based on Priority(802.1P priority)	Yes



CDD// L + C+ L LD: D + L		.,			6	
SDP (Industry Standard Discovery Protocol)			es .		Can interoperate with de	vices running C
02.1ab LLDP				Yes		
02.1ab LLDP - MED				Yes		
NMP				V1, V2, V3		
RMON 1,2,3,9				Yes		
Flow			Yes (IPv	4 and IPv6 l	headers)	
ecurity						
Network Storm Protection, DoS						
Broadcast, Unicast, Multicast DoS Protection Denial of Service Protection (control plane) Denial of Service Protection (data plane)		Ye Ye Ye	es		Switch CPU protection Switch Traffic protection	
PoS Attacks Protection	SMA FIR TC	SIPDIP ACDMAC STFRAG PFRAG	UDPPO TCPFLAG TCPOFF: TCPSY	SEQ SET N	L4PORT ICMP ICMPV4 ICMPV6	SYNACK
		CPFLAG CPPORT	TCPSYNI TCPFINUR	GPSH	ICMPFRAG PINGFLOOD	
CPU Rate Limiting	Yes	Applied to IPv4	mı	ulticast enab		
CMP throttling		Yes	Restrict	ICMP, PING	traffic for ICMP-based DoS	attacks
Management						
Management ACL (MACAL) Max Rules		Ye 6			Protects management C the LAI	
Out of band Management		Ye	es		In-band management ca entirely when out-of-band network	
Radius accounting		Ye	es		RFC 2565 and RFC 2866	
ACACS+				Yes		
Malicious Code Detection		Ye	es		Software image files and with digital signatures	Configuration fi
Network Traffic						
Access Control Lists (ACLs)		L2 / L	3 / L4		MAC, IPv4, IPv6, TCP, UDF)
ime-based ACLs				Yes		
rotocol-based ACLs				Yes		
ACL over VLANs				Yes		
Dynamic ACLs				Yes		
EEE 802.1x Radius Port Access Authentication		Ye	es		Up to 48 clients (802.1x) ported, including the authusers domain	
02.1x MAC Address Authentication Bypass (MAB)		Ye	es .		Supplemental authenticate for non-802.1x devices, be address only	
Network Authentication Successive Tiering		Ye	es		Dot1x-> MAP -> Captive I authentication methods bured time-outs	Portal successive pased on config
Port Security				Yes		
ort security					ID 4 / ID /	
P Source Guard		Ye	es		IPv4 / IPv6	
,		Ye Ye			IPv4 / IPv6	



MAC Filtering	Yes
Port MAC Locking	Yes
Private Edge VLAN	A protected port doesn't forward any traffic Yes (unicast, multicast, or broadcast) to any other protected port - same switch
Private VLANs	Scales Private Edge VLANs by providing Yes Layer 2 isolation between ports across switches in same Layer 2 network
Quality of Service (QoS) - Summary	
Access Lists L2 MAC, L3 IP and L4 Port ACLs Ingress Egress 802.3ad (LAG) for ACL assignment	Yes Yes Yes Yes Yes Yes
Binding ACLs to VLANs ACL Logging Support for IPv6 fields	Yes Yes Yes
DiffServ QoS Edge Node applicability Interior Node applicability 802.3ad (LAG) for service interface Support for IPv6 fields Ingress/Egress	Yes Yes Yes Yes Yes Yes Yes Yes
IEEE 802.1p COS 802.3ad (LAG) for COS configuration WRED (Weighted Deficit Round Robin) Strict Priority queue technology	Yes Yes Yes Yes
Single Rate Policing Committed Information Rate Committed Burst Size Excessive Burst Size DiffServ feature applied to class maps	Yes (CLI only) Yes Yes Yes Yes Yes Yes Yes
Auto-VoIP	Yes, based on protocols (SIP, H323 and SCCP) or on OUI bytes (default database and user-based OUIs) in the phone source MAC address
iSCSI Flow Acceleration Dot1p Marking IP DSCP Marking	Yes Yes Yes
QoS - ACL Feature Support	
ACL Support (general, includes IP ACLs) MAC ACL Support IP Rule Match Fields:	Yes Yes
Destination IP Destination IPv6 IP Destination L4 Port Every Packet IP DSCP	Inbound/Outbound Inbound/Outbound Inbound/Outbound Inbound/Outbound Inbound/Outbound
IP Precedence IP TOS	Inbound/Outbound Inbound/Outbound





Inbound/Outbound Inbound/Outbound Inbound/Outbound Inbound Inbound Inbound/Outbound Inbound/Outbound Inbound/Outbound
Inbound/Outbound Inbound/Outbound Inbound/Outbound Inbound/Outbound Inbound/Outbound Inbound/Outbound Inbound/Outbound Inbound/Outbound
Inbound Inbound/Outbound Inbound Inbound Inbound Inbound
Yes
Yes
Yes
Inbound Inbound/Outbound
Inbound/Out Inbound/Out Inbound/Out



Policy	
Out Class Unrestricted	Yes
Policy Attributes Inbound Assign Queue Drop Mark COS Mark COS-AS-COS2 Mark COS2 (Secondary COS) Mark IP DSCP Mark IP Precedence Mirror (to supported interface types only) Police Simple Police Single-Rate Police Two-Rate Police Color Aware Mode Redirect (to supported interface types only)	Yes
Policy Attributes Outbound Drop Mark COS Mark IP DSCP Mark IP Precedence Mirror (to supported interface types only) Police Simple Police Single-Rate Police Two-Rate Police Color Aware Mode Redirect (to supported interface types only)	Yes
Service Interface Inbound Slot.Port configurable Inbound 'All' Ports configurable Outbound Slot.Port configurable Outbound 'All' Ports configurable Supports LAG interfaces Mixed L2/IPv4 match criteria, inbound Mixed IPv4/IPv6 match criteria, inbound Mixed IPv4/IPv6 match criteria, outbound	Yes
PHB Support EF AF4x AF3x AF2x AF1x CS	Yes Yes Yes Yes Yes Yes Yes
Statistics Policy Instance Offered Discarded	packets packets
QoS - COS Feature Support	
COS Support Supports LAG interfaces	Yes Yes
COS Mapping Config Configurable per-interface IP DSCP Mapping	Yes Yes



COS Queue Config		
Queue Parms configurable per-interface		Yes
Drop Parms configurable per-interface		Yes
Interface Traffic Shaping (for whole egress interface) Minimum Bandwidth		Yes Yes
Weighted Deficit Round Robin (WDRR) Support		Yes
Maximum Queue Weight		127
WRED Support		Yes
PTP - PTPv2 Feature Support PTPv2	All M4200 and delegate 40 and the 100 and delegate	4200 24V24E M4200 40V M4200 40VE)
IEEE 1588 PTPv2 Section 10 and 11.5	All M4300 models, except 48-port 10G models (M	4300-24X24F, M4300-46X, M4300-46XF)
IEEE 1388 F1FV2 Section 10 and 11.5	Yes Transparent Clack (TC) End to End implementation	considering the residence time of PTPv2 packets from
Implementation	ingress to egress	considering the residence time of Fit v2 packets from
Limitations	Standalone mode, or Stack Master only. On M4301 supported between port 1 and port 24, and betwee but not processed (no PTPv1 support).	0-52G and M4300-52G-PoE+ models, PTPv2 is een port 25 and port 48. PTPv1 packets are forwarded
Method	Residence time of the PPTPv2 packet at the egress	s port level
PTPv2 packet fields that are updated	The "Sync & Delay_Req" field of passing/egressing in the switch	g out PTPv2 packets is updated with the residence time
PTPv2 packet fields that are NOT updated	Other fields in PTPv2 packets ("Announce", "Delay updated	r_Resp", "Pdelay_Req" and "Pdelay_Resp") are not
Functional Summary - IETF RFC Standards and IEEE Netwo	rk Protocols	
Core Management		
RFC 854 – Telnet	RFC 3414 – User-Based Security Model	
RFC 855 – Telnet option specifications RFC 3415 – View-based Access Control Model		
RFC 1155 – SMI v1 RFC 3416 – Version 2 of SNMP Protocol Operation:		ns
RFC 1157 – SNMP	RFC 3417 – Transport Mappings	
RFC 1212 – Concise MIB definitions	RFC 1212 – Concise MIB definitions RFC 3418 – Management Information Base (MIB) for	
RFC 1867 – HTML/2.0 forms with file upload extensions	Configurable Management VLAN	
RFC 1901 – Community-based SNMP v2		SSL 3.0 and TLS 1.2
RFC 1908 – Coexistence between SNMP v1 and SNMP v2 $$		- RFC 2246 – The TLS protocol, version 1.0
RFC 2068 – HTTP/1.1 protocol as updated by draft-ietf-http	p-v11-spec-rev-03	- RFC 2346 – AES cipher suites for Transport layer security
RFC 2271 – SNMP framework MIB		- RFC 2818 - HTTP over TLS SSH 2.0
RFC 2295 – Transparent content negotiation		- RFC 4253 – SSH transport layer protocol
RFC 2296 – Remote variant selection; RSVA/1.0 state management cookies – draft-ietf-http-state-mgmt-05		- RFC 4252 – SSH authentication protocol
RFC 2576 – Coexistence between SNMP v1, v2, and v3		- RFC 4254 – SSH connection protocol
RFC 2578 – SMI v2		- RFC 4251 – SSH protocol architecture
RFC 2579 – Textual conventions for SMI v2		- RFC 4716 – SECSH public key file format
RFC 2580 – Conformance statements for SMI v2		- RFC 4419 – Diffie-Hellman group exchange for the SSH transport layer protocol
RFC 3410 – Introduction and Applicability Statements for In	nternet Standard Management Framework	ioi die 3311 dansportrayer protocor
RFC 3411 – An Architecture for Describing SNMP Manager	ment Frameworks	HTML 4.0 specification, December 1997
RFC 3412 – Message Processing & Dispatching		Java Script™ 1.3
RFC 3413 – SNMP Applications		



Advanced Management	
Industry-standard CLI with the following features: - Scripting capability - Command completion - Context-sensitive help	Optional user password encryption Multisession Telnet server Auto Image Upgrade
Core Switching	
IEEE 802.1AB – Link level discovery protocol	IEEE 802.3ba – 40GbE (M4300-96X)
IEEE 802.1D – Spanning tree	IEEE 802.3ad – Link aggregation
IEEE 802.1p – Ethernet priority with user provisioning and mapping	IEEE 802.3ae – 10 GbE
IEEE 802.1Q – Virtual LANs w/ port-based VLANs	IEEE 802.3af – Power over Ethernet
IEEE 802.1S – Multiple spanning tree compatibility	IEEE 802.3at – Power over Ethernet Plus
IEEE 802.1v – Protocol-based VLANs	IEEE 802.3x – Flow control
IEEE 802.1W – Rapid spanning tree	ANSI/TIA-1057 – LLDP-MED
iEEE 802.1AB – LLDP	GARP – Generic Attribute Registration Protocol: clause 12, 802.1D-2004
IEEE 802.1X – Port-based authentication	GMRP – Dynamic L2 multicast registration: clause 10, 802.1D-2004
IEEE 802.3 – 10Base-T	GVRP – Dynamic VLAN registration: clause 11.2, 802.1Q-2003
IEEE 802.3u – 100Base-T	RFC 4541 – IGMP snooping and MLD snooping
IEEE 802.3bz-2016 – 2.5G and 5GBASE-T (M4300-96X)	RFC 5171 – UniDirectional Link Detection (UDLD) Protocol
Additional Layer 2 Functionality	
Broadcast storm recovery	IGMP and MLD snooping querier
Double VLAN/VMAN tagging	Port MAC locking
DHCP Snooping	MAC-based VLANs
Dynamic ARP inspection	IP source guard
Independent VLAN Learning (IVL) support	IP subnet-based VLANs
IPv6 classification APIs	Voice VLANs
Jumbo Ethernet frames	Protected ports
Port mirroring	IGMP snooping
Static MAC filtering	Green Ethernet power savings mode
System Facilities	
Event and error logging facility	RFC 2030 – Simple Network Time Protocol (SNTP) V4 for IPv4, IPv6, and OSI
Runtime and configuration download capability	RFC 2131 – DHCP Client/Server
PING utility	RFC 2132 – DHCP options and BOOTP vendor extensions
XMODEM	RFC 2865 – RADIUS client
RFC 768 – UDP	RFC 2866 – RADIUS accounting



RFC 783 – TFTP	RFC 2868 – RADIUS attributes for tunnel protocol support
RFC 791 – IP	RFC 2869 – RADIUS extensions
RFC 792 – ICMP	RFC 28869bis – RADIUS support for Extensible Authentication Protocol (EAP)
RFC 793 – TCP	RFC 5176 – RADIUS Change of Auth
RFC 826 - ARP	RFC 3164 – The BSD syslog protocol with RFC 5424 update
RFC 951 – BOOTP	RFC 3580 – 802.1X RADIUS usage guidelines
RFC 1321 – Message digest algorithm	Power Source Equipment (PSE) IEEE 802.af Powered Ethernet (DTE Power via MDI) standard
RFC 1534 – Interoperability between BOOTP and DHCP	
Core Routing	
RFC 826 – Ethernet ARP	RFC 2328 – OSPFv2
RFC 894 – Transmission of IP datagrams over Ethernet networks	RFC 2385–Protection of BGP Sessions via the TCP MD5 Signature Option
RFC 896 – Congestion control in IP/TCP networks	RFC 2453 – RIP v2
RFC 1027 – Using ARP to implement transparent subnet gateways (Proxy ARP)	RFC 3021 – Using 31-Bit Prefixes on Point-to-Point Links
RFC 1256 – ICMP router discovery messages	RFC 3046 – DHCP/BOOTP relay
RFC 1321 – Message digest algorithm	RFC 3101 – The OSPF "Not So Stubby Area" (NSSA) option
RFC 1519 – CIDR	RFC 3768 – Virtual Router Redundancy Protocol (VRRP)
RFC 1765 – OSPF database overflow	RFC 3623–Graceful OSPF Restart
RFC 1812 – Requirements for IPv4 routers	Route redistribution across RIP, BGP, and OSPF
RFC 2082 – RIP-2 MD5 authentication	VLAN routing
RFC 2131 – DHCP relay	VEAN Touting
Quality of Service - DiffServ	
RFC 2474 – Definition of the differentiated services field (DS Field) in IPv4/IPv6 headers	RFC 2697 – A Single Rate Three Color Marker
RFC 2475 – An architecture for differentiated services	RFC 3246 – An expedited forwarding PHB (Per-Hop Behavior)
RFC 2597 – Assured forwarding PHB group	RFC 3260 – New terminology and clarifications for DiffServ
Quality of Service - Access Control Lists (ACLs)	
Permit/deny actions for inbound or outbound IP traffic classification based on: Type of service (ToS) or differentiated services (DS) DSCP field Source IP address Destination IP address TCP/UDP source port TCP/UDP destination port IPv6 flow label IP protocol number	Permit/deny actions for inbound or outbound Layer 2 traffic classification based on: - Source MAC address - Destination MAC address - EtherType - VLAN identifier value or range (outer and/or inner VLAN tag) - 802.1p user priority (outer and/or inner VLAN tag) Optional rule attributes: - Assign matching traffic flow to a specific queue - Redirect or mirror (flow-based mirroring) matching traffic flow to a specific port



Quality of Samina Class of Samina (Cas)	
Quality of Service - Class of Service (CoS) Direct user configuration of the following:	Auto VoIP
 IP DSCP to traffic class mapping IP precedence to traffic class mapping 	
 Interface trust mode: 802.1p, IP Precedence, IP DSCP, or untrusted 	
Interface traffic shaping rate Minimum and maximum bandwidth per queue	
 Strict priority versus weighted (WRR/WDRR/WFQ) scheduling per queue 	
- Tail drop versus Weighted Random Early Detection (WRED) queue depth management	
Core Multicast	
RFC 1112 – Host extensions for IP multicasting	RFC3973 – PIM-DM
RFC 2236 – IGMP v2	RFC4601 – PIM-SM
RFC 2710 – MLDv1	Draft-ietf-idmr-dvmrp-v3-10 – DVMRP
RFC 2365 – Administratively scoped boundaries	$Draft-ietf-magma-igmp-proxy-06.txt-IGMP/MLD-based\ multicast\ forwarding\ (IGMP/MLD\ proxying)$
RFC 3376 – IGMPv3	$Draft-ietf-magma-igmpv3-and-routing-05.txt-IGMPv3\ and\ multicast\ routing\ protocol\ interaction$
RFC3810 – MLDv2	Static RP configuration
Core IPv6 Routing	
RFC 1981 – Path MTU for IPv6	RFC 3513 – Addressing architecture for IPv6
RFC 2373 – IPv6 addressing	RFC 3542 – Advanced sockets API for IPv6
RFC 2460 – IPv6 protocol specification	RFC 3587 – IPv6 global unicast address format
RFC 2461 – Neighbor discovery	RFC 3736 – Stateless DHCPv6
RFC 2462 – Stateless autoconfiguration	RFC 4213 – Basic transition mechanisms for IPv6
RFC 2464 – IPv6 over Ethernet	RFC 4291 – Addressing architecture for IPv6
RFC 2711 – IPv6 router alert	RFC 4443 – Internet Control Message Protocol (ICMPv6) for the IPv6 Specification
RFC 3056–Connection of IPv6 Domains via IPv4 Clouds	RFC 5340–OSPF for IPv6
RFC 3315 –Dynamic Host Configuration Protocol for IPv6 (DHCPv6)	RFC 5187 –OSPFv3 Graceful Restart
RFC 3484 – Default address selection for IPv6	RFC 6164 – Using 127-Bit IPv6 Prefixes on Inter-Router Links
RFC 3493 – Basic socket interface for IPv6	RFC 6583 – Operational Neighbor Discovery Problems
Supported MIBs	
Base Package MIBs MIBs ca	n be dowloaded here: http://www.netgear.com/support/product/M4300-8X8F?cid=#download
ANSI/TIA-1057 – LLDP-EXT-MED-MIB	RFC 2674 – Q-BRIDGE-MIB
DIFFSERV DSCP TC (Draft – no RFC)	RFC 2677 – IANA Address Family Numbers MIB
DNS-RESOLVER-MIB (IETF DNS Working Group)	RFC 2819 – RMON MIB
DNS-SERVER-MIB (IETF DNS Working Group)	RFC 2925 – DISMAN-PING-MIB and DISMAN-TRACEROUTE-MIB
GreenEthernet Private MIB	RFC 3273 – RMON MIB for High Capacity Networks
IANA-ADDRESS-FAMILY-NUMBERS-MIB (IANA (3/2002)	RFC 3411 – SNMP Management Frameworks MIB
, , , , , , , , , , , , , , , , , , , ,	



IEEE 802.1AB-2005 – LLDP-EXT-DOT3-MIB	RFC 3412 – SNMP-MPD-MIB
POWER ETHERNET MIB (Draft – no RFC)	RFC 3413 – SNMP-NOTIFICATION-MIB
RFC 1155 – SMI-MIB	RFC 3413 – SNMP-PROXY-MIB (initial revision published as RFC 2273)
RFC 1450 – SNMPV2-MIB	RFC 3413 – SNMP-TARGET-MIB (initial revision published as RFC 2273)
RFC 2273 – SNMP Notification MIB, SNMP Target MIB	RFC 3414 – User-based Security Model for SNMPv3 MIB
RFC 2392 – IANA RTPROTO-MIB	RFC 3415 – View-based Access Control Model for SNMP MIB
RFC 2572 – SNMP Message Processing and Dispatching MIB	RFC 3417 – SNMPV2-TM
RFC 2574 – User-based Security Model for SNMPv3 MIB	RFC 3418 – SNMPv2 MIB
RFC 2575 – View-based Access Control Model for SNMP MIB	RFC 3434 – RMON MIB Extensions for High Capacity Alarms
RFC 2576 – SNMP Community MIB	RFC 3584 – SNMP Community MIB
RFC 2578 – SNMPV2-SMI	RFC 3621 – POWER-ETHERNET-MIB
RFC 2579 – SNMPV2-TC	SNMP-RESEARCH-MIB— SNMP research MIB definitions
RFC 2580– SNMPV2-CONF	SR-AGENT-INFO-MIB- SNMP research MIB definitions
RFC 2613 – SMON-MIB	USM-TARGET-TAG-MIB – SNMP research MIB definitions
Switching Package MIBs	
RFC 1213 – MIB-II	RFC 2011 – SNMPv2 Management Information Base
ANSI/TIA 1057 – LLDP-MED MIB	RFC 2213 – Integrated Services MIB
FASTPATH Enterprise MIBs supporting switching features	RFC 2233 – IF-MIB
FASTPATH-MMRP-MIB – MMRP private MIB for IEEE 802.1Q devices	RFC 2233 – The Interfaces Group MIB using SMI v2
FASTPATH-MSRP-MIB – MSRP private MIB for IEEE 802.1Q devices	RFC 2674 – VLAN and Ethernet Priority MIB (P-Bridge MIB)
FASTPATH-MVRP-MIB – MVRP private MIB for IEEE 802.1Q devices	RFC 2737 – Entity MIB (Version 2)
IANAifType-MIB – IANAifType Textual Convention	RFC 2819 – RMON Groups 1,2,3, & 9
IEEE 802.1AB – LLDP MIB	RFC 2863 – Interfaces Group MIB
IEEE 802.3AD MIB (IEEE8021-AD-MIB)	RFC 3291 – INET Address MIB
IEEE Draft P802.1AS/D7.0 (IEEE8021-AS-MIB)	RFC 3291 – Textual Conventions for Internet Network Addresses
IEEE LAG-MIB – Link Aggregation module for managing IEEE 802.3ad	RFC 3621 – Power Ethernet MIB
LLDP-EXT-DOT3-MIB (part of IEEE Std 802.1AB)	RFC 3635 – Etherlike MIB
LLDP-MIB (part of IEEE Std 802.1AB)	RFC 3636 – IEEE 802.3 Medium Attachment Units (MAUs) MIB
Private MIB for 802.1Qat, 802.1Qav Configuration	RFC 4022 – Management Information Base for the Transmission Control Protocol (TCP)
RFC 1493 – Bridge MIB	RFC 4113 – Management Information Base for the User Datagram Protocol (UDP)
RFC 1643 – Definitions of managed objects for the Ethernet-like interface types	RFC 4444 – IS-IS MIB
Routing Package MIBs	
FASTPATH Enterprise MIBs supporting routing features	RFC 2096 – IP Forwarding Table MIB
IANA-Address-Family-Numbers-MIB	RFC 2668 – IEEE 802.3 Medium Attachment Units (MAUs) MIB



RFC 1724 – RIP v2 MIB Extension	RFC 2787 –	VRRP MIB	
RFC 1850 – OSPF MIB			
IPv6 Management MIBs			
RFC 3419 – TRANSPORT-ADDRESS-MIB	IPv6-MIB (d	roft)	
IPv6-ICMP-MIB (draft)	ii vo-iviib (a	iait	
IPv6 Routing MIBs			
RFC 2465 – IPv6 MIB	RFC 2466 –	ICMPv6 MIB	
QoS Package MIB			
RFC 3289 – DIFFSERV-MIB & DIFFSERV-DCSP-TC MIBs	Private MIBs	s for full configuration of DiffServ, ACL	, and CoS functionality
Security MIB			
RFC 2618 – RADIUS Authentication Client MIB	IEEE8021-P.	AE-MIB – The Port Access Entity mod	ule for managing IEEE 802.1X
RFC 2620 – RADIUS Accounting MIB	IEEE 802.1X	(MIB (IEEE 8021-PAE-MIB 2004 Revisi	on)
Multicast Package MIBs			
RFC 2932 – IPv4 Multicast Routing MIB (for DVMRPv4 and PIMDMv4)	draft-ietf-id	mr-dvmrp-mib-11.txt – DVMRP MIB	
RFC 5060 – PIM-SM and PIM-DM MIB for IPv4 and IPv6	draft-ietf-ma	agma-mgmd-mib-05.txt – Multicast G	roup Membership Discovery MIB (both IGMP and MLD)
RFC 5240 – BSR Protocol MIB	FASTPATH Enterprise MIBs supporting multicast features		eatures
f lanagement			
Password management			Yes
Configurable Management VLAN			Yes
Out-of-band Management	Yes		In-band management can be shut down using Management ACLs when separate management network
Auto Install (BOOTP and DHCP options 66, 67, 150 and 55, 125)	Yes		Scalable deployment process (firmware, config)
Admin access control via Radius and TACACS+	Yes		Policies, Enable
Industry standard CLI (IS-CLI)	Yes		Command Line interface
CLI commands logged to a Syslog server	Yes		
Web-based graphical user interface (GUI)	Yes		Fully functional GUI (exceptions are noted below:)
Features without Web GUI support PFC (Priority Flow Control) PV(R)STP Authorization List Control Plane ACL UDLD Policy Based Routing LLPF QoS Policy for Single Rate	CLI only CLI only CLI only CLI only CLI only	PFC only supported on M4300-12X	12F, 24X, 24X24F, 48X and 96X
DHCPv6 Snooping IPv6 DHCP Relay eMail Alerting MMRP	CLI only		



IPv6 management	Yes
Dual Software (firmware) image	Yes Allows non disruptive firmware upgrade process
Editable Configuration file	Yes Text-based (CLI commands) configuration file
Non disruptive Config Management	With new startup configuration file, the switch Yes gracefully resolves any differences with the running config
IS-CLI Scripting	Yes
Port descriptions	Yes
SNTP client over UDP port 123	Yes Provides synchronized network timestamp either in broadcast or unicast mode
XMODEM	Yes
SNMP v1/v2	Yes
SNMP v3 with multiple IP addresses	Yes
RMON 1,2,3,9 Max History entries Max buckets per History entry Max Alarm entries Max Event entries Max Log entries per Event entry	Yes 3 * (number of ports in the chassis + LAG + 10) 10 3 * (number of ports in the chassis + LAG + 10) 3 * (number of ports in the chassis + LAG + 10) 10
Port Mirroring Number of monitor sessions Tx/Rx Many to One Port Mirroring LAG supported as source ports Max source ports in a session	Yes 1 (multiple sessions are configurable) Yes Yes Yes Total switch port count
Remote Port Mirroring (RSPAN)	Yes When a particular session is enabled, any traffic entering or leaving the source ports of that session is copied (mirrored) onto a Remote Switched Port Analyzer (RSPAN) VLAN
Flow based mirroring	Yes
Cable Test utility	Yes CLI, Web GUI
Outbound Telnet	Yes
SSHv2 SSH Session Configuration	Yes Secure Shell version 2 (OpenSSH 7.5p1) Yes
SSL v3 and TLS v1.2 for HTTPS web-based access	Yes (Open SSL 1.0.2o)
2048-bit RSA key pairs	Yes For SSLv3 and SSHv2
SHA2-256 and SHA2-512 cryptographic hash functions	Yes For SSLv3 and SSHv2
File transfers (uploads, downloads)	TFTP/HTTP
Secured protocols for file transfers	SCP / SFTP / HTTPS
HTTP Max Sessions	16
SSL/HTTPS Max Sessions	16
HTTP Download (firmware)	Yes
Email Alerting	Yes (CLI only)
Syslog (RFC 3164) (RFC 5424)	Yes, forwarding messages via UDP using the Syslog protocol to one or more collectors or relays
Persistent log supported	Yes



User ID configuration	Yes		
Max number of configured users	6		
Support multiple READWRITE Users	Yes		
Max number of IAS users (internal user database)	100		
Authentication login lists	Yes		
Authentication Enable lists	Yes		
Authentication HTTP lists	Yes		
Authentication HTTPS lists	Yes		
Authentication Dot1x lists	Yes		
Accounting Exec lists	Yes		
Accounting Commands lists	Yes		
Login History	50		
14300 series - Platform Constants			
Maximum number of remote Telnet connections	5		
Maximum number of remote SSH connections	5		
Number of MAC Addresses	256K (M4300-96X)	128K (M4300-24X24F, M4300-48X, M4300-48XF	16K (all other model
Number of VLANs	4,093 VLANs (802.1Q) 4,093 VLANs - stack m only)	simultaneously - standalone mode ode (except when mixed stacks of M4300-96X with	other models - 1,024 VLAN
VLAN ID Range	1 - 4093		
Number of 802.1p Traffic Classes	8 classes (standalone)	7 classes (stack)	
EEE 802.1x Number of .1x clients per port	48		
Number of LAGs	128 LAGs with up to 8	ports per group	
Maximum multiple spanning tree instances (MSTP)	32		
Maximum per VLAN spanning tree instances (PVST)	32		
MAC based VLANS Number supported	Yes 256		
Number of network buffers	246		
Number of log messages buffered	200		
Static filter entries			
Unicast MAC and source port	20		
Multicast MAC and source port	20		
Multicast MAC and destination port (only)	2,048		
Subnet based VLANs	Yes 128		
Number supported	V		
Number supported Protocol Based VLANs	Yes		
	128		
Protocol Based VLANs			
Protocol Based VLANs Max number of groups	128		
Protocol Based VLANs Max number of groups Max protocols	128 16		





Number of DHCP snooping bindings	32K
Number of DHCPv6 snooping bindings	32K
Number of DHCP snooping static entries	1024
LLDP-MED number of remote nodes LLDP Remote Management address buffers LLDP Unknown TLV address buffers LLDP Organisationally Defined Large TLV buffers LLDP Organisationally Defined Small TLV buffers	2 x Total stack port count 2 x Total stack port count 100 Total stack port count 12 x Total stack port count
Port MAC Locking Dynamic addresses per port Static addresses per port	Yes 4096 48
sFlow Number of samplers Number of pollers Number of receivers Radius Max Authentication servers	Total stack port count Total stack port count 8
Max Accounting servers	32
Number of Routes (v4/v6) IPv4 only SDM build IPv4/IPv6 SDM build IPv4 routes IPv6 routes RIP application route scaling	12K (M4300-24X24F, -48X, -48XF, 96X) 512 (all other models) SDM (System Data Management, or switch database) 8K (M4300-24X24F, -48X, -48XF, 96X) 512 (all other models) 4K (M4300-24X24F, -48X, -48XF, 96X) 256 (all other models)
OSPF application route scaling	512
Number of routing interfaces (including port/vlan)	12K (M4300-24X24F, -48X, -48XF, 96X) 512 (all other models) 128
Number of static routes (v4/v6)	64/64
OSPF OSPFv2 max neighbors OSPFv3 max neighbors OSPFv3 max neighbors per interface	400 400 100
Tunnels Number of configured v6-over-v4 tunnels Number of automatic (6to4) tunnels Number of 6to4 next hops	8 1 16
DHCP Server Max number of pools Total max leases	256 2K
DNS Client Concurrent requests Name server entries Seach list entries Static host entries Cache entries Domain search list entries	16 8 6 64 128 32
DHCPv6 Server Max number of pools DNS domain names within a pool DNS server addresses within a pool Delegated prefix definitions within a pool	16 5 8



Number of Host Entries (ARP/NDP) IPv4 only SDM build IPv4/IPv6 SDM build (v4/v6) Static v4 ARP Entries	8192 (M4300-24X24F, -48X, 96X) 888 (all other models) SDM (System Data Management, or switch database) 6144 / 2560 (M4300-24X24F, -48X, 96X) 760 / 128 (all other models) 128
Number of ECMP Next Hops per Route	16 (M4300-24X24F, -48X, -48XF, 96X) 4 (all other models)
Number of ECMP groups	256 (M4300-24X24F, -48X, -48XF, 96X) 128 (all other models)
Total ECMP nexthops in Hardware	4,096 (M4300-24X24F, -48X, -48XF, 96X) 2,048 (all other models)
Maximum MFDB entries Native SDM template Mixed Stacking mode template	2K (M4300-24X24F, -48X, -48XF, 96X) 1K (all other models) SDM (System Data Management, or switch database) 1K (M4300-24X24F, -48X, -48XF, 96X) 1K (all other models)
IGMPv3 / MLDv2 Snooping Limits IGMPv3/MLDv2 HW entries when IP Multicast present	512/512 (M4300-24X24F, -48X, -48XF, 96X) 64/32 (all other models)
IP Multicast Number of IPv4/IPv6 Multicast Forwarding Entries IGMP Group Memberships per system IPv4 Multicast routes (IPv4 only) DVMRP Neighbors PIM-DM Neighbors PIM-SM Neighbors PIM-SM Static RP Entries PIM-SM Candidate RP Group Range Entries PIM-SM SSM Range Entries IGMP Sources processed per group per message ACL Limits Maximum Number of ACLs (any type) Maximum Number Configurable Rules per List Maximum ACL Rules per Interface and Direction Maximum ACL Rules (system-wide)	1,024/512 (M4300-24X24F, -48X, -48XF, 96X) 96/32 (all other models) 2K (IPv4) and 2K (IPv6) 1.5K (M4300-24X24F, -48X, -48XF, 96X) 128 (all other models) 256 256 256 5 20 5 73 100 1,023 ingress / 511 ingress 1,023 ingress / 509 egress 16K
Maximum ACL Logging Rules (system-wide) COS Device Characteristics Configurable Queues per Port Configurable Drop Precedence Levels	8 queues (standalone) 7 queues (stack)
DiffServ Device Limits Number of Queues Requires TLV to contain all policy instances combined Max Rules per Class Max Instances per Policy Max Attributes per Instance Max Service Interfaces Max Table Entries Class Table Class Rule Table Policy Table Policy Instance Table Policy Attribute Table Max Nested Class Chain Rule Count	8 queues (standalone) 7 queues (stack) Yes 13 28 3 116 32 416 64 1,792 5,376 26
AutoVoIP number of voice calls	20
iSCSI Flow Acceleration Max Monitored TCP Ports/IP Addresses Max Sessions Max Connections	16 192 192



Per port	Speed, Link, Activity		
Per device (half-width models)	Power, Fan, Stack Maste	er, Stack ID	
Per device (full width models)	Power 1, Power 2, Fan, S	Stack Master, Stack ID	
Physical Specifications			
Dimensions M4300-8X8F, -16X, -12X12F, -24X, -24XF M4300-24X24F, M4300-48X, M4300-48X M4300-96X M4300-28G, M4300-28G-PoE+, M4300-52G M4300-52G-PoE+	Width: 17.32 inches (44 Width: 17.32 inches (44 Width: 17.32 inches (44	2 cm) (half-width); Height: 1U - 1.73 ind cm); Height: 1U - 1.73 inches (4.4 cr cm); Height: 2U - 3.47 inches (8.8 cr cm); Height: 1U - 1.73 inches (4.4 cr cm); Height: 1U - 1.73 inches (4.4 cr	n); Depth: 21.08 inches (53.5 cm) n); Depth: 12.2 inches (31 cm)
Weight M4300-8X8F M4300-16X M4300-12X12F M4300-24X M4300-24XF M4300-24XE M4300-48X M4300-48X M4300-96X (XSM4396K0 empty version) M4300-96X (XSM4396K1 starter kit) M4300-28G M4300-28G-PoE+ (GSM4328PA version 550W PSU) M4300-52G M4300-52G-PoE+ (GSM4352PA version 550W PSU) M4300-52G-PoE+ (GSM4352PA version 550W PSU)	7.31 lb (3.32 kg) 7.11 lb (3.22 kg) 8.14 lb (3.69 kg) 9.12 lb (4.14 kg) 7.85 lb (3.56 kg) 13.48 lb (6.12 kg) 14.44 lb (6.55 kg) 12.92 lb (5.86 kg) 25.90 lb (11.76 kg) 35.86 lb (16.28 kg) 9.94 lb (4.51 kg) 11.21 lb (5.09 kg) 11.47 lb (5.20 kg) 10.81 lb (4.91 kg) 14.44 lb (6.55 kg)	APM408C: 0.81 lb (0.37 kg) APM408P: 0.95 lb (0.43 kg)	APM408F: 0.67 lb (0.30 kg) APM402XL: 0.66 lb (0.30 kg)

49W max M4300-8X8F 49W max M4300-16X (APS199W, without PoE) 308.7W max M4300-16X (APS199W PSU, with max PoE 199W) 610W max M4300-16X (APS600W PSU, with max PoE 500W) 97W max M4300-12X12F 125W max M4300-24X 87.2W max M4300-24XF 161W max M4300-24X24F M4300-48X 237.2W max 152.4W max M4300-48XF 566W max M4300-96X (without PoE) 2,006W max M4300-96X (with max PoE: 1,440W) M4300-28G

M4300-28G-PoE+ (GSM4328PA version 550W PSU) M4300-28G-PoE+ (GSM4328PB version 1,000W PSU) M4300-52G

M4300-52G-PoE+ (GSM4352PA version 550W PSU)

M4300-52G-PoE+ (GSM4352PB version 1,000W PSU)

237.2W max
152.4W max
566W max
2,006W max
34.5W max
577W (1 PSU); 575W (2 PSUs in RPS mode); 797W (2 PSUs in EPS share mode) max
833.2W (1 PSU); 832.5W (2 PSUs in RPS mode); 833.2W (2 PSUs in EPS share mode) max

47.4W max 609W (1 PSU); 611W (2 PSUs in RPS mode); 865W (2 PSUs in EPS share mode); 915W (2 PSUs in EPS

888W (1 PSU); 902W (2 PSUs in RPS mode); 1,585W (2 PSUs in EPS share mode); 1,655W (2 PSUs in EPS share mode with external RPS) max

Environmental Specifications

Operating:

Temperature 32° to 122°F (0° to 50°C)

Humidity 90% maximum relative humidity, non-condensing

Altitude 10,000 ft (3,000 m) maximum

share mode with external RPS) max



Storage:	
Temperature Humidity Altitude	- 4° to 158°F (-20° to 70°C) 95% maximum relative humidity, non-condensing 10,000 ft (3,000 m) maximum
Electromagnetic Emissions and Immunity	
Certifications	CE: EN 55032:2012+AC:2013/CISPR 32:2012, EN 61000-3-2:2014, Class A, EN 61000-3-3:2013, EN 55024:2010 VCCI: VCCI-CISPR 32:2016, Class A RCM: AS/NZS CISPR 32:2013 Class A CCC: GB4943.1-2011; YD/T993-1998; GB/T9254-2008 (Class A) FCC: 47 CFR FCC Part 15, Class A, ANSI C63.4:2014 ISED: ICES-003:2016 Issue 6, Class A, ANSI C63.4:2014 BSMI: CNS 13438 Class A
Safety	
Certifications	CB report / certificate IEC 60950-1:2005 (ed.2)+A1:2009+A2:2013 UL listed (UL 1950)/cUL IEC 950/EN 60950 CE LVD: EN 60950-1: 2006 + A11:2009 + A1:2010 + A12:2011 + A2:2013 RCM (AS/NZS) 60950.1:2015 CCC (China Compulsory Certificate): GB4943.1-2011; YD/T993-1998; GB/T9254-2008 (Class A) BSMI: CNS 14336-1
Package Content	
All models	Power cord(s) RJ45 straight-through wiring serial console cable to DB9 Mini-USB console cable Rubber caps for the SFP+ sockets Rubber footpads for tabletop installation Installation guide Resource CD with a link to the following manuals and software: - Software setup manual - CLI manual - Software administration guide - Hardware installation guide - The driver for use with The Mini-USB console cable
M4300-8X8F, M4300-12X12F, M4300-24X, M4300-24XF	Half-width switch with one APS250W power supply unit 1-unit rack-mounting kit: one long bracket, one regular (short) bracket, and screws (for front posts) 2-unit rack-mounting kit: one pair of inside and outside middle mounts (for combining two half-width M4300 switches)
M4300-16X (XSM4316PA version 199W PSU)	Half-width switch with one APS199W power supply unit Two regular (short) brackets and screws for two-post rack mount (for front posts)
M4300-16X (XSM4316PB version 600W PSU)	Half-width switch with one APS600W power supply unit Two regular (short) brackets and screws for two-post rack mount (for front posts)
M4300-24X24F, M4300-48X, M4300-48XF	Full width switch with one APS250W power supply unit Two regular (short) brackets and screws for two-post rack mount (for front posts)
M4300-96X (XSM4396K0 empty version)	2RU empty switch without power supply unit (to be purchased separately) Two regular (short) brackets and screws for two-post rack mount (for front posts) Rails and screws for four-post rack mount (for rear posts)
M4300-96X (XSM4396K1 starter kit)	2RU switch with one APS600W power supply unit and six APM408F units (8x1G/10GBASE-X SFP+ Port Cards) in their packaging each Two regular (short) brackets and screws for two-post rack mount (for front posts) Rails and screws for four-post rack mount (for rear posts)
M4300-28G, M4300-52G	Full width switch with one APS150W power supply unit Two regular (short) brackets and screws for two-post rack mount (for front posts)
M4300-28G-PoE+ (GSM4328PA version 550W PSU) M4300-52G-PoE+ (GSM4352PA version 550W PSU)	Full width switch with one APS550W power supply unit Two regular (short) brackets and screws for two-post rack mount (for front posts)
M4300-28G-PoE+ (GSM4328PB version 1,000W PSU) M4300-52G-PoE+ (GSM4352PB version 1,000W PSU)	Full width switch with one APS1000W power supply unit Two regular (short) brackets and screws for two-post rack mount (for front posts)



APS199W 199W AC PSU for M4300-16X (non- or limited PoE applications) APS199W-100NES/AJS APS250W 250W AC PSU for M4300-8X8F, M4300-12X12F, M4300-24X, M4300-24X24F and M4300-48X APS250W-100NES/AJS APS550W 550W AC PSU for M4300-28G-PoE+ (GSM4328PA) and M4300-52G-PoE+ (GSM4352PA) APS550W-100NES/AJS APS600W 600W AC PSU for M4300-96X (preferred for non-PoE applications) and M4300-16X (PoE applications) APS600W-100NES/AJS APS1000W 1,000W AC PSU for M4300-28G-PoE+ (GSM4328PB), M4300-52G-PoE+ (GSM4352PB) and RPS4000 APS1000W-100NES/AJS	Optional Modules and Acces	ssories	
Limited Lifetime ProSAFE Hardware Warranty** 90 days of Technical Support via phone and email* Included, 90 days after purchase Lifetime Technical Support through online chat* Included, lifetime Lifetime Next Business Day hardware replacement* Included, lifetime ProSupport Service Packs Installation contracts for: All models Remote Installation Setup and Configuration Service Contract Supplemental support contracts for: M4300-8X8F and -16X M4300-28G M4300-28G-PoE+ M4300-52G M4300-52G-PoE+ PMB0313-10000S OnCall 24x7 1-year CAT 3 PMB0333-10000S OnCall 24x7 5-year CAT 3 Supplemental support contracts for: M4300-12X12F M4300-24X and -24XF M4300-24X24F M4300-48X and -48XF M4300-966 PMB0314-10000S OnCall 24x7 1-year CAT 4 PMB0334-10000S OnCall 24x7 1-year CAT 4	APS150W APS199W APS250W APS550W APS600W APS1000W APS1200W RPS4000 AGM731F AGM732F AGM734 AXC761 AXC763 AXC765 AXC767 AXC7610 AXC7615 AXC7610 AXC7615 AXC7620 AXLC761 AXLC763 AXM761 AXM761 (Pack of 10 units) AXM762 AXM762 AXM763 AXM763 AXM764 AXM765 AXLM765 AXLM761	150W AC PSU for M4300-280 199W AC PSU for M4300-160 250W AC PSU for M4300-280 550W AC PSU for M4300-280 600W AC PSU for M4300-290 1,000W AC PSU for M4300-290 1,200W AC PSU for M4300-2 1,200W AC PSU for M4300-9 External / Redundant Power 3 1000BASE-SX SFP GBIC (Mu) 1000BASE-SX SFP GBIC (Sing) 1000BASE-TRJ45 SFP GBIC 10GSFP+ Cu (passive) SFP+ 10GSFP+ Cu (active) SFP+ 10GSFP+ Cu (active) SFP+ 10GSFP+ Cu (active) SFP+ 10GSFP+ Cu (active) SFP+ 10GSFP+ (Duplex Fiber Opti) 10GBASE-CR4 (passive) QSF 10GBASE-CR4 (passive) QSF 10GBASE-SR SFP+ GBIC (ON) 10GBASE-LR SFP+ GBIC (Sin) 10GBASE-LR SFP+ GBIC (Sin) 10GBASE-LR SFP+ GBIC (L) 10GBASE-LR LITE SFP+ GBIC (L) 10GBASE-LR LITE SFP+ GBIC (L) 10GBASE-MR4 Duplex LC (c)	APS199W-100NES/AJS 8F, M4300-12X12F, M4300-24X, M4300-24X24F and M4300-48X APS250W-100NES/AJS G-PoE+ (GSM4328PA) and M4300-52G-PoE+ (GSM4352PA) APS550W-100NES/AJS X (preferred for non-PoE applications) and M4300-16X (PoE applications) APS600W-100NES/AJS X (preferred for non-PoE applications) and M4300-16X (PoE applications) APS600W-100NES/AJS X (preferred for non-PoE applications) APS100W-100NES/AJS X (preferred for non-PoE applications) APS100W-100NES/AJS X (preferred for non-PoE applications) APS100W-100NES/AJS APS1200W-100NES/AJS APS1200W-100NES/AJS APS1200W-100NES/AJS APS1200W-100NES/AJS APS120W-100NES/AJS APS
90 days of Technical Support via phone and email* Included, 90 days after purchase Lifetime Technical Support through online chat* Included, lifetime Lifetime Next Business Day hardware replacement* Included, lifetime ProSupport Service Packs Installation contracts for: All models PSB0304-10000S Remote Installation Setup and Configuration Service Contract Supplemental support contracts for: M4300-8X8F and -16X M4300-28G M4300-28G-PoE+ M4300-52G M4300-52G-PoE+ PMB0313-10000S OnCall 24x7 1-year CAT 3 PMB0333-10000S OnCall 24x7 3-year CAT 3 Supplemental support contracts for: M4300-12X12F M4300-24X and -24XF M4300-24X24F M4300-48X and -48XF M4300-963 PMB0314-10000S OnCall 24x7 1-year CAT 4 PMB0334-10000S OnCall 24x7 3-year CAT 4		lardware Warranty**	Included. limited lifetime
Lifetime Technical Support through online chat* Lifetime Next Business Day hardware replacement* Included, lifetime ProSupport Service Packs Installation contracts for: All models Remote Installation Setup and Configuration Service Contract Supplemental support contracts for: M4300-8X8F and -16X M4300-28G M4300-28G-PoE+ M4300-52G M4300-52G-PoE+ PMB0313-10000S OnCall 24x7 1-year CAT 3 PMB0333-10000S OnCall 24x7 3-year CAT 3 Supplemental support contracts for: M4300-12X12F M4300-24X and -24XF M4300-24X24F M4300-48X and -48XF M4300-963 PMB0314-10000S OnCall 24x7 1-year CAT 4 PMB0334-10000S OnCall 24x7 3-year CAT 4		,	
Installation contracts for: All models PSB0304-10000S Remote Installation Setup and Configuration Service Contract Supplemental support contracts for: M4300-8X8F and -16X M4300-28G M4300-28G-PoE+ M4300-52G M4300-52G-PoE+ PMB0313-10000S OnCall 24x7 1-year CAT 3 PMB0333-10000S OnCall 24x7 3-year CAT 3 Supplemental support contracts for: M4300-12X12F M4300-24X and -24XF M4300-24X24F M4300-48X and -48XF M4300-965 PMB0314-10000S OnCall 24x7 1-year CAT 4 PMB0334-10000S OnCall 24x7 3-year CAT 4			
Installation contracts for: All models PSB0304-10000S Remote Installation Setup and Configuration Service Contract Supplemental support contracts for: M4300-8X8F and -16X M4300-28G M4300-28G-PoE+ M4300-52G M4300-52G-PoE+ PMB0313-10000S OnCall 24x7 1-year CAT 3 PMB0333-10000S OnCall 24x7 3-year CAT 3 Supplemental support contracts for: M4300-12X12F M4300-24X and -24XF M4300-24X24F M4300-48X and -48XF M4300-965 PMB0314-10000S OnCall 24x7 1-year CAT 4 PMB0334-10000S OnCall 24x7 3-year CAT 4	Lifetime Next Business Day	hardware replacement*	Included, lifetime
Installation contracts for: PSB0304-10000S Remote Installation Setup and Configuration Service Contract Supplemental support contracts for: M4300-8X8F and -16X M4300-28G M4300-28G-PoE+ M4300-52G M4300-52G-PoE+ PMB0313-10000S OnCall 24x7 1-year CAT 3 PMB0353-10000S OnCall 24x7 5-year CAT 3 Supplemental support contracts for: M4300-12X12F M4300-24X and -24XF M4300-24X24F M4300-48X and -48XF M4300-963 PMB0314-10000S OnCall 24x7 1-year CAT 4 PMB0334-10000S OnCall 24x7 3-year CAT 4	•		
PSB0304-10000S Remote Installation Setup and Configuration Service Contract Supplemental support contracts for: M4300-8X8F and -16X M4300-28G M4300-28G-PoE+ M4300-52G M4300-52G-PoE+ PMB0313-10000S OnCall 24x7 1-year CAT 3 PMB0353-10000S OnCall 24x7 5-year CAT 3 Supplemental support contracts for: M4300-12X12F M4300-24X and -24XF M4300-24X24F M4300-48X and -48XF M4300-96X PMB0314-10000S OnCall 24x7 1-year CAT 4 PMB0334-10000S OnCall 24x7 3-year CAT 4			All models
PMB0313-10000S OnCall 24x7 1-year CAT 3 PMB0333-10000S OnCall 24x7 3-year CAT 3 PMB0353-10000S OnCall 24x7 5-year CAT 3 Supplemental support contracts for: M4300-12X12F M4300-24X and -24XF M4300-24X24F M4300-48X and -48XF M4300-96X PMB0314-10000S OnCall 24x7 1-year CAT 4 PMB0334-10000S OnCall 24x7 3-year CAT 4	PSB0304-10000S		Remote Installation Setup and Configuration Service Contract
PMB0313-10000S OnCall 24x7 1-year CAT 3 PMB0333-10000S OnCall 24x7 3-year CAT 3 PMB0353-10000S OnCall 24x7 5-year CAT 3 Supplemental support contracts for: M4300-12X12F M4300-24X and -24XF M4300-24X24F M4300-48X and -48XF M4300-96X PMB0314-10000S OnCall 24x7 1-year CAT 4 PMB0334-10000S OnCall 24x7 3-year CAT 4	Supplemental support con	tracts for:	M4300-8X8F and -16X M4300-28G M4300-28G-PoE+ M4300-52G M4300-52G-PoE+
PMB0333-10000S OnCall 24x7 3-year CAT 3 PMB0353-10000S OnCall 24x7 5-year CAT 3 Supplemental support contracts for: M4300-12X12F M4300-24X and -24XF M4300-24X24F M4300-48X and -48XF M4300-96X PMB0314-10000S OnCall 24x7 1-year CAT 4 PMB0334-10000S OnCall 24x7 3-year CAT 4	PMB0313-10000S		OnCall 24x7 1-year CAT 3
PMB0353-10000S OnCall 24x7 5-year CAT 3 Supplemental support contracts for: M4300-12X12F M4300-24X and -24XF M4300-24X24F M4300-48X and -48XF M4300-96X PMB0314-10000S OnCall 24x7 1-year CAT 4 PMB0334-10000S OnCall 24x7 3-year CAT 4			•
Supplemental support contracts for: M4300-12X12F M4300-24X and -24XF M4300-24X24F M4300-48X and -48XF M4300-96X PMB0314-10000S OnCall 24x7 1-year CAT 4 OnCall 24x7 3-year CAT 4			•
PMB0314-10000S On Call 24x7 1-year CAT 4 PMB0334-10000S On Call 24x7 3-year CAT 4		tracts for:	,
PMB0334-10000S On Call 24x7 3-year CAT 4			
•			,
DMDDODLA 20000C			



Ordering Information

Ordering Information	
M4300-8X8F Americas, Europe Asia Pacific China	XSM4316S-100NES XSM4316S-100AJS XSM4316S-100PRS
M4300-16X with 199W PSU Americas, Europe Asia Pacific China	XSM4316PA-100NES XSM4316PA-100AJS XSM4316PA-100PRS
M4300-16X with 600W PSU Americas, Europe Asia Pacific China	XSM4316PB-100NES XSM4316PB-100AJS XSM4316PB-100PRS
M4300-12X12F Americas, Europe Asia Pacific China	XSM4324S-100NES XSM4324S-100AJS XSM4324S-100PRS
M4300-24X Americas, Europe Asia Pacific China	XSM4324CS-100NES XSM4324CS-100AJS XSM4324CS-100PRS
M4300-24XF Americas, Europe Asia Pacific China	XSM4324FS-100NES XSM4324FS-100AJS XSM4324FS-100PRS
M4300-24X24F Americas, Europe Asia Pacific China	XSM4348S-100NES XSM4348S-100AJS XSM4348S-100PRS
M4300-48X Americas, Europe Asia Pacific China	XSM4348CS-100NES XSM4348CS-100AJS XSM4348CS-100PRS
M4300-48XF Americas, Europe Asia Pacific China	XSM4348FS-100NES XSM4348FS-100AJS XSM4348FS-100PRS
M4300-96X Worldwide (Empty Switch, No PSU) Americas, Europe (Starter Kit 48xSFP+) Asia Pacific (Starter Kit 48xSFP+) Worldwide (10G Copper card) Worldwide (10G Copper PoE+ card) Worldwide (10G Fiber card) Worldwide (40G Fiber card) Americas, Europe (600W PSU) Asia Pacific (600W PSU) Asia Pacific (1,200W PSU)	XSM4396K0-10000S XSM4396K1-100NES XSM4396K1-100AJS APM408C-10000S APM408P-10000S APM408F-10000S APM402XL-10000S APM402XL-10000S APS600W-100NES APS600W-100AJS APS1200W-100AJS
M4300-28G Americas, Europe Asia Pacific China	GSM4328S-100NES GSM4328S-100AJS GSM4328S-100PRS



M4300-28G-PoE+ with 550W PSU	
Americas, Europe	GSM4328PA-100NES
Asia Pacific China	GSM4328PA-100AJS GSM4328PA-100PRS
M4300-28G-PoE+ with 1,000W PSU	
Americas, Europe	GSM4328PB-100NES
Asia Pacific	GSM4328PB-100AJS
China	GSM4328PB-100PRS
M4300-52G Americas, Europe	GSM4352S-100NES
Asia Pacific	GSM4352S-100AJS
China	GSM4352S-100PRS
M4300-52G-PoE+ with 550W PSU	
Americas, Europe	GSM4352PA-100NES
Asia Pacific China	GSM4352PA-100AJS
	GSM4352PA-100PRS
M4300-52G-PoE+ with 1,000W PSU Americas, Europe	GSM4352PB-100NES
Asia Pacific	GSM4352PB-100AJS
China	GSM4352PB-100PRS

NETGEAR, the NETGEAR Logo and ProSAFE are trademarks of NETGEAR, Inc. in the United States and/or other countries. Other brand names mentioned herein are for identification purposes only and may be trademarks of their respective holder(s). Information is subject to change without notice. © 2020 NETGEAR, Inc. All rights reserved.

 $NETGEAR, Inc.\,350\,E.\,Plumeria\,Drive, San\,Jose, CA\,95134-1911\,USA,\,1-888-NETGEAR\,(638-4327),\,E-mail:\,info@NETGEAR.com,\,www.NETGEAR.com,\,www.NETGEAR.com,\,www.NETGEAR.com,\,www.NETGEAR.com,\,www.NETGEAR.com,\,www.NETGEAR.com,\,www.NETGEAR.com,\,www.NETGEAR.com,\,www.NETGEAR.com,\,www.NETGEAR.com,\,www.NETGEAR.com,\,www.NETGEAR.com,\,www.NETGEAR.com,\,www.NETGEAR.com,\,www.NETGEAR.com,\,www.NETGEAR.com,\,www.NETGEAR.com,\,www.NETGEAR.com,\,www.NETGEAR.com,\,www.NETGEAR.com,\,www.NETGEAR.com,\,www.NETGEAR.com,\,www.NETGEAR.com,\,www.NETGEAR.com,\,www.NETGEAR.com,\,www.NETGEAR.com,\,www.NETGEAR.com,\,www.NETGEAR.com,\,www.NETGEAR.com,\,www.NETGEAR.com,\,www.NETGEAR.com,\,www.NETGEAR.com,\,www.NETGEAR.com,\,www.NETGEAR.com,\,www.NETGEAR.com,\,www.NETGEAR.com,\,www.NETGEAR.com,\,www.NETGEAR.com,\,www.NETGEAR.com,\,www.NETGEAR.com,\,www.NETGEAR.com,\,www.NETGEAR.com,\,www.NETGEAR.com,\,www.NETGEAR.com,\,www.NETGEAR.com,\,www.NETGEAR.com,\,www.NETGEAR.com,\,www.NETGEAR.com,\,www.NETGEAR.com,\,www.NETGEAR.com,\,www.NETGEAR.com,\,www.NETGEAR.com,\,www.NETGEAR.com,\,www.NETGEAR.com,\,www.NETGEAR.com,\,www.NETGEAR.com,\,www.NETGEAR.com,\,www.NETGEAR.com,\,www.NETGEAR.com,\,www.NETGEAR.com,\,www.NETGEAR.com,\,www.NETGEAR.com,\,www.NETGEAR.com,\,www.NETGEAR.com,\,www.NETGEAR.com,\,www.NETGEAR.com,\,www.NETGEAR.com,\,www.NETGEAR.com,\,www.NETGEAR.com,\,www.NETGEAR.com,\,www.NETGEAR.com,\,www.NETGEAR.com,\,www.NETGEAR.com,\,www.NETGEAR.com,\,www.NETGEAR.com,\,www.NETGEAR.com,\,www.NETGEAR.com,\,www.NETGEAR.com,\,www.NETGEAR.com,\,www.NETGEAR.com,\,www.NETGEAR.com,\,www.NETGEAR.com,\,www.NETGEAR.com,\,www.NETGEAR.com,\,www.NETGEAR.com,\,www.NETGEAR.com,\,www.NETGEAR.com,\,www.NETGEAR.com,\,www.NETGEAR.com,\,www.NETGEAR.com,\,www.NETGEAR.com,\,www.NETGEAR.com,\,www.NETGEAR.com,\,www.NETGEAR.com,\,www.NETGEAR.com,\,www.NETGEAR.com,\,www.NETGEAR.com,\,www.NETGEAR.com,\,www.NETGEAR.com,\,www.NETGEAR.com,\,www.NETGEAR.com,\,www.NETGEAR.com,\,www.NETGEAR.com,\,www.NETGEAR.com,\,www.NETGEAR.com,\,www.NETGEAR.com,\,www.NETGEAR.com,\,www.NETGEAR.com,\,www.NETGEAR.com,\,www.NETGEAR.com,\,www.NETGEAR.com,\,www.NETGEAR.com,\,www.NETGEAR.com,\,www.N$

^{**} This product comes with a limited warranty that is valid only if purchased from a NETGEAR authorized reseller, and covers unmodified hardware, fans and internal power supplies - not software or external power supplies, and requires product registration at https://www.netgear.com/business/registration within 90 days of purchase; see https://www.netgear.com/about/warranty for details. Intended for indoor use only.