
## Pop-N-Go Light-Up Counter Display

## SKU: TFCOPOPLU (w/ LED) **TFCOPOP**

This is an upgraded product of our Spring Up Display Counter.

In addition to being able to pull up and lay down within 5 seconds, it's also equipped with bright white LED lights inside that will draw more attention to your booth!





Remove all contents of the bag.






Push down the frame to secure the graphical fabric at the bottom part of the frame. Flip the frame for better convenience.

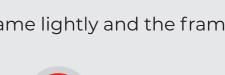





Remove all contents of the bag.




Pull up the frame lightly and the frame is ready.






Secure the graphical fabric by tucking in the edges of the fabric to the sewn silicone strips. Silicone strips are sewn at the bottom and top of the frame.






Open the zipper on the side of the graphical fabric to put the LED lights. Connect the power to supply and to light the lamps.



Insert the graphical fabric beginning at the top of the frame.





Once the graphical fabric is attached, press the top board with your hands and it will rise automatically.





Your Pop-N-Go Light-Up Counter Display is now ready!