

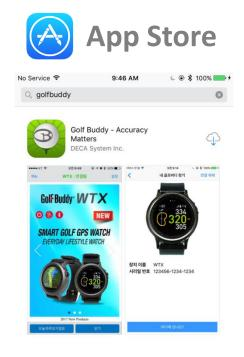
GolfBuddy Application Quick Guide (iPhone)

Contents

- 1. GolfBuddy Application Installation
- 2. Running GolfBuddy Application
- 3. Connecting your VoiceX
- 4. Course update
- 5. Find your VoiceX
- 6. Setting




GolfBuddy Installation





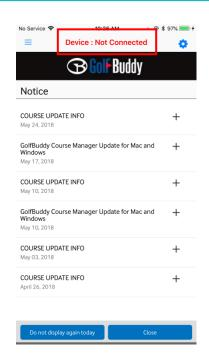


GolfBuddy Running





- 1. Input your account information: USERNAME/PASSWORD
- 2. If you have no account, you need to create your own account by pressing the button of "Sign Up".
- * You can use the existing account which you have been using in GolfBuddy website

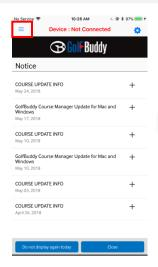


※ Device: Not Connected You need to find and connect your VoiceX before using the features of GolfBuddy App.



GolfBuddy

Connecting your VoiceX



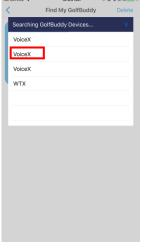
> Tap **Menu** button



> Tap Find My GolfBuddy







> Select your VoiceX in the found list



> Connection Complete

If there would be one more VoiceXs around you, you will have trouble with recognizing your VoiceX in the list.

> Tap + to search your VoiceX

- 1. Turn off your VocieX's bluetooth (Setting -> BT Setting -> Power -> Off)
- 2. Tap + button in Find My Golfbuddy screen, and when there will be no additional device in the list, turn on your VoiceX's Bluetooth.
- 3. Then, one more VoiceX will appear at the last row in the list, and select it for your VoiceX.

X How to turn on Bluetooth

In this case, follow the instruction as below.



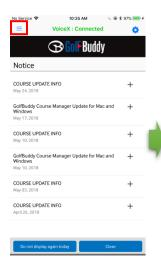


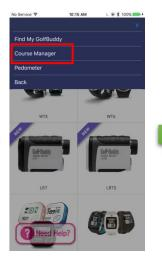




GolfBuddy

Course Update













> Tap **Menu**

> Tap Course Manager

> Select the course which you want to update

> Update Process



Bookmark

Select a course from all of courses you have downloaded via GB app. This list of courses will be sorted by time when you downloaded the course date.



Location

Show you the list of the nearest golf course from your current location, based on GPS information.

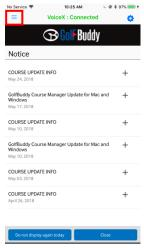




Select a course from the existing list of golf courses. After selecting the country, search for the course by typing the name of golf course in the input box

GolfBuddy Find your VoiceX

L @ \$ 100% ----



> Tap Menu

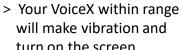


Find My GolfBuddy Course Manager Pedometer LR7S

> Tap Find My GolfBuddy









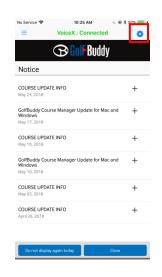
> Tap **Stop** after finding your VoiceX

8

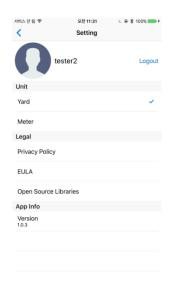




GolfBuddy Setting



> Tap Setting



- > Select your preferred unit among YARD or METER
- > Version information



Thanks for your attention!