Wedge Machine Mount - For Fine Heavy Duty Machinery Levelling


Facts

- Withstands loads up to 6500 kg per machine mount
- High precision wedge levelling unit
- Suitable for both free-standing and anchored machines

Wedge Machine Mount is a series of machine mounts that have been specially designed for installing and levelling medium and heavy duty machinery used in areas such as the plastics industry, the engineering industry and the graphics industry.

The Wedge Machine Mount system consists of a high precision levelling wedge that, thanks to a simple push/pull process, enables height adjustment accuracy to 1 /1 OD mm. Both the topside and the underside of the mount is coated with a 2 mm layer of high friction rubber that can withstand most known types of grease, acid, oil and coolant normally used in industrial applications. The Wedge Machine Mount series is particularly suited to various types of processing machines, injection moulding machi-nes, presses, stamping machines and production lines. In addition, the WM series of mounts can also be used as extra support for machines on long beds and works just as well on free-standing machines as on those anchored in the foundation.

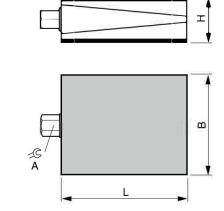
(() +44 (0)1296 395400



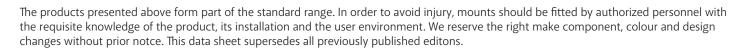
mm layer of high friction rubber to prevent slipping

Application areas

- Injection moulding machines
- **Plastic production machines** •
- **Graphic machines**
- **Stamping machines**
- **High-speed machines**



Model	Load range daN (kg) per mount	L mm	B mm	H mm	A mm	Part no.
WM10	<850	105	55	34-42	13	47004
WM20	<1800	150	75	37-47	19	47007
WM30	<3500	200	95	44-56	22	47010
WM30	<6500	200	200	46-58	22	47016



kello@machinemounts.co.uk 🛞 www.machinemounts.co.uk

Chapel Offices, Bierton, Bucks, England. HP22 5DW

Registered in England 2485587