

Made in Ashford **VE** Day Printables

Instructions

The pages are set to print at A4 size. Make sure to select fit to page. Only print what you need. E.G. print pages 3-6 for just the bunting or 7-9 for just the other activities. If you want to print all of the black and white pages select pages 3-9.

For your the bunting print and cut out the triangles. Colour in and/or design your own, Make holes in the top corners where shown and string up!


Follow the instructions shown on the page for the paper glider. For the poster just print and colour.


> We'd love to see your finished creations. Tag us @madeinashford and @tinybeegle on instagram, facebook or twitter Have fun!

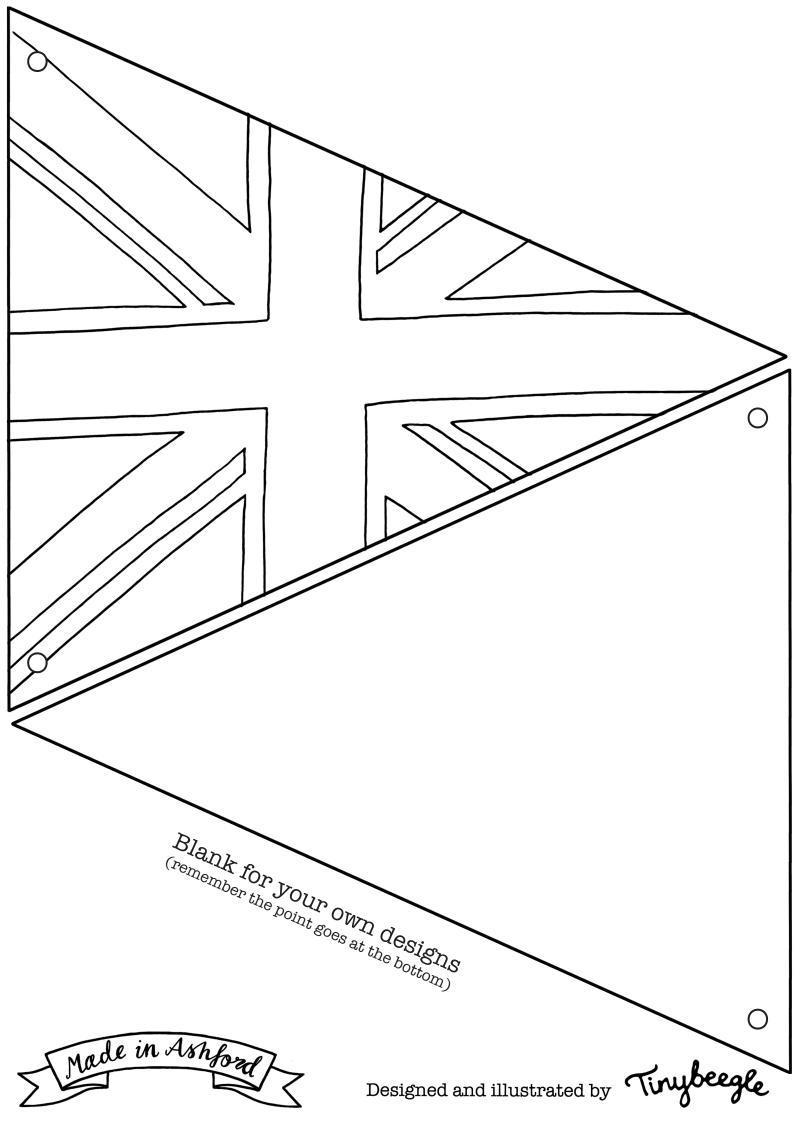
This activity book is designed and illustrated by

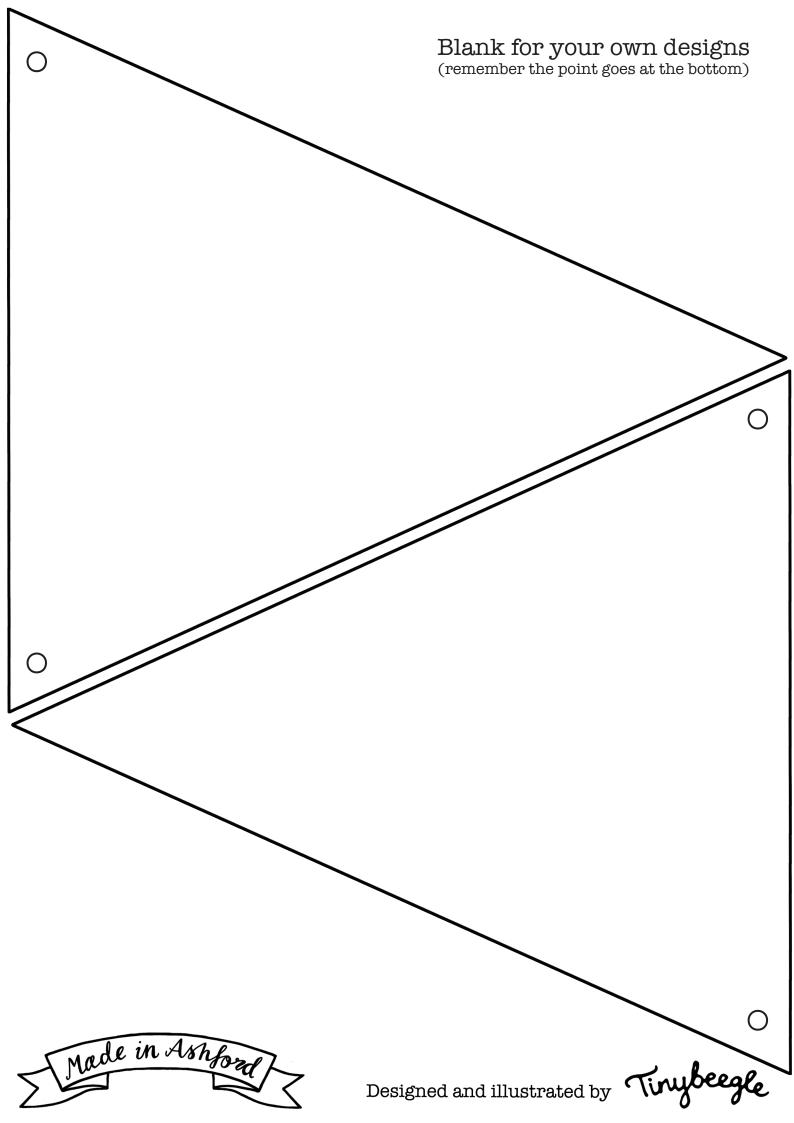


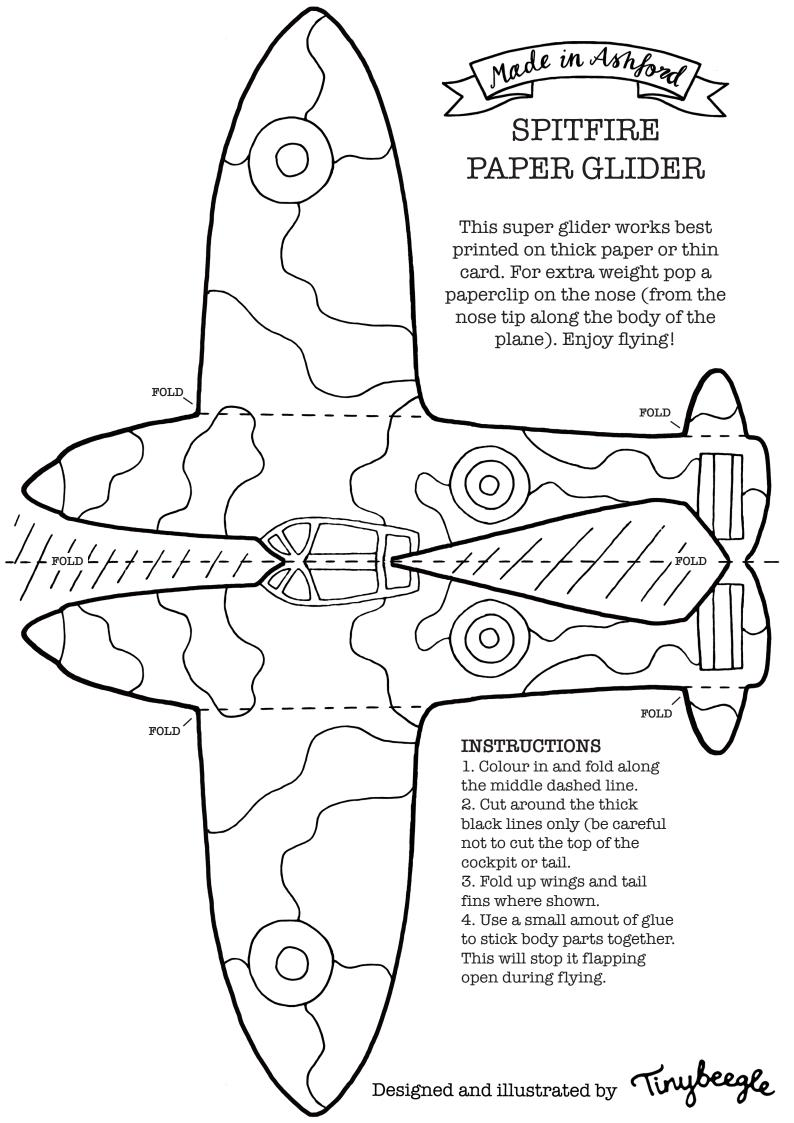














VE DAY WORDSEARCH YOU HAVE BEEN ASSIGNED A TOP SECRET MISSION!

Can you find these hidden words?:

SPITFIRE SOLDIER DOVE BUNTING VICTORY POPPY PEACE

V	S	P	I	T	F	I	R	E	E
I	K	N	Y	E	В	E	N	V	L
P	Y	M	N	X	U	J	0	S	V
E	Ζ	0	Q	F	N	D	0	0	J
A	Ζ	0	S	F	Т	V	M	L	V
C	X	K	D	Y	Ι	A	G	D	J
E	Ι	Y	Ρ	E	N	B	U	Ι	A
M	X	P	E	P	G	E	A	E	В
Т	0	Т	С	K	U	D	R	R	0
P	V	V	Ι	C	Т	0	R	Y	Т

