# **16-GALLON WET/DRY**

Our 16-Gallon Wet/Dry sets another standard in its class. In an industry with dozens of competitors we found it exciting to find so little innovation over the years. Our design team quickly found obvious improvements to enhance, reliability, and ease of use. Take a look at our highlighted improvements and features below, we're sure you'll be as excited as we were bringing this truly innovative product to market.



# Part No. Machine 1 16-Gallon Wet / Dry with Standard Tool Kit 2 16-Gallon Wet / Dry with 27in Squeeguee (no tool-kit) 3 16-Gallon Wet / Dry (Machine Only) 4 16-Gallon Wet / Dry w/ Toolkit & 27in Front Mount Squeeguee 5 27 inch Squeegee Assembly with blades 6 Five Piece Tool Kit | 54"s-bend aluminum wand, 14" scalloped tool, 14" nylon tool, 3" natural fiber dusting brush, 11" crevice tool. 7 Replacement 27 inch Squeegee Blade . Sold indivdually

### **TABLE OF CONTENTS**

SAFETY PRECAUTIONS	1	OPERATIONS	4
SAFETY PRECAUTIONS	2	TROUBLE SHOOTING	5
DRY VACUUMING	2	PARTS BREAKDOWN	6
MAINTENANCE	3		



Read this manual completely and understand the machine before operating or servicing it.

This machine will provide excellent service. However, the best results will be obtained at minimum costs if:

- \* The machine is operated with reasonable care.
- \* The machine is maintained regularly per the machine maintenance instructions provided.
- \* The machine is maintained with manufacturer supplied or equivalent parts.

Parts and supplies may be ordered online, by phone, by fax or by mail.

UNCRATING MACHINE: Carefully check carton for signs of damage. Report damages at once to carrier.

Please fill out at time of installation for future reference.	
Model No	
Serial No	
Machine Options -	

This machine is intended for commercial use. It is designed for wet/dry vacuuming in an indoor environment and is not constructed for any other use. Use only recommended accessory tools.

All operators must read, understand and practice the following safety precautions.

**WARNING**: To warn of hazards or unsafe practices which could result in severe personal injury or death.

Failure to follow these warnings may result in: personal injury, electrocution, electrical shock, fire or explosion.

**WARNING**: Do Not Use Flammable Liquids Or Operate Machine In Or Near Flammable Liquids, Vapors Or Combustible Dusts.

This machine is not equipped with an explosion proof motor. The electric motor will spark upon start up and during operation which could cause a flash fire or explosion if machine is used in an area where flammable vapors/liquids or combustible dusts are present.

**WARNING:** Do Not Pick Up Flammable Or Toxic Materials, Burning Or Smoking Debris.

**WARNING:** Do Not Operate With Damaged Power Cord. Do Not Modify Plug. Unplug Power Cord Before Servicing Machines.

If the supply cord is damaged or broken, it must be replaced by the manufacturer or it's service agent or a similarly qualified person in order to avoid a hazard.

**WARNING:** Do Not Use Outdoors. Do Not Expose To Rain. Store Indoors.

### WHEN USING MACHINE:

### 1. Do not operate machine:

- \* With flammable liquids or near flammable vapors as an explosion or flash fire may occur.
- \* Unless trained and authorized.
- Unless operator manual is read and understood.
- \* Unless cord is properly grounded.
- With damaged cord or plug.
- \* If not in proper operating condition.
- \* In outdoor areas.
- \* In standing water.
- \* Without bag and/or filters in place.
- With the use of an extension cord. (Fixed cord models)
- \* With the use of additional extension cords (Detachable cord models). Only use manufacturer's extension cord equipped with machine which has proper capacity and is grounded.

### 2. FOR SAFETY:

- Do not run machine over cord.
- \* Do not pull machine by plug or cord.
- \* Do not pull cord around sharp edges or corners.
- \* Do not close doors on cord.
- Do not unplug by pulling on cord.
- Do not stretch cord.
- \* Do not handle plug with wet hands.
- \* Keep cord away from heated surfaces.
- \* Do not pick up burning or smoking debris, such as cigarettes, matches or hot ashes.
- \* Never allow children to play on or around.
- \* Report machine damage or faulty operation immediately.

### 3. Before leaving or servicing machine:

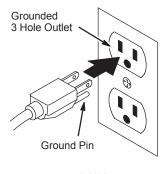
- Turn machine off.
- Unplug cord from wall outlet.

1. Check carton for signs of damage. Report damages to carrier immediately.

**FOR SAFETY**: Do not operate machine unless operator manual is read and understood.

Plug power cord into a grounded outlet

**WARNING:** Do Not Operate With Damaged Power Cord. Do Not Modify Plug. Unplug Power Cord Before Servicing Machine



(120V)

**FOR SAFETY:** Do not operate machine unless cord is properly grounded.

**WARNING**: Do Not Pick Up Flammable Or Toxic Materials, Burning Or Smoking Debris.

**WARNING:** Do Not Use Flammable Liquids Or Operate Machine In Or Near Flammable Liquids, Vapors Or Combustible Dusts.

**ATTENTION:** If you are vacuuming up liquids that may cause foaming inside recovery tank, use a quality defoamer chemical to eliminate the foam. Foam will NOT shut off automatic float and will damage vacuum motor. Damage due to foam is NOT covered by warranty.



Serial numbers / Warning label

### **DRY VACUUMING**

WARNING: Do Not Pick Up Flammable Or Toxic Materials, Burning Or Smoking Debris.

**NOTE:** Always check to ensure a vacuum bag is installed. Replace bag if damaged or full.

1. Place a cloth filter bag into recovery tank and make sure that edge seals properly against rim of tank

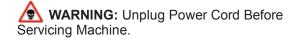


Dry bag installed for vacuuming



Dry bag storage

2. Wash cloth filter bag by hand with a mild detergent as needed. Let bag dry thoroughly before replacing This will restore your bag so you can maintain good suction performance.



**ATTENTION:** Clogged filters or vacuum hose will cause vacuum motor to overheat.

### **MAINTENANCE**

- 1. Once each month, spray ball bearings in front swivel caster with silicone spray.
- 2. Clean squeegee blades with a cloth whenever they start to leave streaks on the floor. Replace squeegee blades when they become worn.
- 3. Wipe machine housing with a cloth and mild detergent.
- 4. Inspect vacuum hose regularly for holes, loose cuffs or clogged debris.
- 5. Inspect power cord for damage, replace if damaged. Coil cord neatly after each use.

**WARNING:** Do Not Operate With Damaged Power Cord. Do Not Modify Plug. Unplug Power Cord Before Servicing Machines.

If the supply cord is damaged or broken, it must be replaced by the manufacturer or it's service agent or a similarly qualified person in order to avoid a hazard.

6. Monthly, check vacuum motor brushes for wear, replace brushes when 0.38 in / 10 mm or less in length.

**FOR SAFETY**: All repairs must be performed by a qualified service person.

### FILTER CLEANING



Motor filter / Lift and clean daily

### ATTACHING SQUEEGEE ASSEMBLY



- 1) A. Loosen knobs
  - B. Slide on
  - C. Tighten
  - D. Verify squeegee assembly is level.



- 3) A. If squeege is not level have an Associate hold handle of the wet dry.
  - B. Pull up on squeege on lower side while holding down on the opposite end.
  - C. Release.
  - D. Repeat until level.

### **RAISING & LOWERING SQUEEGEE**



2) Squeege should be level. If not see below.



Activating the squeege
1) Push in for squeege down

2) Push down for squeege up

### **EXTENDING OR RETRACTING HOSE**



Pull hose to extend to 10'



With vacuum on, cover end of hose to retract the vacuum hose automatically.

# RECOVERY TANK FULL DRAINING RECOVERY TANK



When recovery tank is full, the motor will turn off and the light on the control will turn on.



Properly dispose of in a sewer. Notice pinch area to control liquid flow.

- 1. Push machine to nearest floor drain.
- 2. Remove drain hose from holder and twist off knob and drain. Raise hose to stop flow of water.
- 3. When recovery tank is empty, open lid and rinse tank with clean water to prevent odor buildup.
- 4. Replace drain hose knob and return holder.

**NOTE:** Be certain drain hose knob is snug to prevent suction loss.

### SKID PLATE



Skid plate for stair access

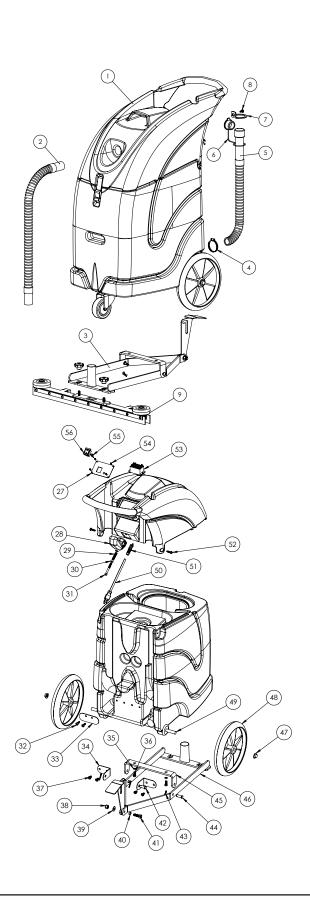
### **TROUBLE SHOOTING**

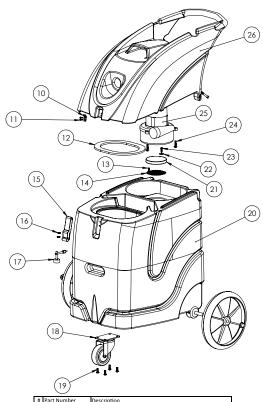
PROBLEM	CAUSE	SOLUTION
Machine does not run.	ON/OFF switch is OFF.	Turn switch to ON.
	Vacuum not plugged to wall outlet.	Plug power cord to wall outlet.
	Faulty ON/OFF switch.	Contact Service Center.
	Faulty Power Cord	Contact Service Center.
	Faulty wiring.	Contact Service Center.
	Building circuit breaker tripped.	Reset circuit breaker.
	Vacuum motor overheated.	Find obstruction. Cool motor for 20 minutes.
	Faulty vacuum motor.	Contact Service Center.
Machine has little or no suction.	Hose is clogged	Clear hose.
	Holes in hose.	Replacehose.
	Intake is clogged.	Remove hose and clear obstruction.
	Drain hose knob is loose or open.	Tighten drain knob.
	Lid is not securely latched.	Latch both latches down securely.
	Worn gasket which is leaking air.	Inspectall gaskets,replace if necessary.
	Recovery tank or bag is full.	Empty tank or bag.
Squeegee has poor pick up.	Debris is wedged under squeegee blade.	Wipe off squeegee blade.
	Squeegee blades are worn.	Replace squeegee blades.
	Vacuum hose on squeegee mount is loose.	Push vacuum hose on securely.
	Recovery tank is full.	Empty tank.

### **SPECIFICATIONS**

MODEL	12-6
LENGTH	29 in / 740 mm
WIDTH	15.5 in / 390 mm
WEIGHT	44 lb / 20kg
VACUUM MOTOR	8.5 amps, 1.3 hp, 120V, 980 watts
	5.0 amps, 1.5 hp, 230V, 1242 watts
POWER CORD LENGTH	50 ft / 15 m
SQUEEGEE PATH WIDTH (OPTIONAL)	27 in / 690 mm,
WATER LIFT	89 in / 2620 mm
TANK CAPACITY	16 gal / 60.5 L
VACUUM BAG CAPACITY	10 qt
DECIBEL RATING AT OPERATOR'S EAR	80.5 dBA

## 16 GALLON WET/DRY PARTS BREAKDOWN





# Part Number   Description   17 00-WD16MHG   16 Gallon Wet Dry Motor Housing Mosquito Green   2 200-0026   Expanding Hose for Wet/Dry   3 800-0108   Wet/Dry Squeegee Assembly   4 150-0015   Hose Clamp for Wet/Dry Drain hose   5 200-0025   Drain Hose for Wet/Dry Porain hose   5 200-0025   Drain Hose for Wet/Dry   7 200-0025   Drain Hose for Wet/Dry   7 200-0025   Drain Hose for Wet/Dry   8 100-0088   Screw for Wet/Dry Squeegee Assembly   9 800-0108   Wet/Dry Squeegee Assembly   100-0087   Screw for Wet/Dry Latch   11 100-0037   Screw for Wet/Dry Latch   11 100-0037   Screw for Wet/Dry Latch   13 100-0034   Black Screw   14 600-0006   Intake Screen   15 800-0022   Wet/Dry Latch   16 100-0037   Screw for Wet/Dry Latch   16 100-0037   Screw for Wet/Dry Latch   16 100-0037   Screw for Wet/Dry Latch   17 400-0026   Gats Switch   18 800-0023   Caster   19 100-0046   172" Machine Screw   19 100-0046   172" Machine Screw   10 100-0031   Screw for Wet/Dry Latch   10 10 100-0046   172" Machine Screw   10 10 100-0046   172" Machine Screw   10 10 100-0050   Screw for Wet/Dry   10 10 100-0051   Screw for Wet/Dry Squeegee Assembly   10 10 100-0061   Screw for Upper Cord Wrap   10 10 100-0061   Screw for Upper Cord Wrap   10 10 100-0061   Screw for Upper Cord Wrap   10 10 100-0070   Screw for Upper Cord Wrap   10 10 100-0070   Screw for Wet/Dry Squeegee Assembly   10 10 100-0070   Serve for Wet/Dry Squeegee Assembly   10 10 100-0070   Serve for Upper Cord Wrap   10 10 100-0070   Serve for Upper Cord Wrap   10 10 100-0070   Serve for Upper Cord Wrap   10 10 100-0070   Serve for U			
2 200-0026 Espanding Hose for Wet/Dry 3 800-0108 Wet/Dry Squeegee Assembly 4 150-0016 Hose Clamp for Wet/Dry Drain hose 5 200-0025 Drain Hose for Wet/Dry 6 200-0025 Drain Hose for Wet/Dry 7 200-0025 Drain Hose for Wet/Dry 8 100-0088 Screw for Wet/Dry Janin Hose 9 800-0108 Wet/Dry Squeegee Assembly 1 800-0042 Wet/Dry Latch 11 100-0037 Screw for Wet/Dry Latch 11 100-0037 Screw for Wet/Dry Latch 12 560-0021 Wet/Dry Latch 13 100-0034 Black Screw 14 600-0006 Intake Screw 14 600-0006 Intake Screw 15 800-0022 Wet/Dry Latch 16 100-0037 Screw for Wet/Dry Latch 17 100-0037 Screw for Wet/Dry Latch 18 100-0038 Screw for Wet/Dry Latch 18 100-0039 Screw for Wet/Dry Latch 19 100-0030 Screw for Wet/Dry Latch 19 100-0031 Screw for Wet/Dry Latch 10 100-0037 Screw for Wet/Dry Latch 10 100-0037 Screw for Wet/Dry Latch 10 100-0037 Screw for Wet/Dry Latch 10 100-0038 Screw for Wet/Dry Latch 11 100-0039 Screw for Wet/Dry Latch 12 100-0039 Screw for Wet/Dry Latch 13 100-0039 Screw for Wet/Dry Latch 14 00-0026 Hoats Wet/Dry Latch 15 100-0039 Screw for Wet/Dry Latch 16 100-0039 Screw for Wet/Dry Latch 17 100-0039 Screw for Wet/Dry Latch 18 800-0021 Wet/Dry Tank and Motor Gasket Set 18 100-0034 Wet/Dry Sank Bry Screw 19 100-0036 Screw for Wet/Dry Screw for Wet/Dry 10 100-0034 Black Screw 19 100-0035 Screw for Wet/Dry Screw for Wet/Dry 10 100-0035 Wet/Dry Switch Plate 10 100-0037 Screw for Wet/Dry Squeegee Assembly 10 100-0038 Wet/Dry Squeegee Assembly 10 100-0039 Screw for Wet/Dry Squeegee Assembly 10 100-0039 Wet/Dry Squeegee Assembly 10 100-0039 Wet/Dry Squeegee Assembly 10 100-0039 Wet/Dry Squeegee Assembly 10 100-0030 Wet/Dry Squeegee Assembly 10 Wet/Dry Squeegee Assembly 10 Wet/Dry Squeegee Assembly 10 Wet/Dry Squeegee Assembly 10 Wet	#	Part Number	Description
3800-0108	1	700-WD16MHG	16 Gallon Wet Dry Motor Housing Mosquito Green
150-0016	2	200-0026	
5 200-0025	3	800-0108	Wet/Dry Squeegee Assembly
6 200-0225 Drain Hose for Wet/Dry 7 200-025 Drain Hose for Wet/Dry 8 100-0068 Screw for Wet/Dry 8 100-0068 Screw for Wet/Dry Drain Hose Hanger 9 800-01018 Wet/Dry Squeegee Assembly 100-0037 Screw for Wet/Dry Latch 11 100-0037 Screw for Wet/Dry Latch 12 100-0037 Screw for Wet/Dry Latch 13 100-0034 Black Screw 14 600-0006 Intake Screw 15 800-0042 Wet/Dry Latch 15 800-0042 Wet/Dry Latch 16 100-0037 Screw for Wet/Dry Latch 17 400-0026 Float Switch 18 800-0023 Caster 19 100-0041 J/2* Machine Screw 20 700-WD16RTG 16 Gallon Wet Dry Recovery Tank Mosquito Green 21 100-0047 Wes/Dry Tank and Motor Gasket Set 22 100-0047 Wes/Dry Tank and Motor Gasket Set 23 100-0034 Black Screw 24 100-0020 Motor Mount Screw for Wet/Dry 25 500-0005 Stage Tangential Vacuum Motor 26 700-WD16MHG 16 Gallon Wet Dry Motor Housing Mosquito Green 27 600-0032 Wet/Dry Switch Plate 28 700-EVELZUBLK Card Wrap Upper Cleat - Black 29 100-0035 Spring for Cord Wrap 31 100-0060 Screw for Upper Cord Wrap 31 100-0060 Screw for Upper Cord Wrap 31 100-0061 Screw for Upper Cord Wrap 31 100-0067 Bolt for Wet/Dry Squeegee Assembly 31 800-0108 Wet/Dry Squeegee Assembly 31 800-0108 Wet/Dry Squeegee Assembly 32 800-0108 Wet/Dry Squeegee Assembly 34 800-0108 Wet/Dry Squeegee Assembly 35 800-0108 Wet/Dry Squeegee Assembly 36 800-0108 Wet/Dry Squeegee Assembly 37 100-00061 Wet/Dry Squeegee Assembly 38 800-0108 Wet/Dry Squeegee Assembly 39 800-0108 Wet/Dry Squeegee Assembly 30 800-0108 Wet/Dry Squeegee Assembly 30 800-0108 Wet/Dry Squeegee Assembly 30 800-0108 Wet/Dry Squeegee Assembly 31 800	4	150-0016	Hose Clamp for Wet/Dry Drain hose
7 200-0205   Drain Hose for Wet/Dry   8 100-0068   Screw for Wet/Dry Drain Hose Hanger   9 800-0108   Wet/Dry Squeegee Assembly   10 800-0042   Wet/Dry Squeegee Assembly   11 800-0042   Wet/Dry Latch   12 650-0021   Wet/Dry Tank and Motor Gasket Set   13 100-0034   Black Screw   14 600-0006   Intake Screw   15 800-0042   Wet/Dry Tank and Motor Gasket Set   15 800-0026   Property   16 100-0037   Screw for Wet/Dry Latch   17 400-0026   Float Switch   18 800-0023   Caster   19 100-0036   Screw for Wet/Dry Latch   19 100-0036   I272* Machine Screw   20 700-WD16RTG   16 Gallon Wet Dry Recovery Tank Mosquito Green   21 650-0021   Wet/Dry Tank and Motor Gasket Set   22 100-0047   Washer for Cord Wraps   23 100-0034   Black Screw   24 100-0020   Motor Mount Screw for Wet/Dry   25 500-0005   2 Stage Tangential Vacuum Motor   26 700-WD16RTG   16 Gallon Wet Dry Motor Housing Mosquito Green   27 600-0032   Wet/Dry Switch Plate   28 700-WD15TLCUBLK   Cord Wrap   29 100-0035   Spring for Cord Wrap   21 100-0036   1/2* Machine Screw   21 100-0037   1/4* Washer for Extractor Cord Wrap   21 100-0038   Wet/Dry Squeegee Assembly   21 100-0069   3/8* Split Lock Washer Stainless   21 100-007   3/8* Split Lock Washer Stainless   21 100-0080   Wet/Dry Squeegee Assembly   21 100-0080   Wet/Dry Squeegee Assembly   22 100-0080   Wet/Dry Squeegee Assembly   23 100-0080   Wet/Dry Squeegee Assembly   24 100-0080   Wet/Dry Squeegee Assembly   25 100-0080   Wet/Dry Squeegee Assembly   26 100-0080   Wet/Dry Squeegee Assembly   27 100-0080   Wet/Dry Squeegee Assembly   28 100-0080   Wet/Dry	5	200-0025	
8   100-0068   Screw for Wet/Dry Drain Hose Hanger	6	200-0025	Drain Hose for Wet/Dry
9 800-0108 Wet/Dry Squeegee Assembly 10 800-0042 Wet/Dry Latch 11 100-0037 Screw for Wet/Dry Latch 11 100-0037 Screw for Wet/Dry Latch 12 650-0021 Wet/Dry Tank and Motor Gasket Set 13 100-0034 Black Screw 14 600-0006 Intake Screen 15 800-0042 Wet/Dry Latch 16 100-0037 Screw for Wet/Dry Latch 16 100-0037 Screw for Wet/Dry Latch 17 400-0026 Float Switch 18 800-0023 Caster 19 100-0046 12" Machine Screw 19 100-0046 Intake Screen 19 100-0046 Intake Screw for Wet/Dry Latch 17 000-0016RTG Is Gallon Wet Dry Recovery Tank Mosquito Green 12 1650-0021 Wet/Dry Tank and Motor Gasket Set 19 100-0039 Wet/Dry Tank and Motor Gasket Set 10 100-0021 Wet/Dry Tank and Motor Gasket Set 10 100-0031 Wet/Dry Tank and Motor Gasket Set 10 100-0034 Black Screw 10 100-0035 Screw for Wet/Dry 12 100-0035 Washer for Cord Wraps 13 100-0005 Caster Gallon Wet Dry Motor Housing Mosquito Green 16 100-0054 Wet/Dry Switch Plate 17 600-0032 Wet/Dry Switch Plate 18 100-0054 Screw for Upper Cord Wrap 19 100-0055 Spring for Gord Wrap 19 100-0056 Screw for Upper Cord Wrap 10 100-0066 S	7	200-0025	Drain Hose for Wet/Dry
980-01-018   Wet/Dry Squeegee Assembly	8	100-0068	Screw for Wet/Dry Drain Hose Hanger
10 800-0042   Wet/Dry Latch   10 100-0037   Screw for Wet/Dry Latch   11 100-0037   Screw for Wet/Dry Latch   12 650-0021   Wet/Dry Tank and Motor Gasket Set   13 100-0034   Black Screw   14 600-0006   Intake Screen   15 800-0042   Wet/Dry Latch   15 800-0042   Wet/Dry Latch   17 400-0026   Float Switch   17 400-0026   Float Switch   17 400-0026   Float Switch   18 000-0023   Caster   19 100-0046   Intake Screen   19 100-0046   Intake Screen   19 100-0046   Intake Screen   19 100-0046   Intake Screen   19 100-0047   Wet/Dry Tank and Motor Gasket Set   19 100-0048   Black Screw   10 100-0057   Stage Tangential Vacuum Motor   25 700-0005   Stage Tangential Vacuum Motor   25 700-0005   Stage Tangential Vacuum Motor   27 700-00058   Stage Tangential Vacuum Motor   28 700-WT15MHG   16 Gallon Wet Dry Motor Housing Mosquito Green   10 100-0058   Stage Tangential Vacuum Motor   28 700-WT15MHG   16 Gallon Wet Dry Motor Housing Mosquito Green   10 100-0059   Stage Tangential Vacuum Motor   28 700-WT15MHG   16 Gallon Wet Dry Motor Housing Mosquito Green   10 100-0059   Stage Tangential Vacuum Motor   28 700-WT15MHG   16 Gallon Wet Dry Motor Housing Mosquito Green   10 100-0059   Stage Tangential Vacuum Motor   10 100-0059   Stage Tangential	9	800-0108	
11   100-0037   Screw for Wet/Dry Latch	10	800-0042	
12 650-0021	11	100-0037	
13   100-0034   Black Screw	12	650-0021	
14 600-0006	13	100-0034	
15 800-0042			
15   100-037   Screw for Wet/Dry Latch			
174 000-0266			
18 800-0023			
19   100-0036			
20 700-WD16RTG         16 Gallon Wet Dry Recovery Tank Mosquito Green           21 650-0021         Wet/Dry Tank and Motor Gasket Set           22 100-0047         Washer for Cord Wraps           23 100-0034         Black Screw           24 100-0020         Motor Mount Screw for Wet/Dry           25 500-00005         2 Stage Tangential Vacuum Motor           27 600-0005         2 Stage Tangential Vacuum Motor           27 600-0032         Wet/Dry Switch Plate           28 700-EXT12CUBLK         Cord Wrap Upper Cleat - Black           29 100-0055         Spring for Cord Wrap           30 100-0054         1/4" Washer for Extractor Cord Wrap           31 100-0060         Screw for Upper Cord Wrap           32 100-0016         Wet Dry Lover Cord Wrap - Black           44 800-0108         Wet Dry Lover Cord Wrap - Black           34 800-0108         Wet Dry Squeegee Assembly           35 100-0070         3/8" Spitt Lock Washer Stainless           36 100-0067         Bolt for Wet/Dry Squeegee Assembly           38 800-0108         Wet/Dry Squeegee Assembly           39 800-0108         Wet/Dry Squeegee Assembly           41 800-0108         Wet/Dry Squeegee Assembly           42 800-0108         Wet/Dry Squeegee Assembly           43 800-0108         Wet/Dry Squeeg			
21 650-0021         Wet/Dny Tank and Motor Gasket Set           22 100-0047         Washer for Cord Wraps           23 100-0034         Black Screw           24 100-0020         Motor Mount Screw For Wet/Dry           25 100-0035         2 Stage Tangential Vacuum Motor           26 700-WD16MHG         16 Gallon Wet Dry Motor Housing Mosquito Green           26 700-WD16MHG         16 Gallon Wet Dry Motor Housing Mosquito Green           27 600-0032         Wet/Dry Switch Plate           28 700-EXT12CUBLK         Cord Wrap Upper Cleat - Black           29 100-0055         Spring for Cord Wrap           31 100-0060         Screw for Upper Cord Wrap           31 100-0070         Alz <sup>2</sup> Washer for Extractor Cord Wrap           31 100-0081         Alz <sup>2</sup> Washer for Extractor Cord Wrap           31 100-0070         Screw for Upper Cord Wrap - Black           44 800-0108         Wet Dry Lower Cord Wrap - Black           35 100-0070         Jr/8" Split Lock Washer Stainless           36 100-0070         Jr/8" Split Lock Washer Stainless           37 100-0046         Blot for Wet/Dry Squeegee Assembly           40 800-0108         Wet/Dry Squeegee Assembly           40 800-0108         Wet/Dry Squeegee Assembly           41 800-0108         Wet/Dry Squeegee Assembly           4			
22   100-0047			
23   100-0034   Black Screw			
24			
25 500-0005			
26 700-WD16MHG         16 Gallon Wet Dry Motor Housing Mosquito Green           27 600-032         Wet/Dry Switch Plate           28 700-EXT12CUBLX         Cord Wrap Upper Cleat - Black           29 100-0055         Spring for Cord Wrap           31 100-0058         1/4" Washer for Extractor Cord Wrap           31 100-0060         Screw for Upper Cord Wrap           31 100-0061         1/2" Machine Screw           32 100-0063         1/2" Machine Screw           33 700-WD16LCWB         Wet Dry Lower Cord Wrap - Black           44 800-0108         Wet/Dry Squeegee Assembly           36 100-0007         3/8" Split Lock Washer Stainless           36 100-0007         801 for Wet/Dry Squeegee Assembly - Bottom           37 100-0046         1/2" Machine Screw           38 800-0108         Wet/Dry Squeegee Assembly           40 800-0108         Wet/Dry Squeegee Assembly           41 800-0108         Wet/Dry Squeegee Assembly           42 800-0108         Wet/Dry Squeegee Assembly           44 800-0108         Wet/Dry Squeegee Assembly           45 800-0108         Wet/Dry Squeegee Assembly           46 800-0108         Wet/Dry Squeegee Assembly           47 To Machine         Wet/Dry Squeegee Assembly           48 800-0108         Wet/Dry Squeegee Assembly			
272   GOO-032			
28   700.EXT12CUBLK   Cord Wrap Upper Cleat - Black			
29   100-0055   Spring for Cord Wrap			
30 100-0054			
31 100-0060   Screw for Upper Cord Wrap			
32   100-0036			
33 700-WO16LCWB   Wet Dry Lower Cord Wrap - Black			
34 800-0108			
35   100-0070   3/8" Split Lock Washer Stainless   36   100-0067   Bolt for Wet/Dry Squeegee Assembly - Bottom   37   100-0046   1/2" Machine Screw   38   800-0108   Wet/Dry Squeegee Assembly - Bottom   38   800-0108   Wet/Dry Squeegee Assembly   40   800-0108   Wet/Dry Squeegee Assembly   40   800-0108   Wet/Dry Squeegee Assembly   41   800-0108   Wet/Dry Squeegee Assembly   42   800-0108   Wet/Dry Squeegee Assembly   43   800-0108   Wet/Dry Squeegee Assembly   44   800-0108   Wet/Dry Squeegee Assembly   45   800-0108   Wet/Dry Squeegee Assembly   46   800-0108   Wet/Dry Squeegee Assembly   47   100-003   Wet/Dry Squeegee Assembly   48   800-0108   Wet/Dry Squeegee Assembly   49   800-0108   Wet/Dry Squeegee Assembly   41   800-1010   Wet/Dry Squeegee Assembly   42   800-0108   Wet/Dry Squeegee Assembly   43   800-0108   Wet/Dry Squeegee Assembly   44   800-0108   Wet/Dry Squeegee Assembly   45   800-0108   Wet/Dry Squeegee Assembly   46   800-0108   Wet/Dry Squeegee Assembly   47   100-1003   1/2" Push on Cap Nut   48   800-0022   10" Wheel   49   800-0003   Wet/Dry Nale   50   401-0001   Complete Pigtail Cord   51   401-0001   Complete Pigtail Cord   52   100-0069   Wet/Dry Hinge Bolt   53   400-0025   Motor Relay   50   500-0045   Control Panel Screw			
36   100-0067			
37   100-0046			
38 80-0108   Wet/Dry Squeegee Assembly			
38 80-0108   Wet/Dry Squeegee Assembly			
40 800-0108   Wet/Dry Squeegee Assembly			
41 800-0108 Wet/Dry Squeegee Assembly 42 800-0108 Wet/Dry Squeegee Assembly 43 800-0108 Wet/Dry Squeegee Assembly 43 800-0108 Wet/Dry Squeegee Assembly 44 800-0108 Wet/Dry Squeegee Assembly 46 800-0108 Wet/Dry Squeegee Assembly 46 800-0108 Wet/Dry Squeegee Assembly 47 100-0033 1/2" Push on Cap Nut 48 800-0022 10" Wheel 49 600-0034 Wet/Dry Ade 50 401-0001 Complete Pigtall Cord 51 401-0001 Complete Pigtall Cord 51 401-0001 Wet/Dry High Bolt 53 400-0025 Met/Dry High Bolt 53 400-0025 Met/Dry High Bolt 53 400-0025 Control Panel Screw			
42 800-0108         Wet/Dry Squeegee Assembly           43 800-0108         Wet/Dry Squeegee Assembly           44 800-0108         Wet/Dry Squeegee Assembly           45 800-0108         Wet/Dry Squeegee Assembly           46 800-0108         Wet/Dry Squeegee Assembly           47 100-0033         1/2" Push on Cap Nut           48 800-0022         10" Wheel           49 600-0034         Wet/Dry Axie           50 401-0001         Complete Pigtall Cord           51 401-0001         Complete Pigtall Cord           52 100-0069         Wet/Dry Hinge Bolt           53 400-0025         Motor Relay           55 100-0045         Control Panel Screw			
43 800-0108   Wet/Dry Squeegee Assembly   44 800-0108   Wet/Dry Squeegee Assembly   45 800-0108   Wet/Dry Squeegee Assembly   46 800-0108   Wet/Dry Squeegee Assembly   47 100-0033   1/2" Push on Cap Nut   48 800-0022   10" Wheel   48 800-0022   10" Wheel   49 800-0034   Wet/Dry Aile   504 401-0001   Complete Pigtail Cord   504 401-0001   Complete Pigtail Cord   51 401-0001   Wet/Dry Hinge Bolt   53 400-0025   Motor Relay   53 400-0025   Control Palay   55 100-0055   Control Palay			
44 800-0108 Wet/Dry Squeegee Assembly 45 800-0108 Wet/Dry Squeegee Assembly 46 800-0108 Wet/Dry Squeegee Assembly 47 100-0033 1/2" Push on Cap Nut 48 800-0022 10" Wheel 49 600-0034 Wet/Dry Aole 50 400-0001 Complete Pigtall Cord 51 400-0001 Complete Pigtall Cord 51 400-0001 Complete Pigtall Cord 52 100-0009 Wet/Dry Hinge Bolt 53 100-0005 Control Panel Screw			
45 800-0108 Wet/Dry Squeegee Assembly 46 800-0108 Wet/Dry Squeegee Assembly 47 100-0033 1/2" Push on Cap Nut 48 800-0022 10" Wheel 49 600-0034 Wet/Dry Adle 50 4001-0001 Complete Pigtall Cord 51 401-0001 Complete Pigtall Cord 52 100-0069 Wet/Dry Hinge Bolt 53 400-0025 Motor Relay 53 400-0025 Control Panel Screw			
46 800-0108 Wet/Dry Squeegee Assembly 47 100-0033 1/2" Push on Cap Nut 48 800-0022 10" Wheel 49 600-0034 Wet/Dry Axle 500-0034 Wet/Dry Axle 51 401-0001 Complete Pigtail Cord 51 401-0001 Complete Pigtail Cord 52 100-0009 Wet/Dry Hinge Bolt 53 400-0025 Motor Relay 55 100-0045 Control Panel Screw			
47 100-0033 1/2" Push on Cap Nut 48 800-0022 10' Wheel 49 600-0034 Wet/Dry Axie 50 401-0001 Complete Pigtall Cord 51 401-0001 Complete Pigtall Cord 51 401-0001 Complete Pigtal Cord 52 100-0069 Wet/Dry Hinge Bolt 53 400-0025 Motor Relay 55 100-0055 Control Panel Screw			
48 800-0022 10" Wheel  49 600-0034 Wet/Dry Axie  50 401-0001 Complete Pigtail Cord  51 401-0001 Complete Pigtail Cord  52 1000-009 Wet/Dry Higgs Bolt  53 400-0025 Motor Relay  55 100-0035 Control Panel Screw			
49 600-0034 Wet/Dry Axle 50 401-0001 Complete Pigtall Cord 51 401-0001 Complete Pigtall Cord 52 100-0009 Wet/Dry Hinge Bolt 53 400-0025 Motor Relay 55 100-0045 Control Panel Screw			
50 401-0001			
51         401-0001         Complete Pigtall Cord           52         100-0069         Wet/Dry Hinge Bolt           33         400-0025         Motor Relay           55         100-0045         Control Panel Screw			
52 100-0069 Wet/Dry Hinge Bolt 53 400-0025 Motor Relay 55 100-0045 Control Panel Screw			
53 400-0025 Motor Relay 55 100-0045 Control Panel Screw			
55 100-0045 Control Panel Screw			
56 400-0021 Splash Proof Rocker Switch			
	56	400-0021	Spiasn Proof Rocker Switch