TECHNICAL DATA SHEET









NAME: LED Flood Light

P/N: FL06-50WAT1A1-aaK

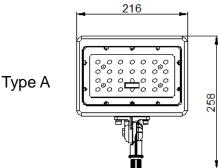
Note: aa in P/N represent CCT, can be 40,50,57

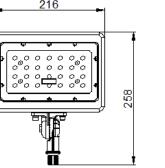
Advantage:

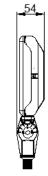
- UL CUL DLC certificate
- Philips Lumileds Chip, High CRI
- China brand IP65 driver, Input voltage 100-277Vac
- No UV or IR in the beam
- Easy to install and operate
- Energy saving, Long lifespan
- Instant start, NO flickering, NO humming
- Green and eco-friendly without mercury.

Application:

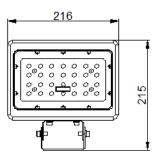
- Factory floor, libraries, square, park;
- Supermarkets, railway stations;
- Advertising lighting, etc.





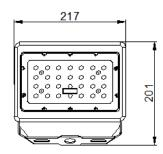


Type B





Type C





TECHNICAL DATA SHEET

Product Specifications

Product name	LED Flood Light	
Part No	FL06-50WAT1A1-aaK	
Dimension	Type A: 258*216*54 mm	
	Type B: 215*216*48 mm	
	Type C: 201*217*48mm	

Technical Characteristic

Color temperature	4000K/5000K/5700K		
CRI	>70		
Lumen	6500-7100 LM		
Input Power	50W		
Viewing Angle	7H7V		
Input Voltage	100-277Vac 50/60Hz		
Driver model	China brand driver		
Optional	Surge Protection Device		
PF	>0.9		
Waterproof Rating	WET (IP65)		

Materials

LED Brand	PHILIPS LUMILEDS
LED Type	LUXEON 3030 2D
LED QTY	56PCS
Housing	Aluminum +PC+Steel
Housing color	Black,Bronze,White

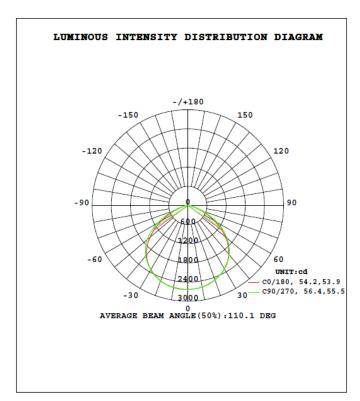
Others


Operating Temperature	-20°C TO 45°C
Operating Humidity	20%-90% RH
Storage Temperature	-30°C TO 80°C
Storage Humidity	10%-95%
Application	Outdoor / Indoor
Safety Certification	UL、cUL、DLC
Warranty Time	5 Years

TECHNICAL DATA SHEET

Light Distribution Testing Parameters

DATA OF LAMP		PHOTOMETRIC DATA Eff: 133.25 lm/W				
MODEL			Imax (cd)	2635	S/MH(C0/180)	1.31
NOMINAL P	NOMINAL POWER(W) 50		LOR (%)	100.0	S/MH(C90/270)	1.31
RATED VOL	VOLTAGE (V) 120		TOTAL FLUX(lm)	6978.5	η UP, DN (C0-180)	0.1,49.5
NOMINAL F	NOMINAL FLUX(lm) 6978.53 CIE CLASS		DIRECT	η UP, DN (C180-360)	0.1,50.4	
LAMPS INS	IDE	1	η up(%)	0.2	CIBSE SHR NOM 1.25	
TEST VOLT	TEST VOLTAGE(V) 120.0 η down(%) 99.8 CIBSE SHR MAX		1.35			

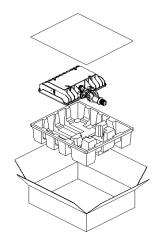


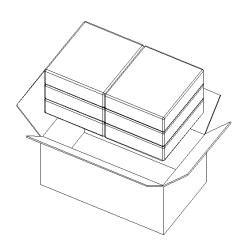


Note: The Curves indicate the illuminated area and the average illumination when the luminaire is at different distance.

Package

		Type A	Type B	Type C
Lamps Net Weight		1.64 kg	1.64 kg	1.62 kg
size		305*260*77mm		
Inner box	Qty/ Carton	1 PCS		
	Weight/ Carton	2.0 kg	2.0 kg	1.98 kg
	size	535*325*255 mm		
Outer box	Qty/ Carton	6 PCS		
	Weight/ Carton	12.8 kg	12.8 kg	12.7 kg





Notice For User

- ♦ Please turn off power before install or change assembly parts.
- ◆ The input voltage and lamps should be matched, after connecting the power line, Please make sure the wiring section is insulated.
- No-professionals, must not install and disassemble the lamps.

Trouble Shootings

Troubles	Check points	
Flickering of the light	Turn off the power and turn on again in 3 minutes. If same phenomena occur, then call agencies	
Out of working	Please check the connection	