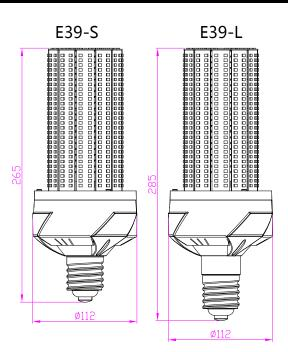
TECHNICAL DATA SHEET





E39-S: Short Plastic Housing

E39-L: Longer Plastic Housing

NAME: LED Corn Light **P/N:** CL-100WB2

Advantage

- UL、CUL certificate
- E39 lamp base
- Warm / Natural / Cool / Cold white
- 360 degree lighting, high CRI.
- Can be with Longer or short Plastic Housing.
- Big heat sink, double SUNON fans.
- Internal driver, input voltage AC100-277V.
- New style and high efficient wide-range input.
- Long lifespan and good heat dissipation.
- Direct replacement for Metal Halide, Easy Installation.
- Fits many different fixtures to replace traditional lamps.



Application

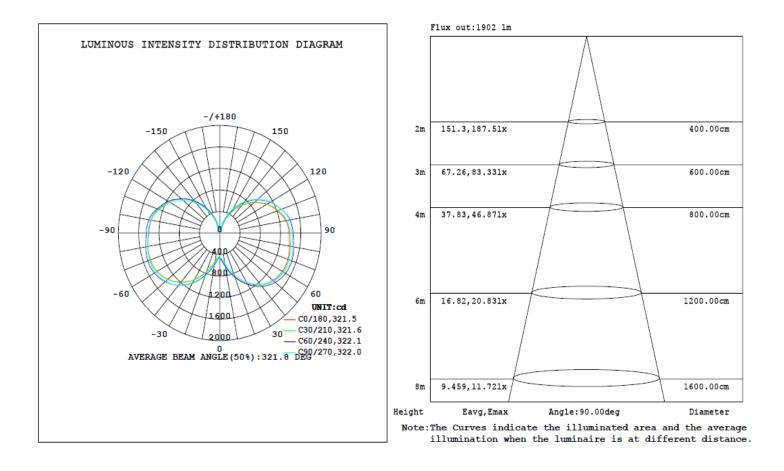
Widely used in supermarket, warehouse, garage, home, office, hotel, hospital, school, street, garden etc.

TECHNICAL DATA SHEET

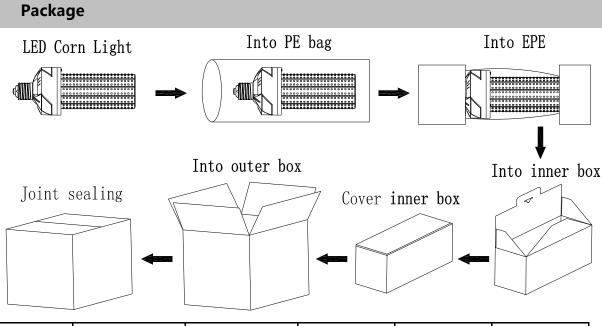
PRODUCT SPECIFICATIONS				
Product name	LED Corn Light			
Light Type	Corn Light			
Part No	CL-100WB2			
Dimension	Ф112*265 MM(E39-S)、Ф112*285 MM(E39-L)			
Technical Characteristic				
Color temperature	2700-6500К			
CRI	> 80			
Lumen	13500-14500 LM			
Lumen Efficacy	135-145 LM/W			
Input Power	100 W			
Viewing Angle	360 degree			
Input Voltage	AC100-277V 50/60Hz			
PFC	>0.9			
Equivalent	200W CFL , 250W MHL/HPS/HID			
Waterproof Rating	IP40			
MATERIALS				
LED Brand	EPISTAR			
LED Type	SMD2835			
LED QTY	728 PCS			
Housing	PC+AL			
Housing color	White+Grey			
OTHERS				
Operating Temperature	-20°C TO 45°C			
Operating Humidity	20%-70% RH			
Storage Temperature	-30℃ TO 80℃			
Storage Humidity	10%-75% RH			
Application	Indoor/Outdoor			
Safety Certification	UL、CUL			
Warranty Time	5 Years			

Remark: The testing data comes directly from the product test.

DATA OF LAMP		PHOTOMETRIC DATA Eff: 147.45 lm/W			.45 lm/W
MODEL		Imax(cd)	1515	S/MH(C0/180)	2.98
NOMINAL POWER(W)	100	LOR (%)	100.0	s/MH(C90/270)	3.01
RATED VOLTAGE (V)	120	TOTAL FLUX(lm)	14620	η UP, DN (C0-180)	21.6,28.4
NOMINAL FLUX(lm)	14619.9	CIE CLASS	DIFFUSE	η UP, DN (C180-360)	21.8,28.2
LAMPS INSIDE	1	η up(%)	43.4	CIBSE SHR NOM	2.00
TEST VOLTAGE (V)	120	η down (%)	56.6	CIBSE SHR MAX	0.00



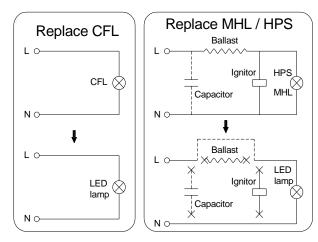
TECHNICAL DATA SHEET



	Size (E39-S)	Size (E39-L)	Qty/ Carton	Net Weight/ Carton	Gross Weight/ Carton
Inner box	300*120*120 MM	320*120*120 MM	1 PC	0.62 KG	0.77 KG
Outer box	495*375*315 MM	495*375*335 MM	12 PCS	7.5 KG	10.4 KG

Notice For User

- Please turn off power before install or change assembly parts.
- The input voltage and lamps should be matched, after connecting the power line, please make sure the wiring section is insulated.
- Make sure to remove or bypass the ballast in the fixtures before install the lamps.
- Use in dry location only. Do not use with dimmers.
- Suitable for use in enclosed luminaires, min. lamp
- compartment dimensions: 440*230*230MM.
- No-professionals, must not install and disassemble the lamps.



Trouble Shootings

Troubles	Check points
Flickering of the lamps	Turn off the power and turn on again in 3 minutes. If same phenomena occur, then call agencies
Out of working	Please check the connection