

MINIM WORKPLACE


PRODUCT GUIDE



Uhuru Design is the Brooklyn-based New American furniture design firm specializing in high-end commercial and tailored residential furniture. Founded in 2004, Uhuru gained attention for its sustainable approach, utilizing reclaimed and found materials through a narrative design process. This design approach generated collections in the Smithsonian and Brooklyn Museums among many others, positioning Uhuru at the forefront of the New American Design movement and contributing to popularizing the "Brooklyn" aesthetic. Uhuru scaled from bespoke residential to mass office furniture, evolving with the growing New York and West Coast startup and commercial real estate scenes, embracing the "resimmercial" office aesthetic—connecting the home, office, and spaces in between. Uhuru focuses on delivering accessible design to mission-driven clients across residential, hospitality, fast casual, office, co-working, architecture, and interior design landscapes.

PRODUCT GUIDE

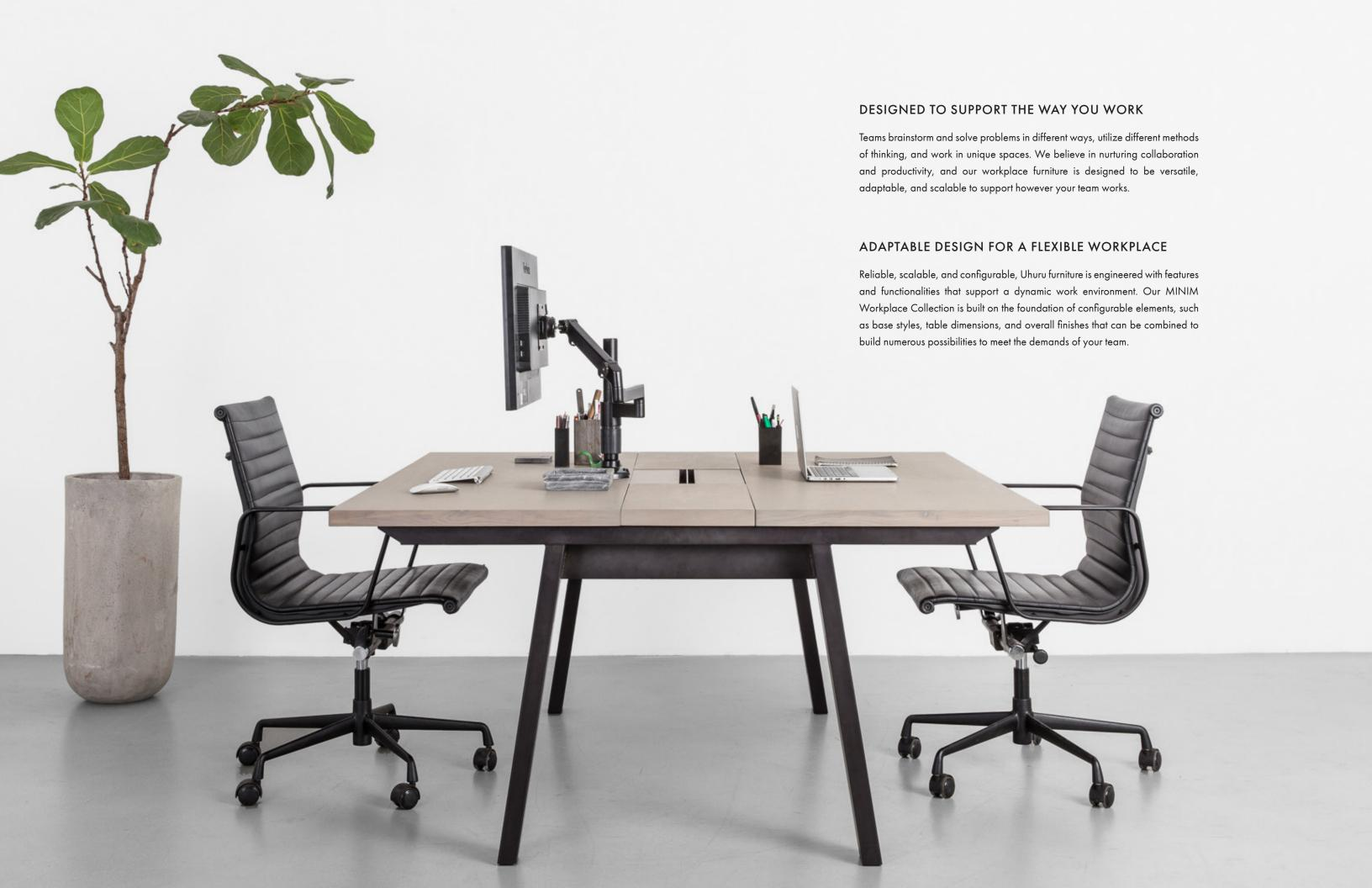
MINIM WORKPLACE | 3



PRODUCT GUIDE

MINIM WORKPLACE

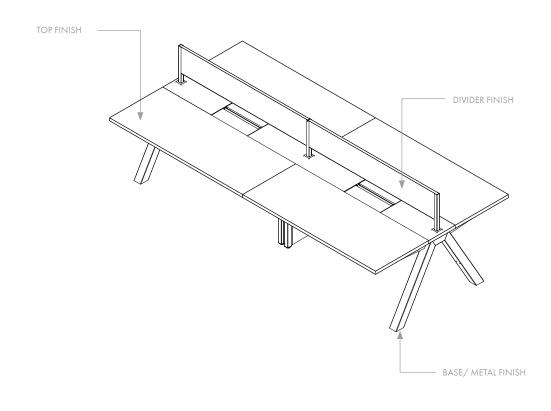
OVERVIEW	P6
MINIM RISE	P10
MINIM FIXED	P14
MINIM STORAGE	P26
TOTEM STORAGE	P42

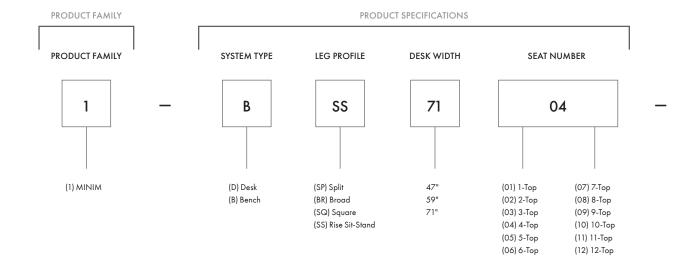


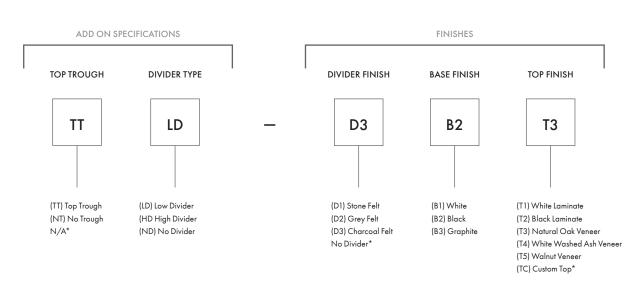
MINIM RISE + FIXED BENCHING CONFIGURATOR

Example Configuration: 1-BSS7104-TTLD-D3B2T3

MINIM Rise Bench - Rise sit-stand base - 71" W top - 4-Top - Top trough - Low divider - Charcoal felt divider - Black base finish - Natural oak veneer top finish







- * Minim Fixed Desk and Bench do not have a top trough. If 'N/A' leave field blank
- * If no divider (ND) is selected, leave 'Divider Finish' field blank
- * If custom top finish is desired, input (TC) into SKU, and notate full custom specification
- * Odd number desk layouts only available for single-sided benching configurations



minim rise sit | stand workstations

MINIM RISE

SIT | STAND WORKSTATIONS

How do you design a sit stand workstation with timeless appeal? We tackled this concept with carefully considered proportions and authentic materials that define our collections. MINIM Rise, our height adjustable system, incorporates an industry leading electronic lift system into its sturdy steel base, seamlessly concealed beneath a variety of work surface options. Rise's lasting design aesthetic is available as a single desk and double-sided benching at multiple widths for a striking and dynamic workplace.



MINIM RISE BENCH



MINIM RISE DESK

MINIM RISE BENCH

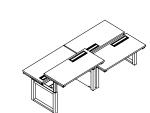
SIZE

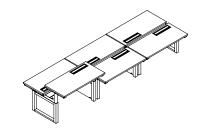
W 47.25" | 1200mm

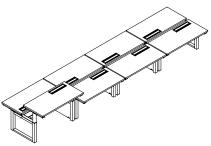
W 59" | 1500mm

W 71" | 1800mm









MINIM RISE DESK


SIZE

W 47,25" | 1200mm

W 59" | 1500mm

W 71" | 1800mm





SHAKE SHACK HQ, NY

MINIM FIXED

STATIONARY WORKSTATIONS

We believe that a commitment to craft, style, and authenticity is just as important in the workplace as it is in the home. Our MINIM Fixed workstations are built upon a collection of elements inspired by our residential roots, such as base styles, surface types, and curated finishes that combine to create numerous possibilities to meet the demands of any team.

SPLIT BASE



BROAD BASE




SQUARE BASE

MINIM FIXED WORKSTATIONS

LEG PROFILES

		BENCH	DESK
Surface D 29.5" 750 mm		D	D
Split BW 38" 967mm H 29.5" 750mm	BW 23.5" 597mm H 29.5" 750mm	BW	H BW
Broad BW 31.5" 799mm H 29.5" 750mm	BW 25" 637mm H 29" 750mm	BW	H BW
Square BW 59.5" 151 mm H 29.5" 750mm	BW 29" 743mm H 29.5" 750mm		н
		BW	BW



DESIGNWORKS COLLECTIVE, TN

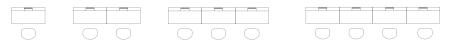
MINIM FIXED WORKSTATIONS

CONFIGURATIONS

Standard Bench W 47.25" | 1200mm W 59" | 1500mm W 71" | 1800mm

Standard Desk

W 47.25" | 1200mm W 59" | 1500mm W 71" | 1800mm









MINIM FIXED WORKSTATION



MINIM RISE TOP TROUGH POWER (ADD-ON ACCESSORY)

MINIM ELECTRICAL

POWER + DATA

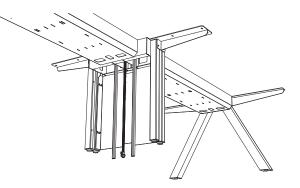
FLOOR INFEED

MINIM Workstations come equipped with two removable panels on each mid leg to accommodate wire from power and data floor cores. Once fed through the leg, the wires can navigate through the troughs for easy installation.

INTERIOR CLEAR DIMENSION FOR MID LEGS

MINIM Fixed - 19" x 4-6"* MINIM Rise - 24" x 5.8"-7.8"*

* Mid leg panels have adjustable slots to expand available clear distance



WALL INFEED

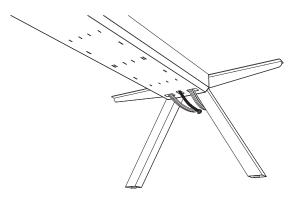
When running MINIM 8-trac electrical from a wall, our system is equipped with three holes at the bottom of each trough; the center for data and the outer two holes for power. Wires can then be fed under the leg and up through the trough cut-outs for easy installation.

EXPOSED WHIP LENGTHS:

47" desk with = 48" or 58" whip length* (length is variable on installation)

59" desk width = 46" whip length

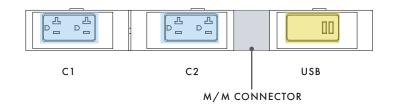
71" desk width = 40" whip length



MINIM ELECTRICAL

WORKSTATION 8-TRAC MODULAR ELECTRIC SOLUTIONS

MINIM FIXED TYPICAL ELEC. CONFIGURATION PER SEAT

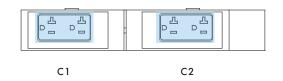


LEGEND:

C1 - DUPLEX RECEPTACLE, CIRCUIT 1 C2 - DUPLEX RECEPTACLE, CIRCUIT 2

USB - USB RECEPTACLE, CIRCUIT 1 (Available upon request)

MINIM RISE TYPICAL ELEC. CONFIGURATION PER SEAT (LOWER TROUGH)



LEGEND:

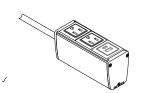
C1 - DUPLEX RECEPTACLE, CIRCUIT 1 C2 - DUPLEX RECEPTACLE, CIRCUIT 2

MINIM ELECTRICAL

WORKSTATION ADD-ON POWER COMPONENTS

TOP TROUGH POWER

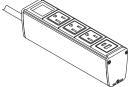
- For MINIM Rise system only.
- To be located within the top trough
- Add-on electrical configuration is specified per seat.





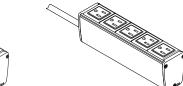


4 PORT POWER
(3) SIMPLEXES
(1) USB A+C



5 PORT POWER
(3) SIMPLEXES
(1) USB A+C

(1) OPEN DATA



5 PORT POWER (5) SIMPLEXES

8-TRAC ADD-ON POWER COMPONENTS

- For MINIM Fixed system only.
- Add-on electrical configuration is specified per seat.



USB RECEPTACLE




*ADDITIONAL CIRCUIT 3 DUPLEX

AVAILABLE UPON REQUEST.




SIMPLEX & USB A+C RECEPTACLE

*ADDITIONAL CIRCUIT 3 OPTION AVAILABLE UPON REQUEST.

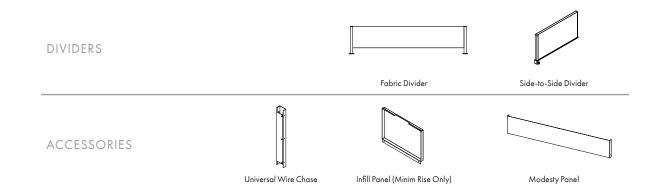



SHAKE SHACK HQ, NY

FINISHES



ACCESSORIES





MINIM STORAGE EXTENSION UNIT

MINIM STORAGE

MINIM Storage has a vast array of options, curated for personal, team, and shared storage. Mix and match to lay out a storage wall in a private office, combine units to create accessible storage in an open plan workspace, or configure a custom solution for your meeting room. MINIM Storage is designed to incorporate seamlessly into our desk and benching systems or stand on its own.

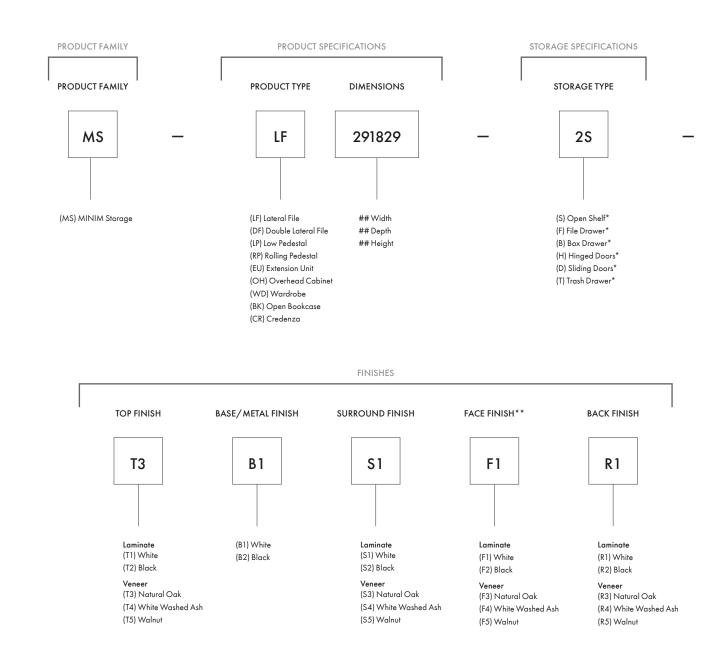
PRODUCT GUIDE MINIM STORAGE | 27

CONFIGURATIONS

Example Configuration: MSLF-291829-2S-T3B1S1F1R1

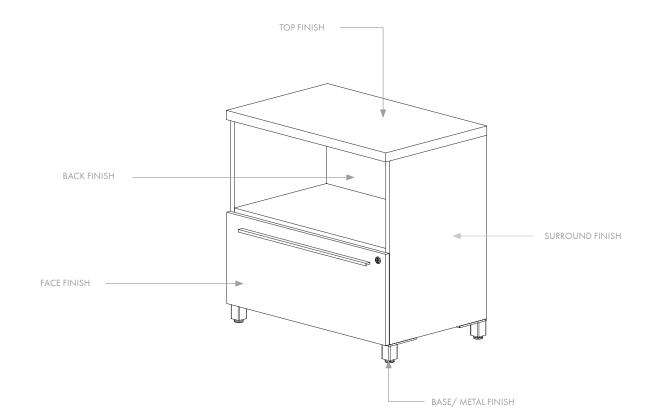
MINIM WORKPLACE | STORAGE

MINIM Storage - Lateral file - 29" W \times 18" D \times 29" H - 2 open shelves - Natural oak veneer top finish - White base finish - White laminate surround finish - White laminate face finish - White laminate back finish



Notes:

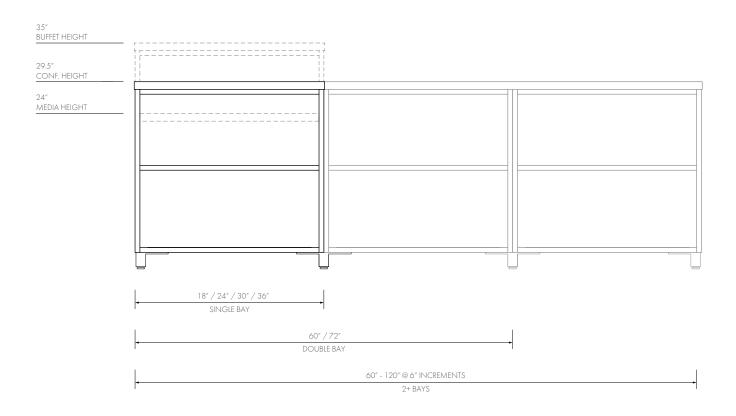
- Base/metal finish includes hardware finish
- *Storage types are indicated with quantity and direction (if applicable)
 EX: 2 Shelves = 2S,2 shelves on left side and 2 file drawers on right side = L2S-R2F
- **Face Finish indicates shelf finish for open units
- Extension units only available on MINIM Fixed Benching





WIDE RANGE OF STORAGE SOLUTIONS

Our Minim storage is built on modularity and proportions. All of our storage units stem from our base lateral file module and can be stacked for alternative storage options and configurations.



otes:

- Shared tops over 96" will have a seam
- Stacked units share a mid leg at interior connections
- Buffet height (35") only available in Crendeza configurations
- Refer to 'Sizes' section for availble dimensions, storage options and
- Not applicable with Rolling Pedestals, Low Pedestals, Overhead Cabinets, Extension Units, Wardrobes or Open Bookcases



LATERAL FILE, 2 HIGH | FILE/FILE



LATERAL FILE, 2 HIGH | OPEN/FILE



LATERAL FILE, 3 HIGH | OPEN/OPEN/FILE



LATERAL FILE, 3 HIGH | OPEN/OPEN/OPEN



LATERAL FILE, 2 HIGH | OPEN/OPEN



LATERAL FILE, 2 HIGH | HINGED DOORS



DOUBLE LATERAL FILE, 2 HIGH | FILE/FILE/FILE



DOUBLE LATERAL FILE, 2 HIGH | OPEN/FILE/OPEN/FILE



LATERAL FILE, 2 HIGH | BOX/BOX/BOX



LATERAL FILE, 2 HIGH | TRASH DRAWER



DOUBLE LATERAL FILE, 2 HIGH | HINGED DOORS



DOUBLE LATERAL FILE, 2 HIGH | HINGED DOORS/OPEN



LATERAL FILE, 3 HIGH | FILE/FILE/FILE



LATERAL FILE, 3 HIGH | OPEN/FILE/FILE



DOUBLE LATERAL FILE, 2 HIGH | OPEN/OPEN/OPEN/OPEN



DOUBLE LATERAL FILE, 2 HIGH | OPEN/HINGED DOORS



CREDENZA | MEDIA HEIGHT OPEN/FILE - OPEN/FILE - OPEN/FILE



CREDENZA | CONFERENCE HEIGHT BOX/BOX/BOX - OPEN/OPEN - BOX/BOX/BOX





LOW WARDROBE | HINGED DOOR



CREDENZA | BUFFET HEIGHT HINGED DOORS - FILE/FILE - HINGED DOORS



ROLLING PEDESTAL | BOX/BOX/FILE



TALL WARDROBE | HINGED DOOR



OPEN BOOKCASE | OPEN/OPEN/OPEN



LOW PEDESTAL | OPEN/OPEN



LOW PEDESTAL | OPEN/BOX/FILE



OPEN BOOKCASE | OPEN/OPEN/OPEN/OPEN



UPPER OPEN BOOKCASE | OPEN/OPEN/OPEN (UPPER STORAGE UNIT)



OVERHEAD CABINET | SLIDING DOORS



extension cabinet | sliding doors

PRODUCT GUIDE MINIM STORAGE | 35





SIZES

LATERAL FILE, 2-HIGH

WIDTH	18"	24"	29.5"	36"
DEPTH	18 <i>.75</i> "	24"		
HEIGHT	24"	29"		

^{*}Includes Lock

*Trash drawer only available in 18" and 24" widths











Trash Drawer

LATERAL FILE, 3-HIGH

WIDTH	29.5"	36"
DEPTH	18 <i>.75</i> "	24"
HEIGHT	42"	









*Includes Lock

DOUBLE LATERAL FILE, 2-HIGH

WIDTH	60"	72"
DEPTH	18.75"	24"
HEIGHT	24"	29"

^{*}Includes Lock







Open/File/Open/File Open/Open/Open/Open



File/File/File/File





Hinged Doors/Hinged Doors Hinged Doors/Open

LOW PEDESTAL

WIDTH	36"
DEPTH	20"
HEIGHT	15.75"

*Includes Lock



Box/File/Open

^{*} Box/Box/Box only available at 29" height

CREDENZA

WIDTH	60"	66"	72"	78"	84"	90"
	96"	102"	108"	114"	120"	
DEPTH	18 <i>.75</i> "	24"				
HEIGHT	24"	29"	35"			

^{*}Includes Lock







OVERHEAD CABINET

WIDTH	47"	54"	60"	66"	<i>7</i> 1"	<i>7</i> 8"	84"
DEPTH	15"						
HEIGHT	15"						



ROLLING PEDESTAL

WIDTH	15"
DEPTH	20"
HEIGHT	25"





EXTENSION UNIT

WIDTH	59"
DEPTH	15"
HEIGHT	16.375"





Sliding Doors

SIZES

LOW WARDROBE

WIDTH	18"	24
DEPTH	18 <i>.75</i> "	24
HEIGHT	48"	



*18.75" deep units include x1 coat hook *24" deep unit include x1 coat rod

TALL WARDROBE

WIDTH	18"	24"
DEPTH	18. <i>75</i> "	24"
HEIGHT	72"	



OPEN BOOKCASE

WIDTH	18"	24
DEPTH	18.75"	24
HEIGHT	48"	72





Open/Open/Open

Open/Open/Open/Open

UPPER OPEN BOOKCASE

WIDTH	29.5"	36"
DEPTH	15"	
HEIGHT	42"	48"




Open/Open/Open

^{*}Comprised of individual Lateral File units with shared top

^{*}Top lengths over 96" to have a seam

^{*18&}quot; deep units include x1 coat hook *24" deep unit include x1 coat rod




MINIM STORAGE

FINISHES

TOP






Wood Veneer (03) Natural Oak (04) White Washed Ash (05) Walnut

(01) White Laminate (02) Black Laminate


SURROUND/FACE/BACK








Laminate



Wood Veneer (03) Natural Oak (04) White Washed Ash (05) Walnut

BASE В1 В2

Metal (B1) White (B2) Black



TOTEM STORAGE

Inspired by minimalist sculpture and modular forms, our Totem Rolling Pedestals are designed to neatly tuck underneath workstations with hidden wheels. Its built-in surface tray keeps supplies handy, while the top drawer is great for small personal items. The bottom drawer is compatible with letter and legal filing and is spacious enough to stow backpacks or other personal items. The Totem Rolling Pedestal is the perfectly sized cabinet offering an ideal and sculptural choice for personal deskside storage.

PRODUCT GUIDE TOTEM STORAGE | 43



TOTEM STORAGE OPTIONS

SIZES

TOTEM SLIM ROLLING PED

WIDTH	12.75"
DEPTH	19.5
HEIGHT	24"




*Includes Lock

TOTEM STANDARD ROLLING PED

WIDTH	15. <i>75"</i>	
DEPTH	19.5"	
HEIGHT	20.5"	



FINISHES



Metal (10) Black (11) White

PRODUCT GUIDE TOTEM STORAGE | 45

^{*}Includes Lock

^{*} We offer Totem Storage in dimensions that contribute toward satisfying Feature #89.3 Adaptable Spaces under the WELL Building Standard®



718.855.6519
info@uhurudesign.com
@uhurudesign

UHURUDESIGN.COM

Copyright © 2023 Uhuru Design