


AVRO INDIA LTD.

Investor Presentation Q3 FY23



AVRO @ A GLANCE



Incorporated in 1996 and established manufacturing facilities in 2002, AVRO INDIA LIMITED is engaged into manufacturing of high quality Plastic moulded Furniture. The company is based out of Ghaziabad, Uttar Pradesh.

The company sells it's products under brand names AVRO & AVON on PAN India basis through Online & Offline mode. The company is having one of the largest product range in the industry and AVRO is the first company in India which provides 3 year guarantee on selected product range





20+ Years experience



Among Top 5 Plastic Products manufacturer



200+ SKUs



20,000+ Retail
Touch Points



PAN India Presence



Served 5 Cr+ Families



Top Selling Brand on Amazon



6,500+ ZIP Code Covered



Reasonable Pricing



FY22

Revenue – ₹ 65.20 Cr

EBITDA – ₹ 5.61 Cr

PAT – ₹ 2.97 Cr



FY22 ROE -20% ROCE - 19%



5 Year CAGR (FY18 – FY22)

Revenue – 25%

EBITDA – 20%

PAT – 37%

WHAT DRIVES US

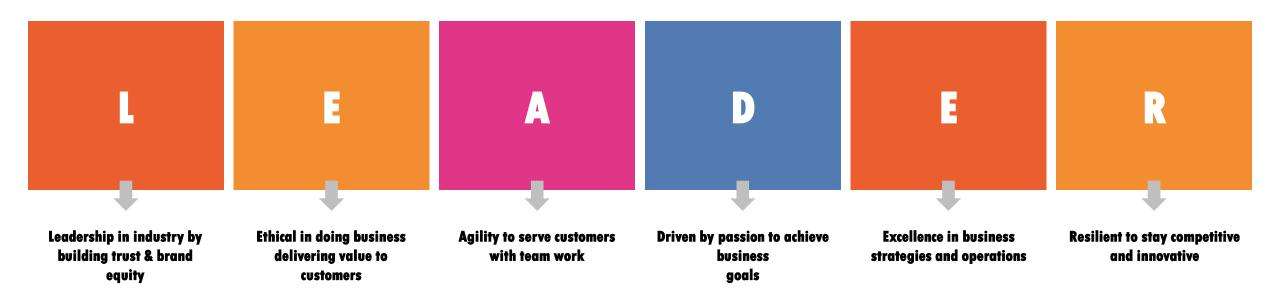




To become an industry leader delivering affordable, durable and sustainable furniture products for industry and household.

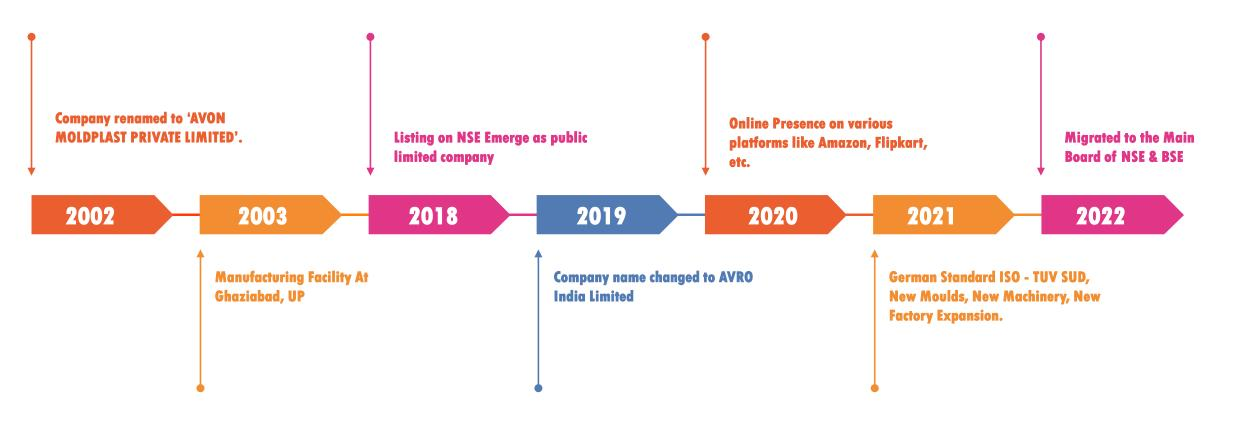


To run a sustainable business for collective and inclusive growth for all stakeholders.



TIME LINE









MR. SUSHIL KUMAR AGGARWAL (Chairman)



MR. SAHIL AGGARWAL (Managing Director)



MR. NIKHIL AGGARWAL (Whole Time Director)



MS. ANITA AGGARWAL (Non Executive Director)



MR. PAWAN DIXIT (Independent Director)



MR. SUSHIL KUMAR GOYAL (Independent Director)



MS. RICHA KALRA (Independent Director)



MS. VANDANA GUPTA (Independent Director)

INFRASTRUCTURE















Certified Quality & System of ISO 9001:2015 & TUV SUD

Use of Best In Class Injection Moulding Machines





HELPING ENVIRONMENT BY BEING SUSTAINABLE









More than 25
products design
registered from the
Trademark Registry
Of India



















Certified by renowned world-wide organization for operational excellence by TUV SUD





AWARDS & RECOGNITION




















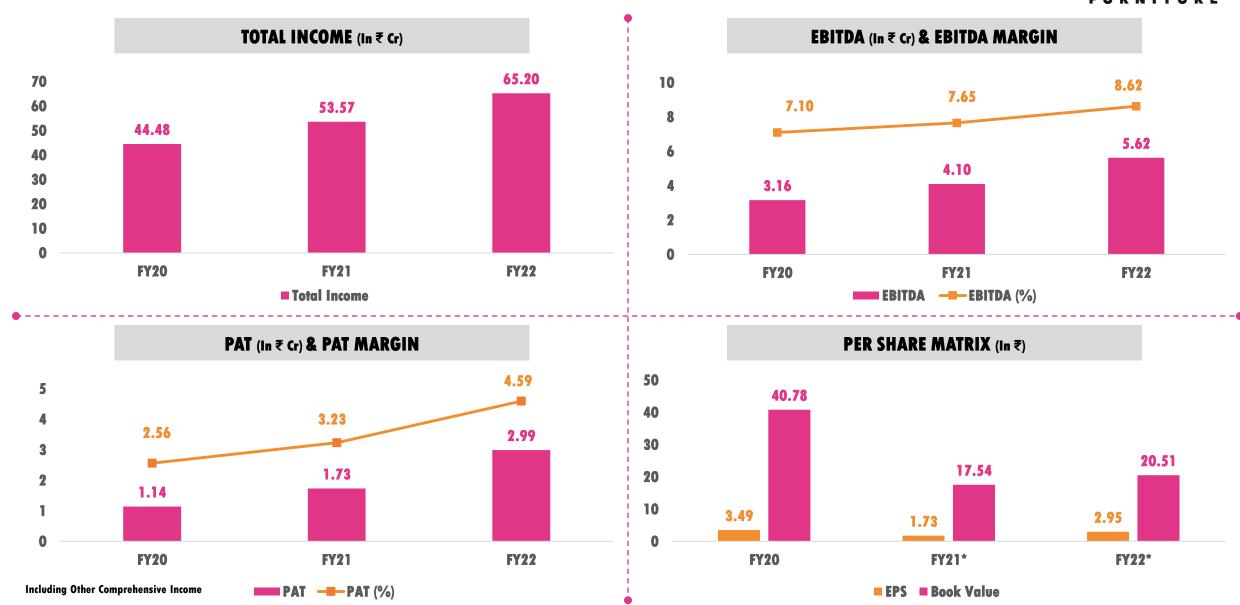






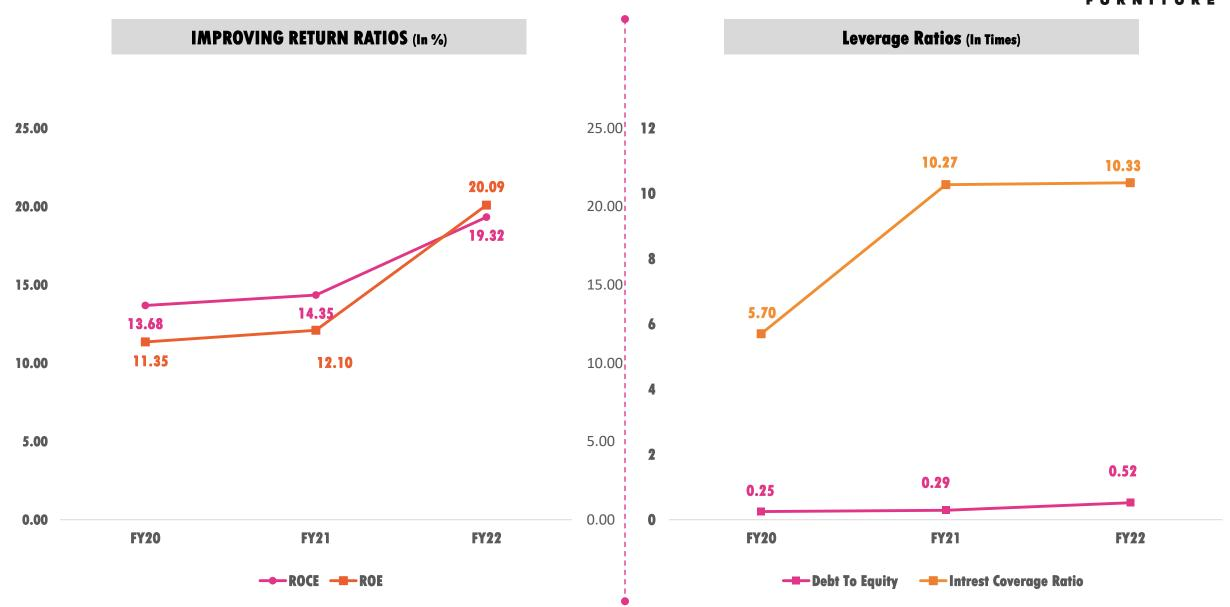
KEY FINANCIAL HIGHLIGHTS





KEY FINANCIAL HIGHLIGHTS





KEY FINANCIAL HIGHLIGHTS



NSE: AVROIND BSE: 543512 | ISIN: INE652Z01017

 Source - NSE

 As on 10-02-2023

 Share Price (₹)
 135.65

 Market Capitalization (₹ Cr)
 135.83

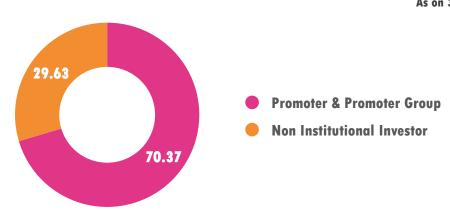
 No. of Shares Outstanding
 1,00,87,400

 Face Value (₹)
 10

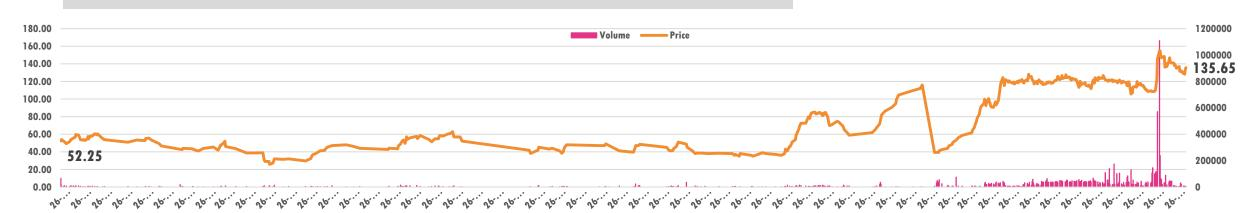
 52 week High-Low (₹)
 162.00 – 74.65

SHARE HOLDING PATTERN

As on 31-12-2022



SHARE PERFORMANCE FROM 26 JULY 2018 TO TILL 10 FEBRUARY 2023



Bonsu Issue Of 21:10 On 4 February 2022



PRODUCT PORTFOLIO



















ALMIRAH

BEST SELLING PRODUCTS

















3195

UNIQUE, ROBUST & REGISTERED DESIGNS

















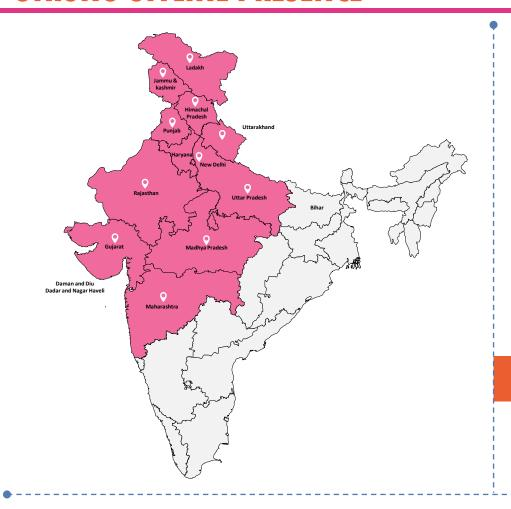






STRONG OFFLINE PRESENCE





Available across North India

200+ Distributors

Present at more than 20,000 Furniture Dealer

Catering to more than 45Cr population

INSTITUTIONAL CUSTOMERS





WHY CONSUMER LIKE AVRO



Very Large Product Range

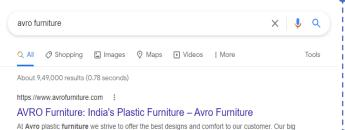
Durable Quality

Reasonable Pricing Then Competition

3 years guarantee On selected products

STRONG ONLINE PRESENCE





offering of products such as- chairs, table, ...

https://www.amazon.in > Chairs-AVRO-FURNITURE-L...



Online shopping for Furniture from a great selection of Armchairs, Folding Chairs, Stacking Chairs, Rocking Chairs & more at everyday low prices.

Avro - Plastic: Furniture - Amazon.in

Results 1 - 24 of 241 — AVRO Furniture|1101 Plastic Chair|Set of 2|Matt and Gloss Pattern |Plastic Chairs for Home, Living Room|Bearing Capacity up to 200Kg | ...

Avro Furniture Chairs Online at Best Prices on Flipkart

Buy **Avro Furniture** Chairs Online: Buy Chairs Online from the trendy and durable collection of plastic, wooden, office, study chairs and many more.

https://www.indiamart.com > avrofurniture

AVRO India Limited - Manufacturer of Avro Molded Plastic ..

Avro Molded Plastic Chairs, Avro Stylish Plastic Stools & Avro Molded Plastic ... The company provides wide range of plastic injection molded furniture to ...

**** Rating: 4.1 · 115 votes

Product Type: Chairs Plastic Chairs

https://www.snapdeal.com > ... > Chairs > Plastic Chairs

AVRO furniture PLATINUM RATTAN CHAIR Plastic Outdoor ...

Modern Design – AVRO Chairs comes with modern design which will easily fit in your modern

lifestyle and homes so, your home look elegant and classy.

Color: Brown

Assembly Type: Pre-assembled



indiamart

snapdeal









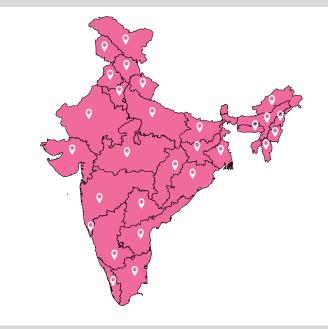


SHOPCLUES §

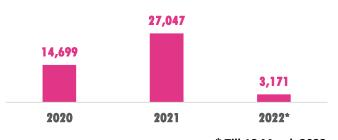








ONLINE ORDERS



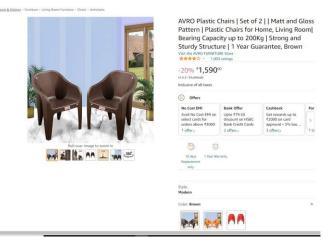
* Till 12 March 2022

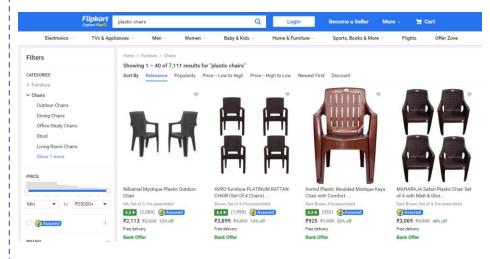
AMONG BEST SELLING BRANDS ONLINE

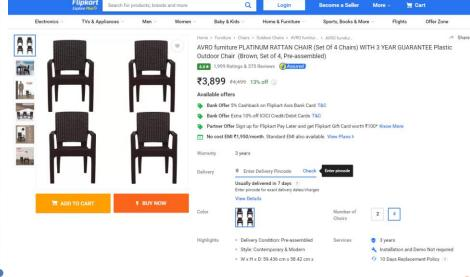












MIX OF TRADITIONAL & NEW GEN MARKETING



























STRONG SOCIAL MEDIA MARKETING FOR BRAND RECALL







AVRO

Happy Easter



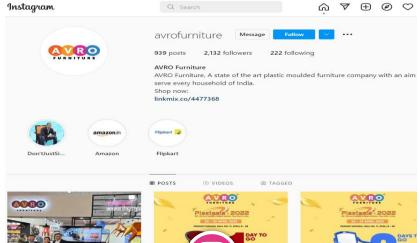
AVRO

ये है सबकी जिम्मेदारी

डालें वोट सभी नर-नारी







ONLINE MARKETING CAMPAIGNS & CONTEST



AVRO

For Your Kid's Room

















क्या एवरो फर्नीचर बच्चों की कुर्सी और देवल भी उपलब्ध कराता है?

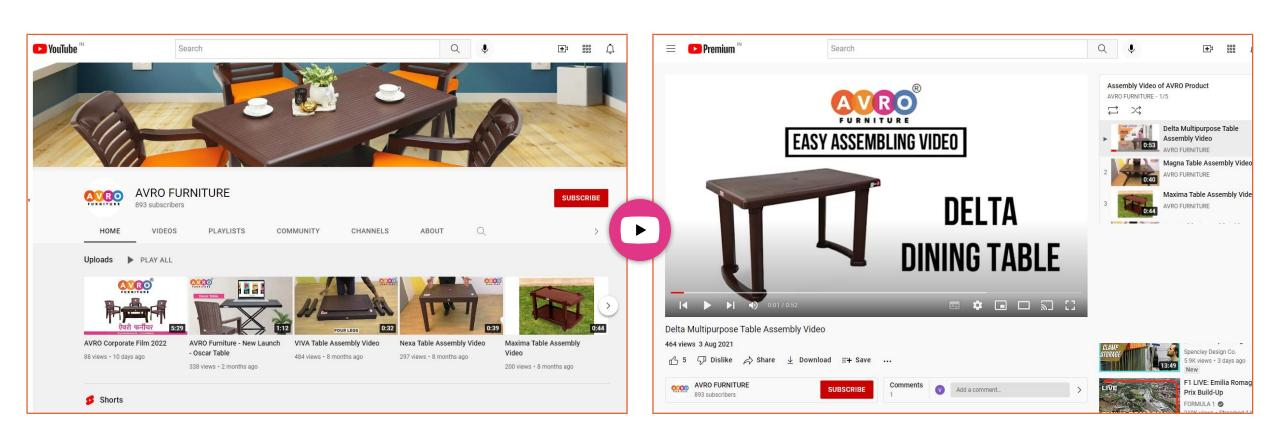



AVRO

A. Dacer B. Nexo

YOUTUBE VIDEOS FOR PRODUCT DEMOS & ASSEMBLY







INDUSTRY OVERVIEW



By 2030, Indian middle class is expected to have the second largest share in global consumption at 17%.

The plastic furniture industry is estimated to be close to Rs 6000 crore industry pan India by organized and unorganized manufacturers in 2022.

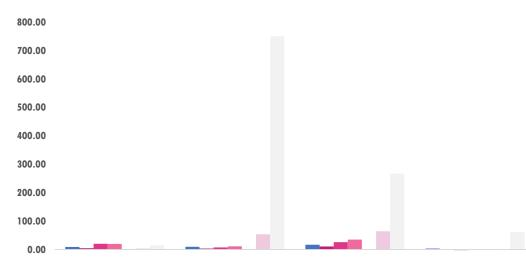
Increasing demand for low-cost, lightweight, and durable plastic furniture in various end-use sectors is driving end-users to adopt plastic furniture instead of traditional, wooden or metal furniture.

There is a growing demand of approx 15% PA organic and will continue to grow for decades due to the versatile nature of the product.

Plastic furniture industry is also saving forests.



PEER COMPARISON



-100.00	Avro India Limited	Nilkamal Limited	Supreme Industries Limited	Prima Plastics Limited
■ EBITDA Margin	8.62	9.34	16.85	3.39
■ PAT Margin	4.56	3.20	10.45	-1.53
■ ROE%	20.09	7.30	25.95	-2.50
■ ROCE%	19.32	11.25	34.53	0.47
■ Debt To Equity (X)	0.53	0.15	0.00	0.75
■EPS ₹	2.95	53.14	63.90	-1.56
■ Book Value ₹	14.37	750.42	266.66	60.95

l	Total Income ₹ Cr		65.20	2,493,96	7.840.51	111.23
L		. i	05.20		7,040.31	111.49

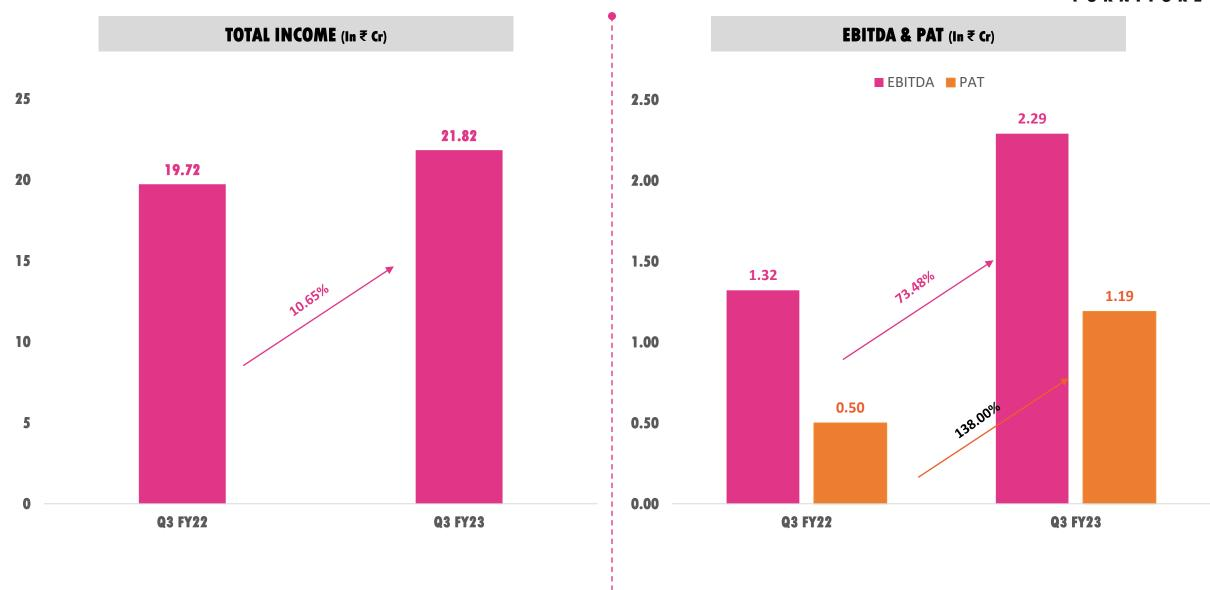
Data for FY22

Source — ACE Equity



QUARTERLY PERFORMANCE HIGHLIGHTS





Q3 FY23 Results Highlight



						In ₹ Cr
Particulars	Q3 FY23	Q3 FY22	Y-0-Y %	9M FY23	9M FY22	Y-0-Y%
Net Sales	21.19	19.69		62.91	46.40	
Other Income	0.63	0.03		0.78	0.13	
Total Income	21.82	19.72	10.65%	63.69	46.53	36.88%
Expenses						
Raw Material costs	16.47	14.89		48.36	34.93	
Employee Benefit Expenses	0.37	0.30		0.99	0.97	
Other Expenses	2.69	3.21		7.79	7.99	
Total Expenditure	19.53	18.40		57.15	43.89	
EBIDTA	2.29	1.32	73.48%	6.55	2.64	148.11%
EBIDTA(%)	0.10	0.07		0.10	0.06	
Interest	0.28	0.07		0.70	0.28	
Depreciation	0.45	0.28		1.26	0.87	
PBT	1.56	0.97	60.82%	4.59	1.49	208.05%
TAX Expense (Including Deferred Tax)	0.37	0.47		1.31	0.57	
Net Profit	1.19	0.50	138.00%	3.28	0.93	252.69%
NPM(%)	0.05	0.03		0.05	0.02	

PROFIT & LOSS STATEMENT



In ₹ Cr

			in ₹ Cr
Particulars	FY20	FY21	FY22
Net Sales	44.07	53.27	64.74
Other Income	0.41	0.30	0.46
Total Income	44.48	53.57	65.20
Expenses			
Raw Material costs	37.00	43.46	47.75
Employee Benefit Expenses	1.11	1.33	1.28
Other Expenses	3.21	4.67	10.56
Total Expenditure	41.32	49.46	59.59
EBIDTA	3.16	4.11	5.61
EBIDTA(%)	7.17	7.67	8.62
Interest	0.30	0.26	0.41
Depreciation	1.45	1.44	1.28
PBT	1.41	2.41	3.92
TAX Expense (Including Deferred Tax)	0.27	0.66	0.95
Reported Net Profit	1.14	1.75	2.97
NPM(%)	2.59	3.27	4.56

BALANCE SHEET



In ₹ Cr

Equities & Liabilities	FY20	FY21	FY22
Equity	3.25	3.25	10.09
Reserves	10.02	14.44	10.60
Total Equity	13.27	17.69	20.69
Non-current Liabilities			
Long-term borrowing	0.99	0.50	1.17
Deferred tax Liabilities	0.00	0.00	0.00
Other long terms Liabilities	0.00	0.00	0.00
Long-term provision	0.06	0.08	0.08
Total Non Current Liabilities	1.05	0.58	1.25
Current Liabilities			
Short-term borrowings	1.61	3.65	6.51
Trade payables	2.77	2.34	7.91
Other current liabilities	0.58	0.63	0.95
Short-term provision	0.37	0.01	0.01
Total Current Liabilities	5.33	6.63	15.38
Total Liabilities	19.65	24.90	37.32

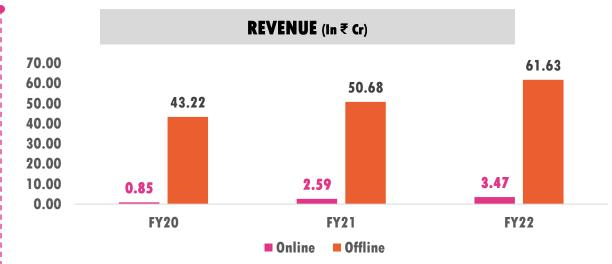
Assets	FY20	FY21	FY22
Non Current Assets			
Fixed assets	8.15	10.46	12.15
Non-current investments	0.00	0.00	0.00
Other Non-Current Financial Assets	0.00	0.00	0.00
Other non-current assets	0.28	0.27	0.28
Total Non Current Assets	8.43	10.73	12.43
Current Assets			
Inventories	1.44	1.69	5.05
Trade receivables	8.12	10.79	18.64
Cash & Bank Balance	0.20	0.39	0.45
Other Current Financial Assets	0.37	0.32	0.13
Current Tax Assets (Net)	0.00	0.07	0.00
Other current assets	1.10	0.13	0.26
Total Current Assets	11.22	14.17	25.16
Total Assets	19.65	24.90	37.32

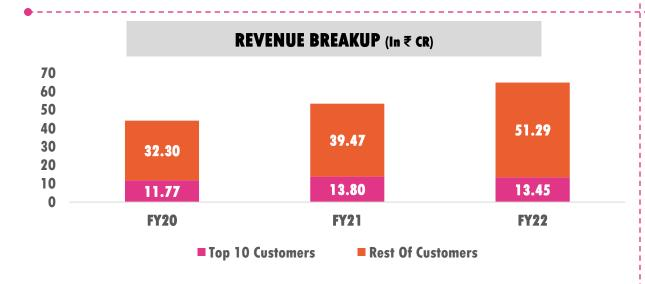
REVENUE ANALYSIS

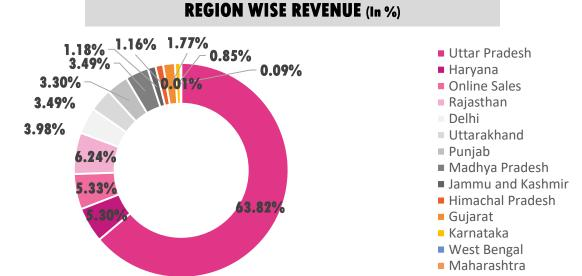


32









SAFE HARBOR STATEMENT



In ₹ Cr

This presentation and the accompanying slides (the "Presentation"), which have been prepared by AVRO India Limited (the "Company") solely for information purposes and do not constitute any offer, recommendation or invitation to purchase or subscribe for any securities, and shall not form the basis or be relied on in connection with any contract or binding commitment what so ever. No offering of securities of the Company will be made except by means of a statutory offering document containing detailed information about the Company.

This Presentation has been prepared by the Company based on information and data which the Company considers reliable, but the Company makes no representation or warranty, express or implied, whatsoever, and no reliance shall be placed on, the truth, accuracy, completeness, fairness and reasonableness of the contents of this Presentation. This Presentation may not be all inclusive and may not contain all of the information that you may consider material. Any liability in respect of the contents of, or any omission from, this Presentation is expressly excluded.

Certain matters discussed in this Presentation may contain statements regarding the Company's market opportunity and business prospects that are individually and collectively forward-looking statements. Such forward-looking statements are not guarantee of future performance and are subject to known and unknown risks, uncertainties and assumptions that are difficult to predict.

These risks and uncertainties include, but are not limited to, the performance of the Indian economy and of the economies of various international markets, the performance of the industry in India and world-wide, competition, the company's ability to successfully implement its strategy, the Company's future levels of growth and expansion, technological implementation, changes and advancements, changes in revenue, income or cash flows, the Company's market preferences and its exposure to market risks, as well as other risks.

The Company's actual results, levels of activity, performance or achievements could differ materially and adversely from results expressed in or implied by this Presentation. The Company assumes no obligation to update any forward-looking information contained in this Presentation. Any forward-looking statements and projections made by third parties included in this Presentation are not adopted by the Company and the Company is not responsible for such third party statements and projections.



Thank You

Avro India Ltd.

A-7/36-39, South of G.T.Road, **Industrial Area** (Opp. Rathi Udyog Ltd.), **Electrosteel Costing** Compound, Ghaziabad- 201-009

(UP), India

Phone: 0120-4376091

Website: avrofurniture.com **E-mail:** info@avrofurniture.com





Kirin Advisors Pvt. Ltd.

713-B, Lodha Supremus II,

Wagle Estate,

Thane West – 400 604.

Phone: +91 22 4100 2455

Website: www.kirinadvisors.com

E-mail: info@kirinadvisors.com