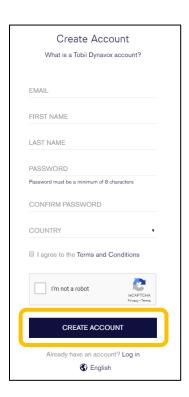


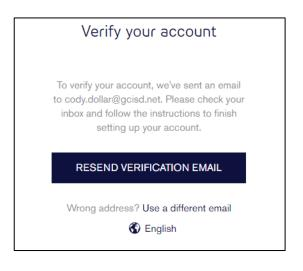


Registering for a FREE 30-Day Trial

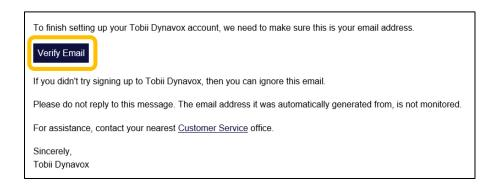
This tutorial covers how to register for a free 30-day trial of Boardmaker Online.

- 1. Go to https://boardmakeronline.com.
- 2. Fill out the form. Select Create Account. Once complete, you will see a screen asking you to verify your account by checking your email.





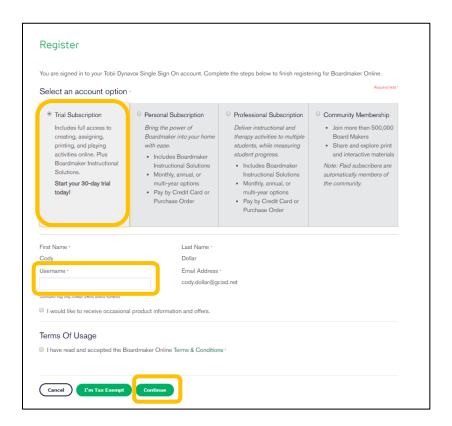
3. Check your email for an email from Tobii Dynavox. Select Verify Email in the body of the email.



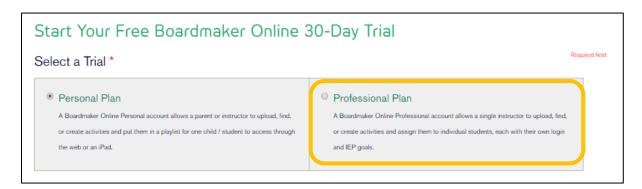
4. This will direct you back to the Boardmaker page. Select Log in.



- 5. On the registration page, select Trial Account. **Create a username**. Read the Terms and Conditions and check the box.
- 6. Select Continue.



7. Choose Professional Plan.

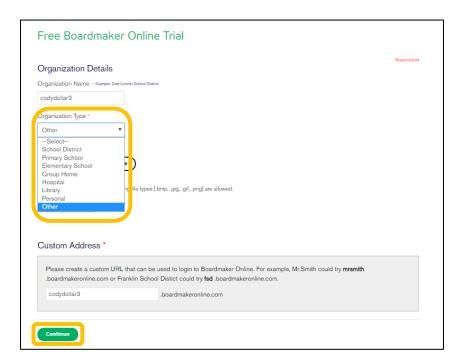


- 8. Check Add this Solution to add Bookbridge and Expedition Education to your trial.
- 9. Read the Terms of Service Conditions and Check the box.
- 10. Select Continue.



11. Choose your Organization Type.

12. Select Continue.



13. Select your State standards and Select Get Started.

