Installation Instructions



DUCATI PANIGALE LOWER RADIATOR GUARD

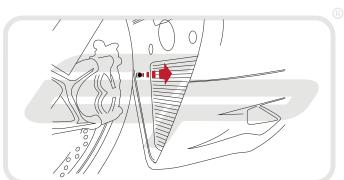
Product Reference - 10054

Kit Contents

- A 1 x Radiator Guard
- B 1 x Neoprene Foam (Cut to 20mm)
- © 2 x M5 15 Socket Button Head Screws



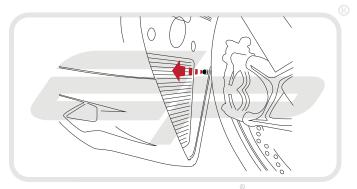








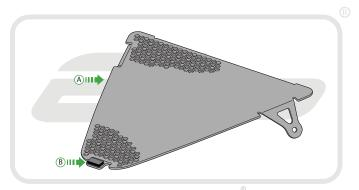






3

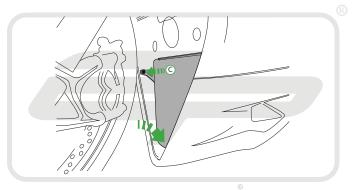








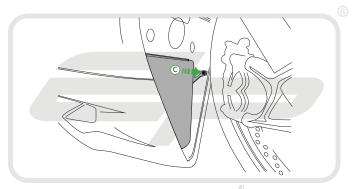


















ESSENTIAL CHECKS 🔨



It is recommended that periodic inspections are made to ensure that dirt and debris have not become trapped between the guard and the radiator/oil cooler. Such dirt and debris would reduce the cooling efficiency of the radiator/oil cooler.

It is recommended that periodic inspections are made to ensure that all fixings are fully tightend.

