
## Amazing Forge: amazingforge.com.au Instructions AF-1702 WTC Terrain



1. Congrats on purchasing our WTC set. Please check that all parts are there. The following is a parts count:

- wide 3 Tier wall section x3
- short 3 Tier wall section x3
- wide 2 Tier wall section x3
- short 2 Tier wall section x3
- Large platform x18
- Small platform (for 3 Tier building) x3
- Small platform (for 2 Tier building) x3
- Vents x2
- Cargo container ends x12
- Cargo container sides (amazing forge logo) x12
- Cargo container top/bottom x12
- Forest base x2
- Tree bottom insert x4
- Tree top insert x4


2. Each 3 Tier building consist of 2 wall sections; 2 large platforms for the bottom and middle tier; and 1 small platform for the top tier. These fit as shown below.









3. Each 2 Tier building consist of 2 wall sections; 1 large platform for the bottom tier; and 1 small platform for the window sill. These fit as shown below.





4. Each cargo containers consist of 2 ends, 2 sides, 2 top and bottoms. These should fit as shown below.





5. Each forest set consist of 1 forest base; 2 tree top inserts and 2 tree bottom inserts. These fit as shown below.



