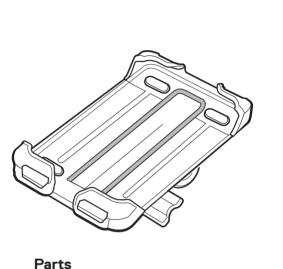
delta

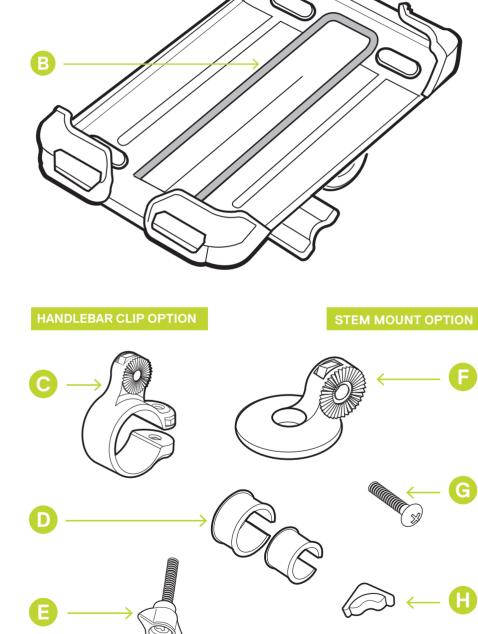
Assembly video Visit designbydelta.com/downloads



Smartphone Holder

Assembly instructions HL6002/HL6500







- x1 Phone Holder
- x1 Bungee
- x1 Handlebar Clamp
- x2 Rubber Shim
- x1 Thumb Screw
- x1 Stem Mount
- x1 Short Bolt
 - x6 Foam Inserts

Tool Required Phillips Head Screwdriver

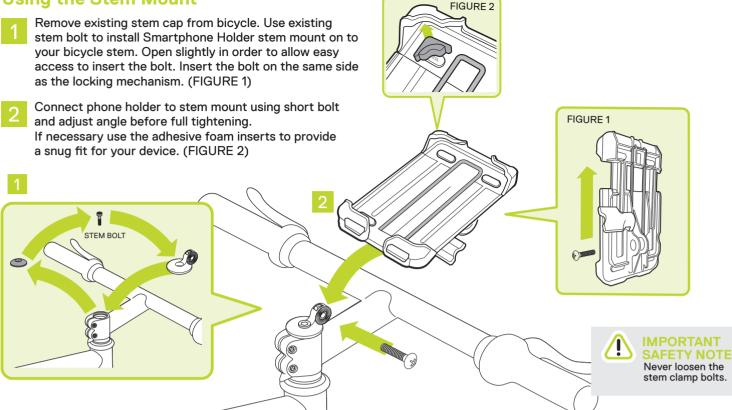


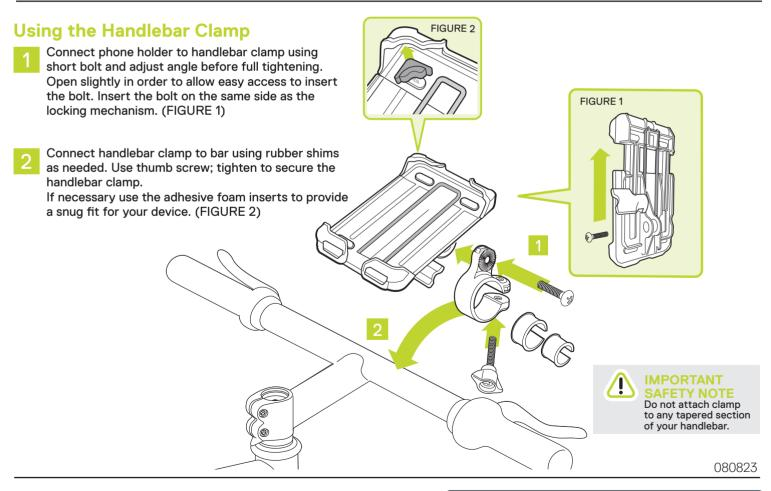


WARNING

Using phone device while riding can cause accidents resulting in serious injury. Important: Nuts and bolts can loosen over time, resulting in serious danger should the item fall off while in motion. Check frequently to ensure all bolts are properly tightened. Ensure the device fits snugly in the holder before riding. Not for off-road use.

Using the Stem Mount





Delta Cycle Corporation

36 York Avenue, Randolph, MA 02368 USA 800-474-6615 / www.designbydelta.com

Service: Please do not return to store; for immediate response email service@designbydelta.com

