

www.wigglywigglers.co.uk



Contents

Contents			
	The Wiggly Hedge Fund		
	Top 5 Sellers		
7 8 10 11	Our Latest Finds Gift Subscriptions Bokashi Organko Essential Barley Straw for Ponds Insect Houses		
	Garden & Wildlife		
12	Adding Worms to your Garden		
14	Caring for Hedgehogs & Ducks		
	Composting Solutions		
16	Which Composter is for me?		
17 22	New Garden + Hot Composters		
24	Urbalive Worm Composters Urbalive Extras & Spares		
27	Worm Composting Tips		
29	Rescuing your Wormery		
30	Subpod In-Garden Composter		
34	Composting with Bokashi		
36	Bokashi Organico Composters		
38	Bokashi Active Bran		
38	Using Bokashi in your Garden		
39	Bokashi Step by Step		
40	Bokashi Bin Spares + Extras		
	Birdseed		
42	Feed the Birds		
43	Why Buy from Wiggly		
44	Straight Birdseed		
46	Wiggly Seed Mixes		
49 54	Suets + Live Food Fats & Suets Live Food		
	N. ()		
60 62	Nesting + Feeders Nesting Solutions Feeding Solutions		
65	How to Order		
66	Delivery Details		
67	Order Form		

Our Winning Ways ...

We may be a small business but that doesn't stop our team from winning a few cracking accolades: Here's a few top awards that we are past winners of:

The Marketing Trailblazer award for the Growth Accelerator The Brave and The Bold Awards

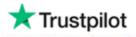
The Global Winners of the Dell Small Business Excellence Award

The Food and Farming Industry Rural Business Development Award Winner

The Farmers' Weekly Alternative Enterprise Award Winner

The Federation of Small Businesses' British Small Business Champions

The Big Tick Rural Action Award





If you need any more help please pop online to our Wiggly Wizard wiggly-wigglers-faq.malcolm.app

Prices include VAT at the current rate where appropriate (Our VAT number is 594 4591 95). Our Prices may vary. E & OE

Wiggly Wigglers acknowledge any trademarks used in this brochure as the property of their respective owners

2022/23 Edition.



Welcome to the latest Wiggly Catalogue. We hope you will find inspiration inside these pages to support you to recycle your organic waste, to provide food and support your wildlife and to make your own fabulous compost.

By supporting us you are also helping our whole farm to be sustainable, and you are part of our journey into regenerative agriculture based on five main principals:

- · Don't disturb the soil. ...
- · Keep the soil surface covered. ...
- · Keep living roots in the soil. ...
- · Grow a diverse range of crops. ...
- · Bring grazing animals back to the land.

By focussing on our soil and giving up ploughing we will be helping our own worms and reducing the need for fertiliser and chemicals. This way we are committed to becoming a carbon neutral farm, and thanks to you have planted over 500 metres of hedging in the past year, made a good size wildlife pond, and planted over 200 trees. This coming year we are aiming to improve our Piggy Bank... see detail over the page...

One thing is for sure changing a 600 acre farm is a very difficult challenge – especially when you consider the financial pressures... MUCH easier to take action in your garden. We're here to help you do just that. Whether you want to ferment or compost your kitchen waste, make compost

from your lawn clippings, or support your garden birds we have the solution, and the knowledge and experience to help.

Not sure where to start? How about these easy steps:

- Recycle all your kitchen waste using Bokashi Bran (check out the new Essentials pack on page 8)
- Gift a composter! It's unusual, it's useful and it's fun (What about our Urbalive Wormeries on page 22)
- · Compost your garden waste it's easy (we love the Green Johanna page 18)
- · Feed the birds using locally produced food saves food miles just as well as eating swede you know (Try our British Amaize Balls on page 50)
- · Join our GREEN POINTS SCHEME sign up it's free and it saves you lots of pennies (More details here on page 14)

Whether you have a balcony or acres and acres of land, composting and gardening for wildlife is one area that we can all make a difference with and even better all benefit directly from.

Enjoy your waste (!) All the very best

Heather and Team Wiggly

Healherx

ORDER REGULARLY?
WHY NOT



GET DELIVERIES AS OFTEN AS YOU LIKE & SAVE 10%!

Subscribe & Save gives you the peace of mind that you won't run out of essentials or indeed goodies when you need them the most. The products are delivered with our standard delivery, and you can set them up to be delivered at regular intervals from one week to one month. Plus you'll save up to 10% from if you ordered them manually.

We really love it, as do hundreds of our customers that get subscribe and save orders delivered each week! You will save up to 10%, and in the true spirit of Wigglyness there is no sign-up fee, no obligations, and you can cancel your subscription at any time with absolutely no hassle. Plus If you are going on holiday you can simply pause deliveries or pick a new delivery date!

We've got subscriptions available on a whole range of Live Food, Bird Seed, Fats and Suet, Bokashi, and Wormery Consumables!

For more info pop on over to www.wigglywigglers.co.uk/collections/subscribe-save







THANKS FOR ALL OF YOUR SUPPORT! #WIGGLYPIGGYBANK

The aim will be to turn bring a 15 acre steep bank on the farm into Woodland Pasture - much better for carbon seguestration, for wildlife and grazing for our cattle. The Hopping and Stocking (no idea why The Bank was called this) was an arable field 20 years ago and since then it was allowed to rewild. Initially this was successful, but over the past few vears brambles have overtaken the area to the detriment of it's diverse habitat. The **PIGGY BANK** will enable the farm to turn it into permanent pasture with three woodland areas within the field which will also give soil protection from water and wind erosion.

More info here

www.wigglywigglers.co.uk /pages/the-wiggly-piggy-bank

Instead of major mechanical clearance the primary cultivation and clearance of the brambles will be achieved by a small drift of perfectly porky piggies (!) who will moot and root the bank ready for seed. The **PIGGY BANK**. They will be looked after by Phil and Monty on the farm

Our aim at Wigglys will be to support the hedging, trees, fencing and regeneration of the 15 acres. Our aim will be to raise £12,000 to support this over the next two years.

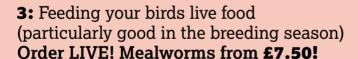




1: Our Complete Home Composting Kit for making worm compost and liquid feed out of kitchen waste -

Urbalive Complete Kit is £169
MORE INFO ON PAGE 21





MORE INFO ON PAGE 54

4: The really easy way to feed your birds - **British Fat Balls** made from Maize (no cheap filler) **FROM £6.50!**

MORE INFO ON PAGE 50

5: Wheat free birdseed Our Bestselling Wiggly Seed Extra
FROM £18 FOR 6KG

MORE INFO ON PAGE 46













Choose from a range of our bestselling Birdy treats sent to arrive for the next three months, a whole season of feeding. It's the ideal way to give a gift that lasts for months without one big pre-payment, you'll be charged each month for 3 months.

We've picked 11 of our favourite wiggly bird foods, including suets, seed mixes and live mealworms - all available in a different quantities to suit your budget. We recommend Fats and Suets for looking after birds in winter, Live Mealworms for winter and spring, and seed mixes are for year-round feeding. Or why not send our Wiggly Birdy Box for the next 3 months? It's always got a range of different seeds, feeds and suets tailored to the months.

You can cancel any time PLUS with our subscriptions you'll also save 10% on the regular price.

Bokashi Organko Essential Compost Bins New!

Benefits of Bokashi Composting;

- Easy to do.
- Doesn't require worms.
- Doesn't attract creepy crawlers or pests.
- Odourless
- Nearly all food waste can be composted.
- Low Maintenance

What's particularly good about the system is once it's set up it's very cheap to run, and yet you will get free nutrient rich fertiliser for life! When you add the fermented finished product to your garden you will add lots of nutrients to your soil and it helps retail moisture so less watering is needed.

Reduce Your Environmental Footprint

- Minimise carbon dioxide emissions used for transportation of food waste.
- You will reduce the amount of waste sent to landfill.

- Reduce your carbon footprint... Bokashi fermentation doesn't involve oxygen in the waste breakdown process, therefore it reduces greenhouse gas production

Improve Your Soil

- Composting using Bokashi recycles essential nutrients back into the earth improving soil quality.
- When you use Bokashi it helps your plants develop a natural immune system.
- It helps to improve water retention in sandy soils.
- Bokashi compost improves organic matter and nutrients increasing plant growth and better yields.

There's no negatives I can think of with Bokashi (except it doesn't make a lovely dark brown crumbly end product (you will need worms for that)



New! Earn Wiggly **Green Points** when vou order!

See Page 14



The Value Pack Includes; 2 waste buckets, 1 stand, 2kg or 5kg Bokashi bran, 2 x drainage taps, 2 x lids, 2 x strainers, 1 x scoop, 1 x mashing utensil,

1 x drain cup & a user guide!

Dimensions of a bucket 2 x (H x W x L): 352 x 302 x 315, capacity 2 x 15L,

Made of 100% recycled plastic, Made in Slovenia (EU)



SINGLE BIN VALUE PACK WITH 2KG BOKASHI £59.00 £99.00

SAVE £35.50 WITH VALUE PACK AND 2KG BOKASHI - USUALLY £134.50 WHEN YOU BUY SEPERATELY!

VALUE PACK WITH 5KG BOKASHI

£109.00

SAVE £34 WITH VALUE PACK AND 5KG BOKASHI - USUALLY £143 WHEN YOU BUY SEPERATELY!



The bags of barley simply float on the top of your pond. If you have a pump, you may want to tie a weight to it so it doesn't move around too much.

As the barley straw begins to decompose, it releases chemicals which stop algae from growing. It does not kill the existing algae, or any other plants. In fact, in some cases, aquatic plant growth has increased after barley straw applications because algae are no longer present to compete with the aquatic plants.



How much Straw?

We recommend about 10 to 25 grams of straw per square meter of pond area.

When should I apply the straw to my

You can add barley straw to your pond all year round, but the most important factor is the temperature, in the summer months when the temperature of the water is above 20°C the process is faster compared to the winter months when the water temperature is below 10°C. Once the straw starts to decompose and release its natural chemicals, you should replace it in around 8 weeks.



3 SMALL BAGS (approx 150g in each sack for a pond 6-10m²)

3 LARGE BAGS (approx 500g in each sack for a pond 20-50m²)

£12.50

£29.00

This Just In! New Insect Houses! New! Earn Wiggly Green Points when you order!

See Page 14





New! Nooks & Crannies Large Insect House

Offers plenty of choice for different insects, and makes a special feature in your garden.

This helpful habitat is great for solitary bees that lay their eggs in tunnels. Watch them come and go on sunny days, building cells for their eggs in the holes using mud and pieces of leaf.

Where in your garden? Choose a sunny position, preferably south-facing, with flowers and a source of wet mud within 600 metres.

£22.00

New! Nooks & Crannies Insect Block

Includes bamboo tubes and drilled wood. Fix to a tree in a sunny spot, or against a fence or wall.

This helpful habitat is great for solitary bees that lay their eggs in tunnels. Watch them come and go on sunny days, building cells for their eggs in the holes using mud and pieces of leaf.

Where in your garden? Choose a sunny position, preferably south-facing, with flowers and a source of wet mud within 600 metres.





natural composters in the World and as long as you provide reasonable conditions for them they will add nutrients and aerate the soil as well as turn it for you.

The key to all this is to let them do the work – and they prefer not to be disturbed – whether that's by the plough, the rotovator or the spade.

We've known this for sometime... In 1881 Charles
Darwin, the great biologist
better-known for his theory
of evolution wrote: "There are
few animals that have played
so important a part in the
history of the world as these
lowly organised creatures."

If you are thinking of adding worms to your garden or raised beds you need two types for maximum effect Night crawlers (also known as garden worms, lob worms or lumbricus terrestris) are key for your soil. They make large, vertical, permanent burrows that extend up to 2 metres deep, unless destroyed by tillage. The crawlers pull plant residues down like grass clipping and leaves into their burrows, where the residues soften and are eaten later.

Shallow-dwelling earthworms are often known as composting worms – red worms or dendra worms and whilst they are found in most soils they thrive in rich organic matter (such as leaf mould on a forest floor or manure. They mostly live in the top 30cm of your soil and make fantastic compost as long as you provide them with the organic matter to thrive on.

How to Introduce Worms into your Soil

This is a very simple process. Dig a few holes in your soil or raised beds and pop a couple of handfuls of Garden Worms and Composting worms into the holes. They will work their way into the soil from there.

You can't over populate your soil with worms so for a raised bed of around 2m x 1m I would add around 100 garden worms and 500g-1kg of composting worms to give them a good start.

See Page 14

See Page 14

Content in the soil - at least 2%

- so adding compost and manure will help encourage your worms to breed.

2) Avoid tilling the soil as much as possible and use a no till method where you can.

3) Avoid pesticides and herbicides.







We love to reward all of our customers, old and new. Why not sign up to our **Green Points** Loyalty Programme today and receive discounts on all future orders!

HOW IT WORKS

For every pound you spend online you will receive 5 points. So, for example if you buy a bag of seed for £50, you'll receive 50×5 points = 250 points.

Each point is worth 1p, meaning you'll have £2.50 to redeem against your next order, or just let them accumulate until you have enough points for that purchase of your choice!

Find more information at wigglywigglers.co.uk/pages/loyalty-scheme

Introducing our NEW Hedgehog and Duck Food!

See Page 14

Brambles Meaty Hedgehog Food

Brambles meaty hedgehog food is a complementary food specially formulated to give the right balance of nutrients, vitamins & minerals for wild

Also suitable for badgers and foxes.

hedgehogs.

No artificial flavours, colours or added sugar. Tasty and nutritious.

Brambles Crunchy Hedgehog Food

This is a complementary food specially formulated to give the right balance of nutrients.

No artificial flavours, colours or added sugar. Naturally tasty and putritious



Brambles Swan & Duck Food

Brambles swan & duck food is a complementary food formulated to give the right balance of putrients.

nutrients, vitamins & minerals for swans and ducks. Suitable for geese, moorhens and coots.



Made in Great Britain.

1.75KG £8.50



Which Composter WIGGLY FRIENDS? is for me? NO WORMS WORMS WHAT TYPE LOCATION? OF WASTE? FOOD + JUST OUTSIDE GARDEN FOOD ONLY WASTE WASTE INSIDE OR OUTSIDE GOAL? METHOD? SUBPOD TUMBLED PRODUCE JUST COMPOST COMPOST REDUCE HOT + LIQUID WASTE COMPOST PAGE 30 GREEN JOHANNA GREEN CONE PAGE 18 PAGE 19 **BUDGET?** URBALIVE PAGE 27 FROM £87 PER BIN FROM £49 FROM £59 PER BIN PER BIN COMPOST TUMBLER PAGE 17 Algeria BOKASHI BOKASHI **ORGANKO 2** BOKASHI **ORGANKO** PAGE 35 ORGANICO ESSENTIAL PAGE 36 PAGE 8

See Page 14



Our Composting Range has Grown!

Introducing our brand NEW Range of Composters from Great Green Systems - Perfect for garden

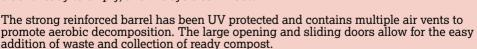
and kitchen composting!

New! Compost Tumbler by Maze

This compost aerator has been designed to make mixing and aerating your compost easy. Create the perfect conditions to encourage rapid composting!

The Compost Tumbler by Maze transforms leftover waste and garden refuse into a rich, nutrient-dense compost with next to no effort at all. The Tumbler's two compartments enable continuous composting...

When the first compartment is full, you start on the second. Once this side is full the first side is ready to empty, and the cycle continues.



A unique feature is the gear and handle, which ensures easier turning of the drum: the geared ratchet will automatically lock rotation in any position.



New! Green Johanna 330L Hot Composter

The Green Johanna is a top-performing hot composter that turns food waste-including cooked food, meat, fish and dairy - and garden waste into quality compost within months. Designed in Sweden and made in the UK from 100% recycled plastic, it has an expected lifespan of 10 years or more.



One Johanna is designed to cope with the average food waste of a household of five and compostable waste from an average garden. A free aerator stick comes provided.

GREEN JOHANNA UNIT GREEN JOHANNA WINTER JACKET £145.00 £80.00



Your Garden Birds Rely on Regular Feeding!

Our Birdy Box Solves that Challenge!



The Essentials

Such as one of our bestselling Wiggly Seed Mixes and ever-popular Straight Seeds - now with bigger bags to last you longer!

Seasonal Extras

We'll also include a selection of seasonal birdy treats such as Fats and Suets, Straight Feeds, Dried Worms and other Mixes

It's a great way of ensuring you always have a seasonal supply of food for your wild birds in the house.

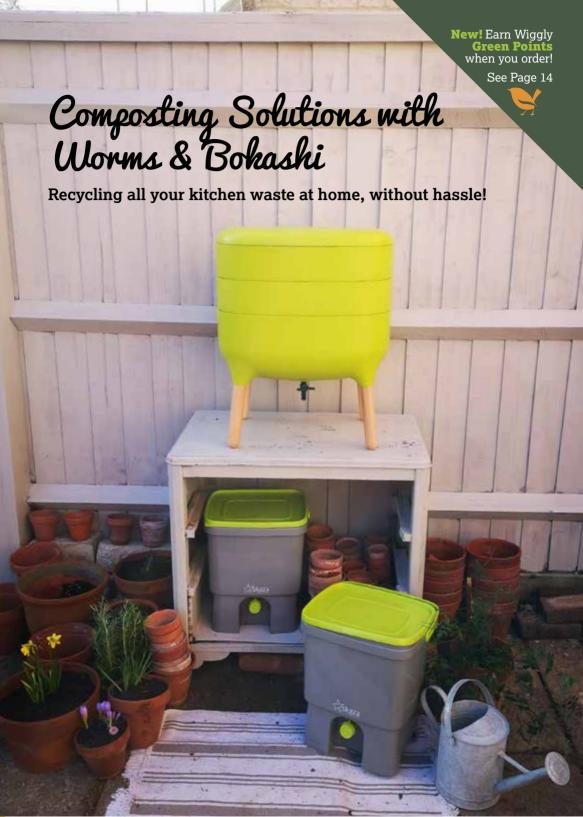


Plus with our New Birdy Box you're saving more than ever compared to buying the products individually.

Also included is a fantastic flyer with some information about what's included in your box, your exact savings and a fab wiggly article about birdfeeding in that particular month!

SMALL £25 PER BOX | STANDARD £32.50 PER BOX | LARGE £50 PER BOX

Please note that the image above is just an example of what could be included, The products supplied will change every month - as the seasons change. The order will be packed in a box, but no gift box will be provided. We've also got a no-nuts option.





The Urbalive Worm Composter is a kit that can be used indoors or outdoors for composting kitchen waste with red worms. Perfect for households, classrooms or offices. Worms work best in sheltered conditions so if possible the best places to site the kit is the garden shed, garage or greenhouse, or in a sheltered location near the kitchen door.

Composting using the **Urbalive Wormery** is easy and odour-free. The kit comes with trays where the worms transform food scraps into vermicompost so that you can harvest the worm casts tray by tray, a sump where the liquid worm tea is collected and a secure lid.

The compost worms produce is really rich, often referred to as "Black Gold". You can use as a rich base for potting compost or as a fertiliser when planting out and as a top dressing for your pots and planters. Worm tea is a liquid fertilizer containing a lot of rich nutrients and enzymes that help your plants grow and prevent pests. You will never have to buy liquid feed again.

Each Tray Holds up to 10L of Compost.

Dimensions: Total Height (Including Legs): 60.5cm, Height of Bin: 38cm, Width: 50.5cm, Depth 38cm.



issues occurring!

Urbalive Spares + Extras

Here's everything you'll need to keep your Urbalive Worm Composter tickity-boo - or to rescue your wormery if you've stopped for a while or think that you need to start again.

Our Wormeries are built to last, but we've also got a range of spare parts just

in case accidents happen:)

Moisture Mats

Worms work best in dark, moist conditions. Our breathable Moisture Mats provide these conditions where they are most needed, on the surface of your composter.

They encourage the worms to work in the freshest waste, thereby speeding up composting and reducing odours.

Our Standard Mats are made from 600g/sq.m hemp fibre matting.

Our Thick Mats are made from 1000g/sq.m hemp fibre matting.



FOR URBALIVE COMPOSTER 2 X STANDARD £6.50 4 X STANDARD £12.00 £16.00 6 X STANDARD 2 X THICK £8.00 4 X THICK £14.00 £17.50 6 X THICK FOR CAN-O-WORMS 2 X STANDARD £6.50 4 X STANDARD £12.00 6 X STANDARD £16.00 X THICK £8.00 4 X THICK £14.00 6 X THICK £17.50 BY THE METRE £9.00



Add a handful of our Lime Mix neutraliser to your wormery every couple of weeks to prevent acid build up. Lime Mix also helps prevent smells, flies and white worms. Because it contains grit it also aids the worm's digestion..

2Kg

£8.50 4Ka

£13.00



Worm Treat is a natural accelerator for any worm-assisted composting system. It is a special mixture of all the things that worms love best. Mix a handful into your composter every few weeks to give it a boost. The pellets also soak up any excess moisture in your composter and swell up in volume. Worm Treat helps keep your system in peak form!

2Kg

£8.50 4Ka £13.00


Rock Dust From Remin

Rock Dust contains the essential minerals and trace elements required for healthy growth in your Composting Worms.

It can also be used to invigorate compost and to remineralise soil.

Sprinkle small handful per 30 square cm onto surface of your wormery every month. Try a small area with this amount and see if the worms congregate.

500G £3.50 1KG £6.00



Simply use the puffer nozzle in the 100g bottle to add a light dusting of DE powder to the top of the wormery's contents.

This is the best method we know of for keeping flies away from a Worm Composter.

100G 1KG

£8.50 £27.00



Deluxe Urbalive Consumables Pack

Subscribe & Save gives you the peace of mind that you won't run out of essentials or indeed goodies when you need them

the most. The products are delivered with our standard delivery, and you can set them up to be delivered at regular intervals from one week to one month.

A regular delivery of everything you need to keep your wormery happy and healthy! Send to you as often as you like and you can cancel at any time!

For the average household, a quarterly subscription would be adequate. This Pack contains;

2kg bag of lime mix, 2kg Bag of worm treat, 4 Urbalive moisture mats and a 500g Bag of Rock Dust

SUBSCRIPTION PRICE

£30.00 £24.00



Urbalive Single Tray

Another tray will also be handy if your Urbalive Worm Composter just doesn't have enough room to keep up with the amount of waste you need to compost! Available in LIME, STONE, CREAM or BROWN

£26.50



Urbalive Spare Tap

This is a replacement Tap for our Urbalive Worm Composters - simply screw it into the bottom of the wormery base!

£8.00



Urbalive Spare Filter

This is a replacement Filter for our Urbalive Worm Composters - simply place it into to sump of your worm composter.

£10.00

Join Our Newsletter for 10% Off!

Subscribe to our weekly newsletter for 10% OFF your first order, check your email inbox for your discount voucher after you register.

To sign up, Wiggle on over to WIGGLYWIGGLERS.CO.UK/PAGES/NEWSLETTER-SIGN-UP

See Page 14

Ten Tips for Great Worm Composting!

The following tips represent the result of a great deal of experience in worm-assisted composting. Please read them carefully and try to follow their advice. If you follow them properly you will have a contented stock of worms which, in due course, will produce for you a steady stream of rich dark compost!



bin and release ammonia before the worms can. act on it, both conditions will harm your worms.

1) Don't try to rush things:

it will take several months for the worms to produce their first Tray full of compost. Initially, when adding waste, do not add large amounts at one time, little bits of food at frequent intervals is the best recipe. However, worms can eat half their own weight in food every day so, as the kit becomes established and the worms start breeding, add more waste each day.Do not pile up fresh waste to a depth greater than 50–100mm (2–4") at any one time. You can add waste as long as you can see worms working in the top layer of waste, just under the surface - within a few centimetres of the moisture mat.

- 2) At least 25% of what you add to the wormery needs to be dry material. Cardboard, egg boxes and shredded paper are great these will help keep the wormery aerated.
- 3) If your worms get behind in their feeding and uneaten waste begins to build up in the bin, stop feeding for a few days. (Remember, though, worms do not have teeth and therefore the waste must start to go slightly mouldy before the worms can eat it.) Start feeding again when the worms are working in the top layer. Large quantities of uncomposted waste will start to putrefy. Putrefied waste will upset the worms and its smell will upset you, but not the rats and flies it will attract!
- 4) Try many different foods. Just like us, worms enjoy variation in their meals. If certain types of food prove unpopular and don't get eaten, try to avoid including them in future feedings. Once every few weeks add in a handful of Wiggly Wigglers Worm Treat (a special mixture of all the things that worms love best), it will give your composting a boost.
- 5) Grass clippings and leaves cannot be composted in your kit. Grass will heat up in the

- 6) Worms are not happy in conditions that are acidic (pH less than 6). If you have a pH meter check the contents regularly, pH7 is ideal, pH6 to 8 is acceptable. To prevent acidity avoid adding any very acidic wastes such as citric fruits or onions. Sprinkle a handful of Wiggly Wigglers Lime Mix onto the surface of the waste every couple of weeks, this will counteract the natural acidity of much kitchen waste.
- 7) Worms like dark moist conditions so keeping a moisture mat on top of the freshest waste will ensure that your worm composter doesn't start to dry out. Don't allow the contents to become waterlogged (see Tip 9) as this will lead to a lack of air in the bin. The contents of your Urbalive should be as moist as a freshly wrung sponge.
- 8) It will take a couple of months for the liquid feed to build up but then you should drain the sump frequently, depending on how much liquid you are getting, by opening the Tap. The liquid that you drain off makes an excellent houseplant and tomato feed. Dilute it with ten parts water before use.
- 9) If too much water gets into your kit and the contents become waterlogged you will need to drain off the excess liquid from the sump. Then try to dry out the contents by mixing in some shredded newspaper or cardboard (glossy magazine style paper is bad, toilet roll centres are good). As you mix in the paper try to 'fluff up' the contents to aerate the system. If your kit is producing a lot of liquid fertiliser, or rain water gets into the kit, it can be a good idea to leave the tap open with a container underneath. (Rainwater may occasionally get in as the lid is not airtight).
- 10) Avoid all oral contact with the bin's contents and remember to wash your hands afterwards.

See our Wiggly Wizard Online for more wormy answers wiggly-wigglers-faq.malcolm.app



Urbalive Sump/ Base

This is a replacement sump (or base tray) for your Urbalive Worm Composter - available in all four colours. Simply screw in the legs and tap from your other wormery.



Urbalive Legs

These are replacement Legs for our Urbalive Worm Composters screw them into to base of your worm composter. Also comes with a tap.



Urbalive Jug

This is a replacement clear plastic scoop for your Urbalive Worm Composter.

£10.50

£37.00

£40.00



See Page 14

Does your Wormery Need Restarting? GREAT GIFT IDEA!

Have you got a long-unused wormery that you'd just love to get back up and running, or maybe a working worm composter that might need a little bit of tlc?

Our complete Rescue Kit is just what you need, it contains all starter materials including worms and bedding, instructions and all the bits you need to keep your wormery running happily for many months. Or maybe you just need some composting worms and a coir (bedding) block to give it a good jumpstart.

We believe there's no better time:)



If you are looking to restart and rescue your wormery, then this kit will give you a great start.

The included 500g worms will give your composter a healthy population to start with and the wormery bedding block ensures there is a neutral medium to start the worms off in before you start to add your kitchen waste.

The lime mix helps neutralise the acidity in kitchen waste and the worm treat does exactly what it says on the tin - a few handfuls now and again are a great treat for your wigglers:)

Rescue Kit contains: 500g Live Worms or Worm Voucher A Wormery Bedding Block 2kg Lime Mix 2kg Worm Treat Moisture Mat and Instructions

*Choose whether you would like receive 500g of Composting Worms or if you are giving the kit as a gift, you can choose to receive a voucher for live worms which you can redeem for free at a later date.

KIT WITH	URBALIVE MAT	£42.00
KIT WITH	CAN-O-WORMS MAT	£42.00
KIT WITH	1M X 1M MATTING	£42.00

Meet Subpod - our latest Composting Discovery!

Three in one - compost system, worm farm and garden seat.

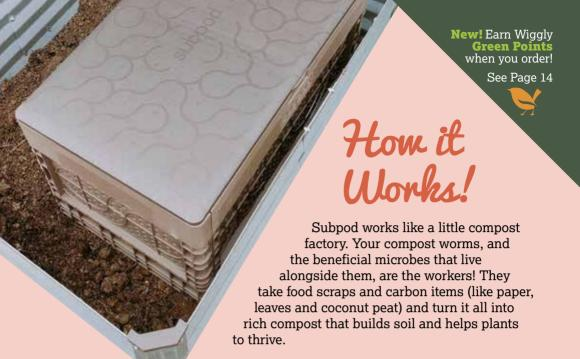


Team up with compost worms and microbes to create rich soil and grow organic food.

Subpod is the compost system that's different. Completely pest free and odourless thanks to its careful design, composting has never been this easy. Worms and microbes live inside Subpod, travel out and spread rich nutrients into your garden

Taking care of your waste is as simple as opening a lid, stirring your scraps in and taking a seat. All the hard work is done by the worms below you. Subpod is attractive, but also subtle – easily hidden by bushy plants and thriving vegetables, so you can focus on keeping your garden gorgeous.

You don't have to compromise on beauty in your garden, compost with Subpod.



Being underground, Subpod creates a natural environment for compost worms. Having access to the soil means they can feed and breed as rapidly as they like, because there's always room for their population to grow. Soil is an insulator, and in hot weather, compost worms will instinctively escape into soil to cool down. As the weather turns cold, it will keep your worms warm and active during winter (as long as the soil doesn't freeze). Every time your worms leave Subpod, their movement aerates your garden soil and increases its nutrient content.

Subpod is an aerobic system, which means it promotes odourless microbes to boost the composting process, not smelly anaerobic ones. The unique 360 ventilation below Subpods' lid keeps fresh air cycling through your system and, with weekly aeration, your compost will only ever smell like a forest floor.



Subpod In-Garden Compost System

Available as Unit Only or as Unit with Starter Pack



Please Select whether you would like to either receive 1kg of live Composting Worms with the Kit or if you are giving the Pack as a gift, you can choose to receive a voucher for live worms which you can redeem for free at a later date.

· Smell-free and pest-proof

Composts up to 15kg of food waste a week

Suitable for households of 1 - 6

· Dual compost chambers

Effortless 5-minute-a-week maintenance

Length 75cm x Width 45cm x Height 43cm 32cm of your subpod will be buried and 11cm will be above ground

SUBPOD UNIT ONLY SUBPOD + COMPLETE STARTER KIT £189.00 £239.00





Spare parts included

Easily to disassemble for storage and transport.



Nothing "live" to worry about, you simply add your waste & a handful of bokashi, fill your first bin and wait two weeks to havest.

(Fill your second bin whilst the first one is 'cooking' for 2 weeks)

Q: WHAT SORT OF COMPOST DO I GET OUT OF MY BOKASHI KIT?

A: Bokashi is more about "pickling" your waste than actually composting it. The Effective Micro-organisms in the bran activate as it gets damp and this ferments your waste. This means the end result once you have filled the bin and waited for about 2 weeks looks pretty much the same as when you put it in... However this fermented waste is very different to your original waste and will smell "pickly" and the key thing is once you put it into a trench in your garden or compost heap it it will be exposed to the air and will break down very very quickly. At the same time this material is not attractive to vermin.

Q; WHAT SORT OF WASTE CAN BE USED IN THE BOKASHI KIT? I UNDERSTAND MAJORITY OF IT IS KITCHEN WASTE (MEAT, FISH, FRUIT, VEGATABLES), CAN PAPER BE USED SUCH AS JUNK POST MAIL, MAGAZINES AND SO FORTH?

A: You can ferment all kitchen waste but it would be pointless to add paper as the Bokashi doesnt compost the waste it ferments it – pickles it. Paper does not smell and so you would add this to a conventional composter without a problem. In our office we use a Bokashi Bucket for all our lunch scraps, fruit peelings etc and then we shred all our paper waste for packaging

See Page 14

Q: HOW DO YOU KNOW IF THE WASTE IS BROKEN DOWN BY THE MICROBES FROM THE BRAN?

A: The waste is not broken down – its fermented and you can tell very easily as the whole thing has a sweet pickly smell to it. The process is all very easy. As you fill the bucket you add a sprinkling of Bokashi. Once its full you start on another bucket leaving the original to ferment over the time it takes you to fill the next. In most people's experience that takes about two weeks.

Organko 2.0 Bokashi Kitchen Waste Composters

The Bokashi Organko 2 is the star of next generation products for the responsible management of the environment. It surprises with its superior form. It impresses with its usefulness. Instead of hiding it in the corners of your home, you will want to place it in the centre of attention on the kitchen counter.

Used with Bokashi bran, our Organko 2.0 Bokashi kits ferments and pickles your food waste in less than half the time of conventional composting methods without odours.

WHITE

The Organko 2 bokashi bucket has an inner container with holes at the base, this allows liquid to flow down and catches the solid waste. The inner container can be easily removed by pressing the two black notches on the sides of the outer layer. This is to prevent the solid waste from clogging up the tap - and also allows you to clean the bucket more easily.





Dimensions of the Bokashi bucket / bin: $34 \times 24 \times 24$ cm, Volume 10L, filling time 2 weeks

This value pack Includes: 2 x bins + lids, 2 x taps, 2 x draining sieves, 2 x levelers, 2 x dosing cups, 1 x instruction guide, 2 x 1kg bags of Bokashi Active Bran

ORGANKO 2 VALUE PACKS NOW AVAILABLE IN OLIVE OR WHITE

ORGANKO 2 COMPOSTER SINGLE BIN ORGANKO 2 COMPOSTER VALUE PACK

£95.00 £179.00

SAVE £41 WITH THIS BUNDLE AND 5KG BOKASHI - USUALLY £215 WHEN YOU BUY 2 BINS + 5KG BOKASHI!

Bokashi Organico Kitchen Composters

Used with Bokashi Active Bran, this system ferments and pickles your food waste in less than half the time of conventional composting methods without odours. An easy-to-use composting bin made for collecting food wastes all year long; Bokashi Organico set is suitable for households with their own composter or garden, who wish for the fermentation process to proceed to the final stage in the composter.

Bokashi Organico set is suitable for households with their own composter or garden, who wish for the fermentation process to proceed to the final stage in the composter. The double set comprises two bokashi buckets, which enable to dump the organic wastes in the second bucket after the first one is full and ready for the fermentation process for the part 14 days

With the help of the effective organisms, present in the bran, the decomposition process is, therefore, longer and undisturbed. At the end of the fermentation process, the contents of the first bucket can be disposed onto the compost pile or buried into the ground, where they transform themselves into high-quality compost in only four weeks.

You can obtain as much as 3 new products with Bokashi: 100% natural fertilizer. The basis for first-class compost. Natural drain cleaning and maintenance agent.



See Page 14

Available as a Single Bin and a Value Pack (Pictured)

The Value Pack Includes:

2 waste buckets, 2kg or 5kg Bokashi bran, 2 x drainage taps,

2 x lids, 2 x strainers, 2 x scoops, 2 x mashing utensils,

2 x drain cups & a user guide!

Dimensions of a bucket 2 x (H x W x L): 390 x 270 x 320 mm, capacity 2 x 16L.

Made of 100% recycled plastic, Made in Slovenia (EU)



SINGLE BIN WAS £65 SAVE 26%!

VALUE PACK WITH 2KG BOKASHI

SAVE £34.50 WITH THIS BUNDLE AND 2KG BOKASHI - USUALLY £114.50 WHEN YOU BUY 2 BINS + 2KG BOKASHI!

VALUE PACK WITH 5KG BOKASHI

SAVE £31 WITH THIS BUNDLE AND 5KG BOKASHI - USUALLY £123 WHEN YOU BUY 2 BINS + 5KG BOKASHI!

£49.00



GREY/GREEN AND OLIVE/WHITE.

£92.00



After the Composter has been completly filled, the beneficial micro-organisms in the Bokashi take around two weeks to work their magic.

After a fortnight has passed you can add the contents of your Bokashi Composter to a conventional compost heap or bury it directly in the ground. Beware if burying however, Bokashi treated waste is a powerful compost— it may be too strong for some new planting. The best course of action is to dig the compost into a bed, mixing well with the existing soil, then leave it for two or three weeks before adding plants to the bed.



Burying Bokashi Compost in the ground is an excellent way of promoting soil health, indeed the whole principle of beneficial micro-organisms was conceived of by Professor Higa as a way of returning goodness to soils that had been overworked and treated with artificial fertilisers. Fresh Bokashi Compost has a low pH (ie it is acidic) but it will neutralise (pH close to 7) after 7–10 days when mixed with soil.

Using a Bokashi Composter is really easy!

See Page 14

It will soon become second nature, but for your first few composting cycles you can follow the step by step guide below:

- 1) Start composting by adding waste into the bottom of the bin. Make sure that it covers the base evenly. You always want to add waste in layers.
- 2) Sprinkle a layer of Bokashi Active Bran over the whole surface of the waste. PRESS DOWN TO COMPACT THE WASTE. The aim is to exclude as much air as possible. You want to get lots of waste into each bin: to this end you should chop up chunky waste (cabbage stalks for instance) into smaller pieces.
- 3) REPLACE THE LID TIGHTLY Seal the lid down each time you add waste and Bokashi. The lid can make an airtight seal, so push gently down on the centre of the lid then clip round the whole rim. As with compacting the waste the aim is to keep air out as much as possible so that the beneficial micro-organisms can work efficiently.
- 4) Keep adding waste in layers. Every time a layer gets to be 30–40mm thick cover the surface of the waste with a sprinkling of Bokashi Active Bran; one or two handfuls is a good amount to use. if in doubt add more Bokashi not less.

- 5) Drain the Bokashi Juice regularly. You should use Bokashi Juice as soon as you collect it as it does not store well. Dilute with 30 parts water and use it as a wonderful feed for your plants, or simply pour it down the drain! Bokashi Juice is full of beneficial beneficial microorganisms and will help keep drains and septic tanks clean and free from harmful bacteria.
- **6)** Keep adding waste and Bokashi until the housing is full to overflowing. Then add one last sprinkling of Active Bran and replace the lid for the last time.

LEAVE IT UNDISTURBED FOR TWO WEEKS

Set this bin aside to let the beneficial micro-organisms get to work. You will need to leave it sealed and undisturbed for 2 weeks. However you should keep draining off any excess Bokashi Juice.

7) Start composting your second batch in your other bin. After two weeks the waste pickling in the first bin will be ready and that bin ready to start on your third batch.



Bokashi Organico Bin Spare Parts

Our bokashi bins are built to last but accidents do happen! We can supply various component spare parts to replace those lost or broken parts for your kit.



Organico Lid

This is a replacement lid for your Bokashi Organico Bin.

£6.00



Organico Tap

Simply screw it into the front of your bin.



Organico Tray

This is a replacement tray for your Bokashi Organico Bin.

£9.00



Organico Cup

This is a replacement cup for collecting liquid for your Bokashi Organico bin.

£4.50



Organico Scoop

This is a replacement plastic scoop for your Bokashi Organico bin.

£4.50



Organico Handle

Simply push it into the grooves in the side of your bin.

£4.50



Why are some of your bags plastic, not paper?

We know how important it is to limit our use of plastic so wherever we can we use paper bags. In fact all our smaller birdseed and composting bags are paper. However, with the larger sizes we have to use some plastic because of the strength and oil content of some of the feeds and seeds. So, here's what to do to HELP minimise this use.

- 1: Our bags are re-usable. Please ensure you collect at least 6 before returning them to us and then send them to Wiggly Wigglers Lower Blakemere Farm Blakemere Hereford HR2 9PX.
- 2: Our bags are recyclable.

Rest assured where we can we minimise our packing boxes and material, we shred as much cardboard for packing as we can and we compost as much as possible.

Feed The Birds!

Here at Wiggly Wigglers, we often get asked about what food is suitable to put out for particular wild birds. Whilst it is impossible to provide a definitive list, I will try to give some bird feeding hints and tips here.

Seed eating birds have strong beaks and can remove the husks from seed with hard shells (such as black sunflower seeds). Birds that normally eat soft foods or insects will be unable to do this. In the average garden you will have bird visitors of both types so it is a good idea to cater for all. If you aren't sure which seed to feed, a good mixed seed is the safest bet.

If you find that feeding seeds is messy you can buy huskless seed, which contains only the seed hearts.

It is likely that the most common seed eating birds you will find in your garden are sparrows and finches that prefer the smaller seeds. Goldfinches are particularly attracted to niger seed, which must be fed in an appropriate feeder.

Wheat and grains are likely to draw in pigeons, doves and pheasants from miles] around and could make you unpopular with your neighbours!

Peanuts are rich in fat and popular with the likes of tits, greenfinches, sparrows, nuthatches and woodpeckers.

Mealworms, waxworms, worms and insects are loved by birds such as robins, blackbirds, thrushes, tits and nuthatches. Feeding live food in the spring helps during the breeding season as they provide much needed protein. Tits and robins love mealworms and the latter can become very tame in exchange for their favourite snack.

Fat balls and snacks containing suet and lard are a good winter feed as birds need the high energy content to enable them to keep warm throughout coldest weather.

Whatever seed or bird food you buy it should be of a good quality and, most importantly, fresh. Mouldy food can cause respiratory infections in birds and stale food could harbour the salmonella bacteria, which can kill.

Good quality peanuts should always be fed as poor grade ones may contain a natural toxin, called aflatoxin, which can kill birds. In addition, you should never feed birds any food containing salt, such as salted peanuts or cooked rice.





WHAT OUR KEY MEANS







Good For Winter



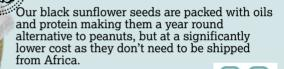
Good For Ground Feeding

Straight Seed & Seed Mixes from Lower Blakemere Farm

Our birdseed mixtures are an essential as they include lots of different seeds which suit different birds at different times in your garden.

We do NOT ever include dog biscuits, fillers, split peas or lentils in our seed mixes (they are not suitable for birds but are used in many cheap mixes).

To Save Money, why not Subscribe and Save?
Get your seed delivered as often as you like and save 10%
- subscription prices are listed below!



Liked by: Wrens, Nuthatches, Sparrows, Finches.

SUBSCRIPTION PRIC

6KG £15.00 £13.50 12.55KG £28.50 £25.65 2X12.55KG *BEST VALUE* £57.50 £51.75 4X12 55KG *BEST VALUE* £110.00



All the goodness of Sunflower seeds, packed with oil, so bursting with energy, but with no shell so no effort required - what more could these birds want?

Liked by: Blackbirds, Starlings, Finches & More.





			00000111111011111102
6KG		£22.00	£19.80
12.55KG		£42.00	£37.80
2X12.55KG	*BEST VALUE*	£78.00	£70.20
/X12 55KG	*RFST VAI IIF*	£1//በ በበ	



when vou order! Peanuts are a rich source of protein, oil and other important nutrients. An easy to feed & no mess for busy people who want to attract a variety of birds to their garden.

Liked by: Wrens, Tits, Robins, Nuthatches & More.

New! Earn Wiggly **Green Points**

See Page 14

6KG £24.00 £21.60 12.55KG £40.00 £36.00 BEST VALUE* £70.00 £63 00 2X12.55KG

4X12 55KG *REST VALUE* \$132 NO

It is very small, but high in oil, so ideal for smaller birds with small beaks and a high metabolism. The best way that we have found to feed it is by growing some Teasel and adding a sprinkling to the dead heads, your garden.

Liked by: Sparrows, Siskins, Finches, Doves & More.



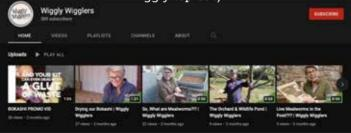
SURSCRIPTION PRICE

6KG £25.50 £22.95 12.55KG *BEST VALUE* £37.00 £33.30

Our Bags up to 6kg are all paper, our 6kg plus bags are plastic - this means we don't need an outer plastic bag or box. Feel free to return used bags to us and we will reuse them :)

Looking for more help with Birdfeeding, Composting or creating an Eco Garden? Search "wiggly wigglers" on Youtube!

> We've got 100+ videos on all sorts of wonderfully wiggly topics:)





Contains wheat, groats, black sunflower seed, striped sunflower seed, red dari, black rape, safflower, millet, maize and canary seed.

This is our best selling seed mixture and it is suitable for most garden birds, Using a special wheat that Phil grows here on the farm. Wiggly Seed is a year round Birdfood, suitable for your table, or feeder.

Liked by: Sparrows, Collared Doves, Jays and More

6KG

£13.00 £8.91 12.55KG £21.00 £18.90 2X12.55KG *BEST VALUE* £37.50 £33.75

4X12.55KG *BEST VALUE* £71.50

Our Wiggly Seed Extra recipe is our bestselling premium seed mix and has been specially formulated to be less appealing to larger birds, which can monopolise the bird

Liked by: Siskins, Tits, Finches, Robins and More.

£18.00 £16.20 6KG 12.55KG £31.00 £27.90 2X12.55KG *BEST VALUE* £52.00 £46.80 4X12 55KG *BFST VALUE* \$98 NO

Contains small striped sunflowers, small black sunflower, canary seed, hemp, buckwheat, black rape and linseed.



Contains sunflower hearts, pinhead oats, peanut pieces, cut maize, white millet & canary seed.

Birds often 'unpeel' the seeds you put out and leave the papery husks behind. Well, not any more! This feed contains only the heart of the seeds.

Liked by: Blackbirds, Robins, Wrens, Tits & More







SUBSCRIPTION PRICE 6KG £20.00 £18.00 12.55KG £36.00 £32.40 2X12.55KG *BEST VALUE* £64.00 £57.60 4X12.55KG *BEST VALUE* £110.00

This birdfeed is not just designed for British Birds (although it is perfect for them), no, this is British Mix because it's grown in British fields by Farmer Phil and some of his friends.

Liked by: Sparrow, Finches, Tits, Yellowhammers & More

6KG £14.50 £13.05 12.55KG £25.50 £22.95 2X12.55KG £44.00 £39.60

4X12.55KG *BEST VALUE* £82 50

Farmer Phil's

& oyster grit.

Contains indigo wheat,

black sunflowers, white millet,

black rape, linseed, canary seed

Contains black sunflower seed. white millet, black rape, linseed, groats, canary seed & oyster grit.

This is a high energy mix which is packed with the very best ingredients, and is wheat free - all grown in British fields.

Liked by: Yellowhammers. Reed Buntings, Tits & More







SUBSCRIPTION PRICE

6KG		£18.00	£16.20
12.55KG		£29.00	£26.10
2X12.55KG	*BEST VALUE*	£47.00	£42.30
4X12.55KG	*BEST VALUE*	£89.00	



Contains dried mealworms, cut maize, pinhead oats, rolled wheat, oats, sultanas, peanut pieces, suet pellets & bokashi.

Our Wiggly Softbill Mix contains rolled oats, barley, peas, maize and wheat, mixed with raisins. It is best fed on the ground, (or wall or open top table etc..) this food is not really suitable for hanging feeders.

Liked by: Robins, Thrushes, Blackbirds & More.

6KG		£22.00	£19.80
12.55KG		£35.00	£31.50
2X12.55KG	*BEST VALUE*	£62.00	£55.80
4X12 55KG	*RFST VAI IIF*	£118 NN	

Feed & Seed for Hens

Hens are very partial to the odd treat, but you shouldn't feed them anything that is salty or sugary.

Here are some our favourite foods for your hens:



Wiggly Bokashi is a revolutionary material. Made right here on the farm, it's based on bran which has been 'inoculated' with beneficial micro-organisms.

Liked by:

Domestic Chickens & Ducks







12.55KG

2X12.55KG *BEST VALUE* £25.50 £22 95

£15.50 £13 95

4X12.55KG *BEST VALUE* £50.50 £45 45

It's now even easier to feed your Layers with these handy pellets. No special procedures are needed, just feed as normal... your birds will love them!

Liked by: Domestic Chickens & Ducks







12.55KG £15.50 £13.95 2X12.55KG *BEST VALUE* £25.50 £22.95 4X12.55KG *BEST VALUE* £50.50 £45 45



Our Wiggly Mixed Corn Feeds ducks, pheasants, doves, hens and moorhens. Yellowhammers, the county bird of Herefordshire, love it too!

Liked by: Ducks, Hens, Doves, Pheasants & More Wrens & More





SURSCRIPTION PRICE

12.55KG £16.50 £14.85 2X12.55KG *BEST VALUE* £30.00 £27.00 4X12.55KG *BEST VALUE* £55.00





Flutter Butter + Feeders

Is it the nutty aroma? Or is it the down-to-earth goodness that birds sniff out?

There's something about Flutter Butter that's absolutely irresistible. Birds love peanut butter. But what's great on your toast is bad for birds – ordinary peanut butter has too much salt. Rich, nutritious Flutter Butter is naturally low in salt and gives birds a protein boost.

Simply twist a jar into our Flutter Butter Feeder to provide an instant feeding point. Ideally use the Flutter Butter feeder to dispense your butter or site the the iar securely on your bird table.

Available In Original, Buggy + Fruity.

SI	IRS	CB	IPTI	NN	PRI

1 JAR	£4.00
4 JARS	£16.00 £14.40
6 JARS	£24.00 £21.60
FEEDER	£13.00

Wheat Fatballs

A high energy fat ball which uses wheat from Parrish's farm. it has a crumblier texture which avoids it going to hard in winter.

BAG OF 10 £6.50 BAG OF 20 £12.00 4.5KG (APPROX 50 BALLS) £17.00

Super Suet Fatballs

As well as suet, These contain millet, linseed and oilseed rape to our mixes which are all very high in healthy oils and complex vitamins.

BAG OF 10 £6.50 BAG OF 20 £12.00 4.5KG (APPROX 50 BALLS) £17.00

Maize Fatballs

These high energy suet balls are made using British Maize and Seeds provided by Farmer Phil's farmer friend, on Parrish's Farm.

BAG OF 10 £6.50 BAG OF 20 £12.00 4.5KG (APPROX 50 BALLS) £17.00

Insect Fatballs

The very best Insect Suet Ball recipe yet! Including high-quality ingredients to offer wild birds the very best nutritional value.

BAG OF 10 £6.50 BAG OF 20 £12.00 4.5KG (APPROX 50 BALLS) £17.00



New! Earn Wiggly **Green Points** when you order!

See Page 14

Three Reasons why we think you'll love Our Suet Pellets.

1. Birds need to burn more calories in the winter just to stay warm. Suet is a perfect hi-energy and fatty food!

2. It's quick and easy to feed! Simply pop in a feeder on your table.

3. As I'm sure your garden birds will agree, Suet Pellets are super tasty.

Especially these ones which include mealworms!



Mealworm Suet Pellets are delicious, easy to digest and jam-packed with energy.

SUBSCRIPTION PRICE

3KG £14.00 £12.60 10KG £30.00 £27.00



These Suet Pellets contain peanuts. They are perfect for your bird table and softbill birds (such as blackbirds) love them scattered on the ground.

SUBSCRIPTION PRI

3KG £14.00 £12.60 10KG £30.00 £27.00



They are suitable for all wild birds including young and adult birds, and as suet pellets do not have the same choking hazard as peanuts.

SUBSCRIPTION PRICE

3KG £14.00 £12.60 10KG £30.00 £27.00

I Love My Birds Suet Cakes

We know exactly what goes into these Birdfood Cakes and that's why we know exactly what reaction they'll get from hungry garden visitors. Other suet cakes are frequently bulked out with low-grade fillers, but not ours. You'll really see the difference with more birds in your garden. Our blocks fit perfectly into one of our block feeders, however this particular design also allows you to feed directly from the tray, making it an easy solution for all bird lovers!

ALL BLOCKS £3.00











FLAVOURS: PEANUT & SEED FRUIT, BERRIES & NUTS HIGH ENERGY SEED INSECT RAISINS + NUTS

Save with our Mixed Packs!

We've plut together two different packs with our pick of the best mixes for your garden birds! Plus you'll save on buying them seperately!



New! Earn Wiggly **Green Points** when you order!

See Page 14



Fruity Mix Pack of 6

This Pack Contains:

2x High Energy Seed Suet 340g Cakes

2x Raisin & Nut 340g Cakes 2x Fruit, Berry & Nut 340g Cakes

Variety Mix Pack of 6

This Pack Contains:

2x Insect 340g Cakes

2x Peanut & Seed 340g Cakes 2x Fruit, Berry & Nut 340g Cakes

£16.00

Double Suet Block Cage Feeder

A durable, steel suet block feeder designed to hold 2 suet blocks. A great feeding solution all year round that allows you to offer two different flavours of suet at once and allows several birds to feed together. Suet blocks not included.

£8.00

£14 NN





Suet Block Cage Feeder

This NEW suet cake feeder holds one of our suet cakes. It is super easy to fill and offers enough space for more than one bird to perch. Hang from a tree or feeder station with the built-in hanging loop. Suet blocks not included.

£5.50

We love live Mealworms!

Live foods are absolutely best for garden birds to feed their young. Lots of different species of birds love mealworms. House sparrows are often first to the tray, but you can expect robins, wrens, blackbirds and tits to be queuing up for their daily treat. Live food should be fed all year round. With our changing weather patterns, insects are often in short supply, so having a stock of live food in your fridge or garage (or shed) can be a life-saver for your birds.

Why feed live mealworms?

Mealworms are a great all-year birdfood, as they are 48% crude protein and 40% fat, but they're most important during the spring and early summer when chicks are in the nest. Flightless chicks can't leave the nest to get a drink, so their only source of water is through the food their parents deliver.

Seeds are dry, so live food, worms and insects, are by far the

best food.

When should I feed live mealworms?

Live foods are very nutritious for a lot of bird species and you can feed all year round. However, there are two key times to feed live food: Winter and in the Breeding Season.

How do I feed my birds mealworms?

To feed some mealworms, simply sieve off the bran and pop them into a steep-sided, shallow container (see online for our full range) like our robin feeder or our mealworm dish. *instructions are enclosed, of course. By the way, it may take a while for the birds to get used to them, but they will!

Which birds like mealworms?

Most garden birds like many different foods. Here's a quick guide to the birds that particularly enjoy live food; Blackbirds, Blackcaps, Blue tits, Dunnocks, Great tits, House sparrows, Long-tailed tits, Robins, Song thrushes,

Starlings & Wrens!





Dried Mealworms

If you're squeamish about offering your birds our live foods you'll be pleased to hear that these high-protein foods now come in a dried form. These definitely won't wriggle away! Easy to store and great to add to your seed mixes.

100G BAG	£6.50	£5.85
200G BAG	£11.50	£10.35
500G BAG	£18.00	£16.20
1KG BAG	£24.50	£22.05



Birds blooming well adore our live food!

Wiggly Wigglers are Famous for Worms!

During our time in the wormy business we have bathed Radio 1 DJ Nick Grimshaw in 2 million worms.

Whatever you need them for when you need worms... you know where we are!



Live Waxworms

Waxworms are the larvae of the Greater Wax Moth and get their name because they are commonly found in honeycombs of beeswax. Waxworms colour and soft skin make them really appealing to insectivorous birds.

	•	ODUCINI HON I MICE
1X40G	£8.50	£7.65
2X40G	£15.00	£13.50
4X40G	£25.00	£22.50



Live Mini Mealworms

These are young mealworms so much smaller so a good alternative to when your birds are feeding really tiny chicks.

3 TUBS	£12.00	£10.80
6 TUBS	£20.50	£18.45
250G	£20.50	£18.45
500G	£30.00	£27.00
1KG	£55.00	£49.50



New! Earn Wiggly **Green Points** when vou order!

See Page 14

We promise that your garden birds will LOVE Live! treats, Not only are they tasty, but full of protein! We've also found that worms offer the variety that attracts the

This pack is perfect to get you started with feeding live worms to your birds, with two tubs of each type - so you can see what they

2x 40g tubs of Live Mealworms

2x 40g tubs of Live Waxworms

Plus you will save over 15% off of buying the

£23.00

Mealworm Breeding Kit

It's guite simple to breed your own mealworms, all you need is this kit and some old margarine tubs, some vegetable waste.

Kit contains: 120g mealworms, 1 bag of mealworm food and full instructions.

BREEDING KIT £11.50

Mealworm Food

Our special mixture of bran and calcium based minerals lets you keep your mealworms fresher for longer, and is a perfect supplementary food to which you can add extras on top of (don't overdo it). Mealworms like potato, banana peels, carrot slices or apple.

250G	£3.50	£3.15
900G	£7.00	£6.30



Looking for the latest News from the farm?

Wiggle on over to wigglywigglers.co.uk/blog for new blog posts, helpful articles, news and special offers every few days!

Nesting Solutions & Bird Feeders

New homes & fab feeders for your Garden Birds!



Nesting Solutions + Bird Feeders





Stuffed with entirely compostable material, you'll find all the things that birds love to nest with: wool, straw, hay, grasses, and feathers, and its great to watch a wide variety of bird selecting and delivering all their building materials for their new home.





Natural Log Nesting Box

Available in two sizes, for Robins (larger opening) or Tits (smaller opening)



Old Iron Classic Birdbath

Create a natural oasis for drinking and bathing with these water baths.

£30.00 **ቲ**80 በበ



I Love Robins Feeder

Made to be loved! With big-hearted packaging that is instantly recognised in stores, I Love Robins has built a whole new category in super-premium feeding. With coordinating accessories that drive the message home, there is a whole lot more to love with I Love Robins.

£26.00



Window Feeder Close-Up

Watch in close-up with this window feeder – and Get a fascinating insight into birds' lives. Fill with seed, mealworms or fruit. Clear tray and rain canopy gives an unobstructed view.

£18.00

Droll Yankee Seed Scoop

Use the wide end to collect the bird seed from the sack and pour it into your feeder using the narrow end. £17.00

Get Set Go Feeders

- -Perfect starter feeder and great gifts
- -Hoop perches let birds feed face-on or sideways
- -Unique base unclips instantly for easy cleaning
- -Integral ports and snug-t cap
- -Made in recyclable plastic with stainless steel wire hanger!

FOR SUET BALLS (BLUE)



ቲጸ በበ



New! Squirrel Buster Evolution

The weight of the squirrel causes the feeder shutter to close, instantly cutting off the food supply. Hot, humid air escapes at the top, keeping seed fresh and appealing to birds.

These feeders are the Number ONE for your garden birds!

A hygienic feeder means healthier birds. The Revolutionary
Ring-Pull - One Feeders are incredibly easy to clean, saving precious time and effort every time you refill. Just twist off the base and pull the pin. Every part comes apart in seconds, a unique trick that no other feeder can match.

With models for seeds, peanuts or niger, you'll find the perfect feeder for your garden.

These feeders can be hung or mounted on and birdtable or feeding station. For complete peace of mind they are covered by a two year manufacturers warranty.

Also include Owners Guide - Packed with useful tips on filling, siting and cleaning. Won't crack or fade in sunlight - Styled in tough metal mesh and ABS.



For a quick clean each time you refill, the twist-off base removes to let uneaten husks and seeds escape. For a more thorough clean, just pull the pin and all feeder parts separate.

SMALL FEEDER MEDIUM FEEDER LARGE FEEDER £11.00 £17.00 £21.00



The One Feeder - Peanut

This peanut model is specially designed for the favourite food of many species including woodpeckers and nuthatches.

For a quick clean each time you refill, the twist-off base removes in an instant to let uneaten husks and seeds escape.

SMALL FEEDER MEDIUM FEEDER New! Earn Wiggly Green Points when you order! See Page 14





£11.00 £17.00



The One Feeder - Seed

It's specially designed for seed blends like British Mix, and performs equally well with straight foods like black sunflower seeds and sunflower hearts.

For a quick clean each time you refill, the twist-off base removes to let uneaten husks and seeds escape. For a more thorough clean, just pull the pin and all feeder parts separate.

SMALL FEEDER MEDIUM FEEDER LARGE FEEDER £11.00 £17.00

£21.00

New! BigEasy Seed Feeder

Available in three sizes the Big Easy range of seed feeders are extra large diameter feeders that come apart very easily for cleaning purposes.

Lots of customers ask for larger feeder nowadays, it means less filling and more watching, so the big easy range is designed with this in mind, see the volumes below. Big easy have a special ventilation system to keep seeds dry and fresh for longer.


Everyone wants easy to clean feeders and this fits that bill too. Twist off metal perches, twist and lock top and a twist off base all add up to easy cleaning and harder access for Squirrels.

Key attributes:-

- Tough steel top perches and base.
- Lifetime guarantee.
- Large seed capacity.
- Easy to clean
- Squirrel resistant.
- Patented special seed ventilation system in base

SMALL FEEDER (HOLDS 1 LITRE OF SEED)
MEDIUM FEEDER (HOLDS 1.6 LITRES OF SEED)
LARGE FEEDER (HOLDS 2.2 LITRES OF SEED)

£33.00 £40.00 £47.00



£15.00



£50 & £100 increments, our Wiggly Gift vouchers are the perfect present for someone who's interested in birdfeeding or composting.

Gift cards are delivered instantly by email and contain instructions to redeem them at checkout - saving paper! Our gift cards have no additional processing fees.

Order online at www.wigglywigglers.co.uk/products/gift-card

How to Order

ORDER ONLINE -

Pop on over to

www.wigglywigglers.co.uk use the categories or search by product name. Our website has security to make sure your details and your order is always safe. (please note we do not take orders over the phone)

ORDER BY POST-

Send us a letter and cheque to: Wiggly Wigglers, Lower Blakemere Farm, Blakemere, Herefordshire HR2 9PX

BY LETTER OR EMAIL

- If you have Access to the internet but aren't up to using our website to put together an order, why not send us an email to

wiggly@wigglywigglers.co.uk or send us a letter (to Wiggly Wigglers, Lower Blakemere Farm, Herefordshire HR2 9PX) with what you'd like to order, your address and email address

We'll put together the order for you and send you an email so all you have to do is click the link and pay for it securely online.

Wiggly Delivery Details

We have a "no signature" contract with the courier service we use. This means the driver will leave your parcel in a safe place if need be: just remember to tell us where you want the parcel leaving when you order! (60 Characters or Less...)

All our orders are now despatched from our farm here in Herefordshire and so we've made a few changes. We will always despatch orders as soon as possible, but we do offer a next day delivery service (some restrictions apply) for those urgent orders.

WIGGLY STANDARD DELIVERY (3 - 5 DAY DELIVERY) £3.95 WITHIN MAINLAND BRITAIN If you don't mind when your order arrives... (within reason of course) Choose standard delivery and we will despatch your order with the best option for us. This may be APC Overnight, DPD or Royal Mail. You need to allow 2 - 5 days for delivery, and we can post to anywhere in mainland Britain. See below if you are in Highlands and Islands.

NEXT WEEK DAY DELIVERY FOR £5.95 TO MAINLAND BRITAIN

If you need a guaranteed Next Day delivery then please choose the Next Day delivery option. If you order on a Friday then the delivery will be with you on the following Monday. Please note there are no deliveries on Saturdays, Sundays or Bank Holidays. Please order before 1pm.

IMPORTANT - HIGHLANDS AND ISLANDS

IF your order contains JUST live worms and is under 2 kilos - whether that's composting worms, wax worms or mealworms you will have the option in the checkout to choose standard delivery at £3.95. This is because we can use Royal Mail for this service.

Otherwise you will see the extra cost options for a courier to deliver your package – please note there is no guaranteed next day service to these areas so please allow extra time and track your package for information.

For Falkirk, Aberdeen Perth Kirkwall Paisley and Inverness Areas (not islands), Isle of Man and Isle of Wight the charge is £14.95. (Postcodes AB37-38 AB41-56 FK 17-21 IV1- 40 IV52-54 IV63 KW1-14 PA21-40 PA80 PH15-50 IM1-9 IM86-87 IM99 PO30-41)

For Scottish Islands, Outer Hebrides, Kilmarnock area, Paisley area, Chanel Islands and Northern Ireland the charge is £19.95 (Postcodes HS1-9 IV41-56 KA27-28 KW15-17 PA20 PA41-78 PH42-44 ZE1-3 BT1-99 JE1-5 GY1-10)

WIGGLY ORDER FORM

PLEASE POST ME TO:

WIGGLY WIGGLERS, LOWER BLAKEMERE FARM, BLAKEMERE, HEREFORDSHIRE, HR2 9PX

Your Name & Address:

Delivery Details: (Edifferent to "Nor Name and Address" OrlD agithe respect of a GRD

Name:Address:	Name: Address:	Name:			
Post Code:—	Notes		Post Cod	e	
email:	Notes	Notes			
Product Name	Size	Price	Quantity	Value	
		Subtotal (exclusion	ding delivery)		
Delivery Please choose the appropriate delivery charge for this order by checking the law beside it.		Standard (Week	day Delivery)		
If you have a Promotional Code please enter it here		TOTAL (ii	ncluding delivery)		
		_			
FOR ORDERS BY CHEQUE PLEASE E LEASE NOTE WE CAN ONLY TAKE DEBIT & CRI	•				
	epit CARD PAYME Your Privacy is then party for the you further malin us to use this infe	s Assured: We do not go is own use. We would like go and for marketing and innution in this way place.		d addresses on to any filling your order to sen skemens. If you do not we uld prefer not to receive	

Our full terms are available at wigglywigglers.co.uk



NEW!

We love to reward all of our customers, old and new.

Why not sign up to our **Green Points** Loyalty Programme today and receive discounts on all future orders!



Find more information at wigglywigglers.co.uk/pages/loyalty-scheme

NEW!

Refer a Friend to
Wiggly Wigglers and get £2.50 in
Wiggly Green Points! + they will
save £2.50 on their first order!

Get a link you can share by email or social media! Share the love with someone who you think will love our British Birdseed + Feeds or Composting Solutions!

Green Points

For More info Click the Green Points Logo on our Website!