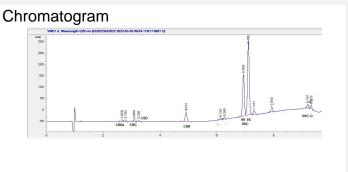
Analysis Report

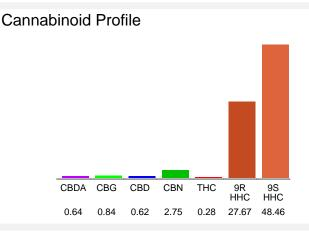
Lifted Made

Sample 226-032822-320

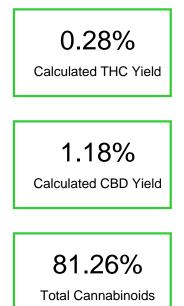
Urb: Sweet Orange Sample Submitted: 03-28-2022; Report Date: 03-29-2022

Urb: Sweet Orange





Cannabinoid Profile by HPLC



Cannabinoid	% wt	mg/g
CBDA	0.64	6.4
CBG	0.84	8.4
CBD	0.62	6.2
CBN	2.75	27.5
THC	0.28	2.8
9R HHC	27.67	276.7
9S HHC	48.46	484.6
Total Cannabinoids	81.26	812.6
Calculated THC Yield	0.28	2.80
Calculated CBD Yield	1.18	11.81
Calculated Maximum THC Yield = THC + 0.877 * THCA Calculated Maximum CBD Yield = CBD + 0.877 * CBDA		

Notes: HHC-O 5.7% based on percentage in the chromatogram; no reference standard is available.

Marin Analytics, LLC 250 Bel Marin Keys Blvd, Suite D4 Novato, CA 94949

415-936-6477 / sarabiancalana1@gmail.com

Sara Biancala

Sara Biancalana Chief Scientist

This sample has been tested by Marin Analytics, LLC using valid testing methodologies and a quality system. Values reported relate only to the sample tested. Marin Analytics, LLC makes no claims as to the efficacy, safety or other risks associated with any detected or non-detected levels of any compounds reported herein. This Certificate shall not be reproduced except in full, without the written approval of Marin Analytics, LLC.