12-Port CAT 5e Vertical Patch Panel



Package Includes:

- A. 12-Port CAT 5e Vertical Patch Panel, 1 Piece
- B. 89D Universal Mounting Bracket, 1 Piece
- C. Installation Instructions MSR-0490, 1 sheet

Features and Benefits

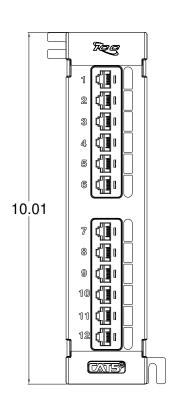
- Wall mounted CAT 5e component rated patch panel provides excellent performance for data Networks requiring maximum speed and bandwidth
- Enhanced crosstalk cancellation reduces return loss and improves performance by rejecting Noise and unwanted signals
- Exceeds ANSI/TIA-568-C requirements for permanent, Channel link and component performances
- Engineered to provide 110 IDC termination reducing installation time
- Includes both TIA-568A and TIA-568B color wiring diagrams
- Backwards compatible to all lower rated category components
- Used with ICPCSJ CAT 5e patch cords, 4-Pair 110 Punch down tool ICACSPDT4P, and ICACSPDT00 110 punch down tool
- UL 1863 compliant
- Country of Origin: Taiwan
- **TAA Compliant**

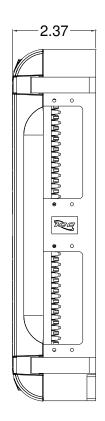
Part No: ICMPP12V5E

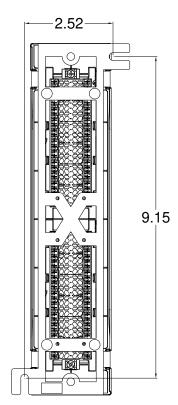
Rev: J2 Page 1 of 2 888-ASK-4ICC icc.com csr@icc.com



Product Specification







NOTE: UNLESS OTHERWISE SPECIFIED

A. Material:

• 12-Port Patch Panel: ABS

• Jack Housing: High Impact, Flame Retardant Plastic, UL 94V-0

• Spring Wire: Phosphor Bronze

• 110 Connector: Phosphor Bronze Alloy with 100 micro-inch Alloy

• Gold Rating: 50 Micro-inches of Gold over 100 micro inches of Nickel

B. Surface Finish: Black Powder Coat

C. Mechanical:

• Mating Force: 100 Grams MIN/Contact

Temperature Range: -40°~70°C

• Plug Retention in Jack: 50N (11 LBS SQ)

• IDC Wire Gauge: 22~24 AWG

D. Electrical:

• Current Rating: 1.5 AMP DC

• Contact Resistance: 2.5 MILOHMS MAX

T568A & T568B Wiring Standards									
IDC Color Assignments									
Jack Pin Number	T568B Wire Colors	T568A Wire Colors							
5	White Blue	White/Blue							
4	Blue	Blue							
1	White/Orange	White/Green							
2	Orange	Green							
3	White/Green	White/Orange							
6	Green	Orange							
7	White/Brown	White/Brown							
8	Brown	Brown							

CAT 5e Connecting Hardware Requirements											
Frequency (MHz)	1.0	4.0	8.0	10.0	16.0	20.0	25.0	31.25	62.5	100	
NEXT Loss (dB)	65.0	65.0	64.9	63.0	58.9	57.0	55.0	53.1	47.1	43.0	
FEXT Loss (dB)	75.1	63.1	57.0	55.1	51.0	49.1	47.1	45.2	39.2	35.1	
RETURN Loss (dB)	35.0	35.0	35.0	35.0	35.0	34.0	32.0	30.1	24.1	20.0	
Insertion Loss (dB)	0.10	0.10	0.10	0.10	0.20	0.20	0.20	0.20	0.30	0.40	



Part No: ICMPP12V5E

Rev: J2 Page 2 of 2 888-ASK-4ICC icc.com csr@icc.com

