



ightarrow

FEATURES INCLUDE:

- COMPACT DESIGN
- NOISELESS TRAILING EDGE DIMMING
- WORKS WITH ZIGBEE COMPATIBLE SYSTEMS
- VOICE CONTROL SUPPORT
- SOFT START SYSTEM
 - TOUCHLINK FOR REMOTE CONTROLS
- COMPATIBLE WITH POPULAR APPS & SYSTEMS
- MEMORY FUNCTION
- LOAD CAPACITY 5W 250W LED






ullet

THE BENEFITS:

- EXTREMELY EASY INSTALLATION
- SUITABLE FOR A WIDE VARIETY OF LAMPS
- CELLPHONE CONTROL FROM ANY
 LOCATION
 - ON / OFF TIME SETTING (TIMER)
- INSTANTLY CREATE YOUR DESIRED MOOD
- APP & SYSTEM VERSATILITY



ADJUSTMENTS



Min. Setting

Set the minimum light level required

Max. Setting

Set the maximum light level required

Dimmer Speed Set the dimming speed

LED indicator

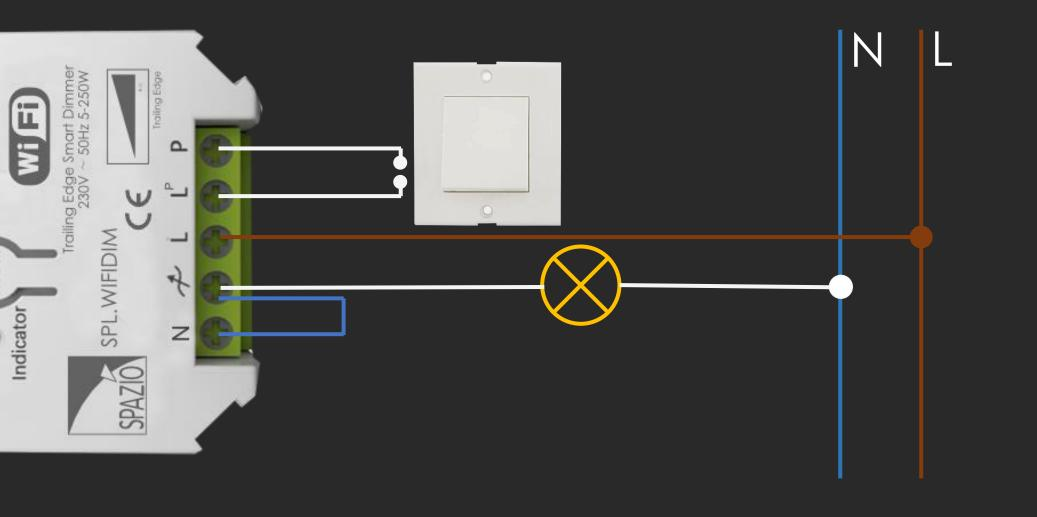
Indicates resets and when the dimmer is in pairing mode

Reset Button

Used to set the dimmer to its factory setting or to pair mode



INSTALLATION

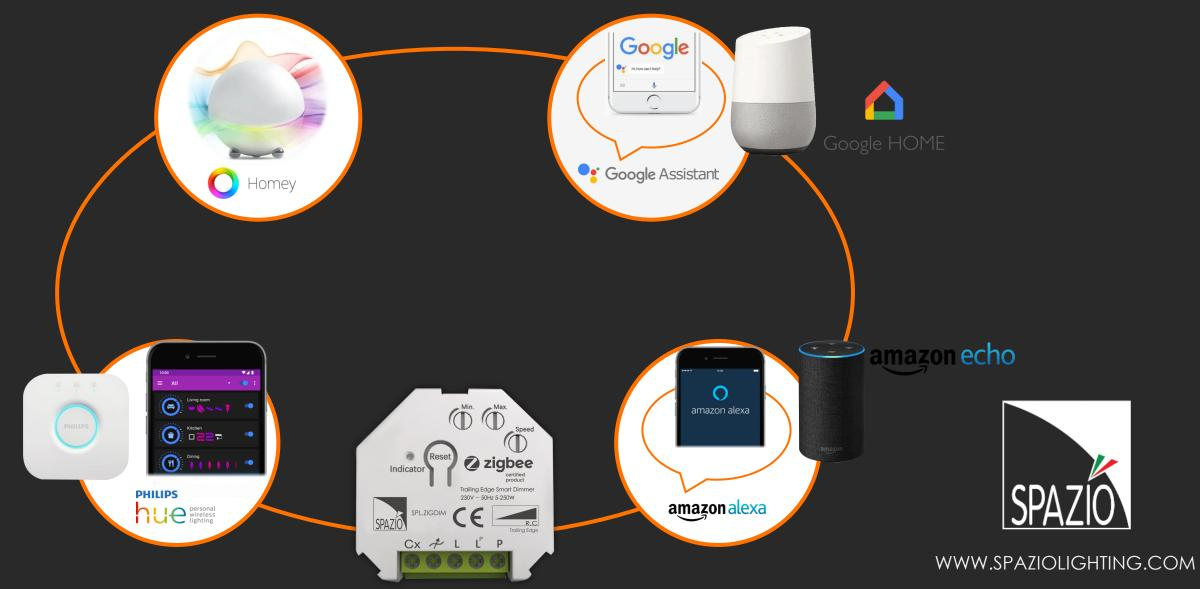




WWW.SPAZIOLIGHTING.COM

CONNECTS TO

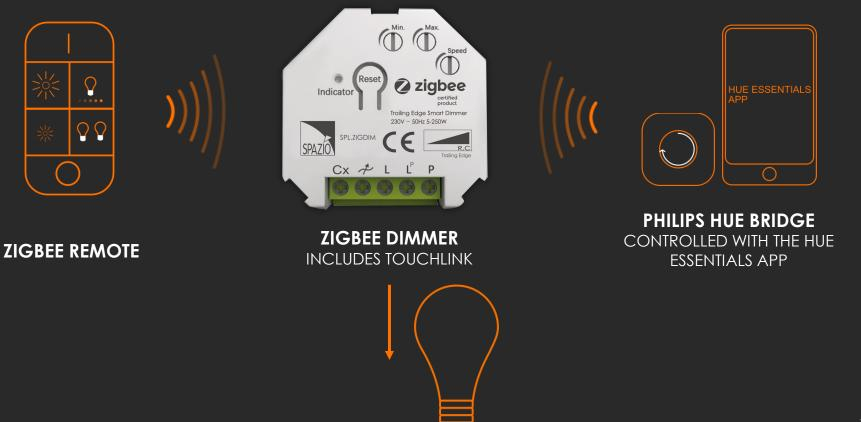
THE ZIGBEE DIMMER WORKS WITH THE FOLLOWING APPS, SYSTEMS AND VOICE CONTROLS.



TOUCHLINK COMMISSIONING

TOUCHLINK IS A FEATURE OF ZIGBEE THAT:

- ALLOWS MULTIPLE DEVICES PHYSICALLY CLOSE TO EACH OTHER TO COMMUNICATE
- THESE DEVICES DO NOT NEED TO BE ON THE SAME NETWORK



SPAZIO

WWW.SPAZIOLIGHTING.COM



VISIT WWW.SPAZIOLIGHTING.COM FOR MORE INFORMATION