INSTRUCTIONS

SUNLUME SOLAR LANTERN

4668.3030

Please read the instructions before commencing use and retain for future reference.

SPECIFICATIONS:

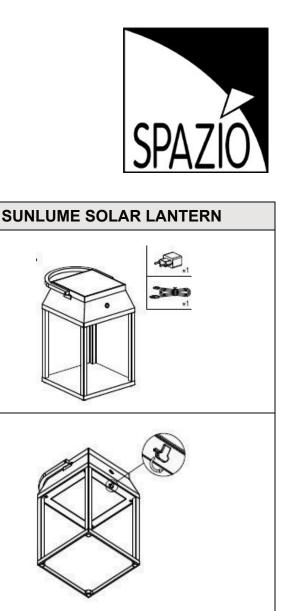
- **Fitting:** Body made in aluminium with clear polycarbonate diffuser.
- Lamp types: 3W / DC3.7V 3000K
- Protection against electric shock: CLASS III
- **Ingress Protection:** IP54. Protection against the entry of dust and water splashes
- Driver: N/A
- Quality/Corrosive rating: Suitable for indoor / outdoor domestic and commercial use.
- Ambient temperature range: -25°C to +55°C.
- Battery type: Lithium
- Charge time: 16~17hrs (sunshine), 6~7hrs (USB Charging)
- Working time: 9hrs

INSTALLATION INSTRUCTIONS:

- The on / off touch switch is situated at the top of the lamp shade.(Fig. 1)
- The micro USB port is on the base of the fitting. (Fig. 2) You can recharge the fitting through the micro USB port or sunlight.

WARNING:

Ensure all items and screws are secure and fitted correctly.



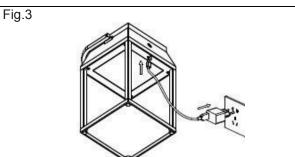
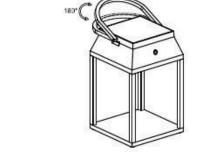


Fig.4

Fig.1

Fig.2



Spazio Lighting (Pty) LTD. JOHANNESBURG OFFICE: 52 Andries Street | Wynberg/Sandton CAPE TOWN OFFICE: 36 Milner Street | Paarden Eiland DURBAN OFFICE: 31 Solstice Road | Umhlanga Ridge 011 555 5555 (Central Switchboard) | info@spazio.co.za