

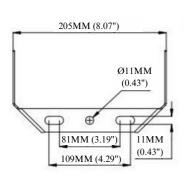
CFM Series

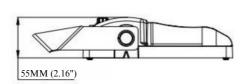
MARINE GRADE LED FLOODLIGHT - 50W

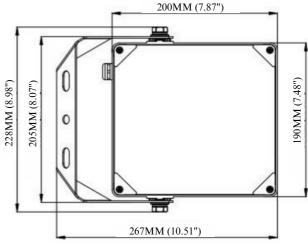




The CFM Series LED floodlights are the latest edition to Integrated Power's commercial floodlight range. Built with an anti-corrosive protective coating to withstand harsh environmental conditions. Includes a stainless steel bracket with a heavy duty housing.







Features

- · Heavy Duty Construction
- · Anti-corrosion protective coating
- · ZAM coated bracket
- High lumen output
- Symmetric/Asymmetric optics available
- Dimmable: No (0-10V optional)

Applications

- Ports
- Transportation
- Industrial sites
- Marine
- Coastal areas











1300 551 942

Standard Specifications

Option List

Rated Input Power: 50W

• Lumen Output: 6,500lm

• Colour Temperature: 5000K (3000K, 4000K optional)

CRI Rating: CRI>80SDCM Rating: < 5

Beam Angle: Symmetric/Asymmetric
Operating Temperature: -30/+50°C

• Service Life: L70 > 63,000hrs

IP Rating: IP66IK Rating: IK08Weight: 1.8kg

Models List

5000K / Asymmetric Optic 5000K / Symmetric Optic CFM50SI5KN01

CFM50SI5KN02

Accessories

Pole Bracket Adaptor - 60mm

Pole Clamp Bracket 40-150mm

CFPBR01

CFCL150B

IES Files

IES CFM50SI5KN01 50W ASYM

IES CFM50SI5KN02 50W SYM











