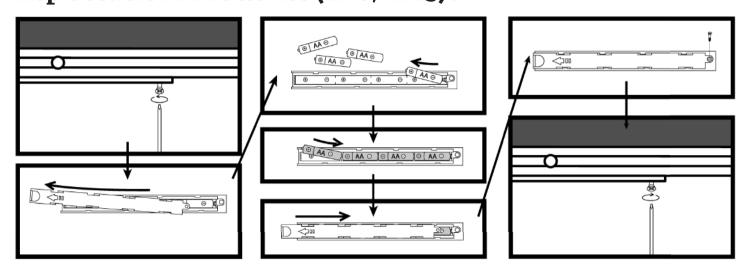
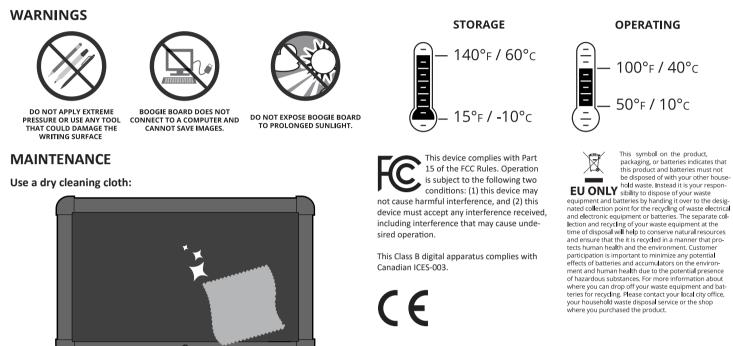
<b>KENT</b> DISPLAYS	16002273 - EB17059 User Guide (Region A)			Rev: B
	Output at 100%	Ink & Material: Reference Specification File		
	Reviewed by: Kari Luoma, Dustin Fickert		Review date: 2018-09-12	
	Created by: Bryan Gilligan		DCO: 5338	

# BACK

#### **Replaceable AA Batteries (LR6, AM3) :**



Retain these instructions. Failure to follow these safety instructions could result in fire, electric shock, other injury, damage to Boogie Board Blackboard or other property. Do not use Boogie Board Blackboard for other than intended use. This product is not intended for use by young children without supervision. Do not attempt to open this product other than to replace the batteries using the battery cover. Only use AA Alkaline (LR6, AM3) batteries with this product. Non-rechargeable batteries are not to be recharged. Rechargeable batteries are only to be charged under adult supervision. Rechargeable batteries are to be removed from the product before being charged. Batteries are to be inserted with the correct polarity. Do not mix types, grades, brands, new, or used batteries. Replace all batteries at the same time. The supply terminals are not to be short-circuited. Exhausted batteries are to be removed from product. Remove batteries if product is to be left unused for a long time. Upon disposal of this product, remove batteries and recycle properly.



Blackboard

FRONT

<sup>by</sup> boogie board

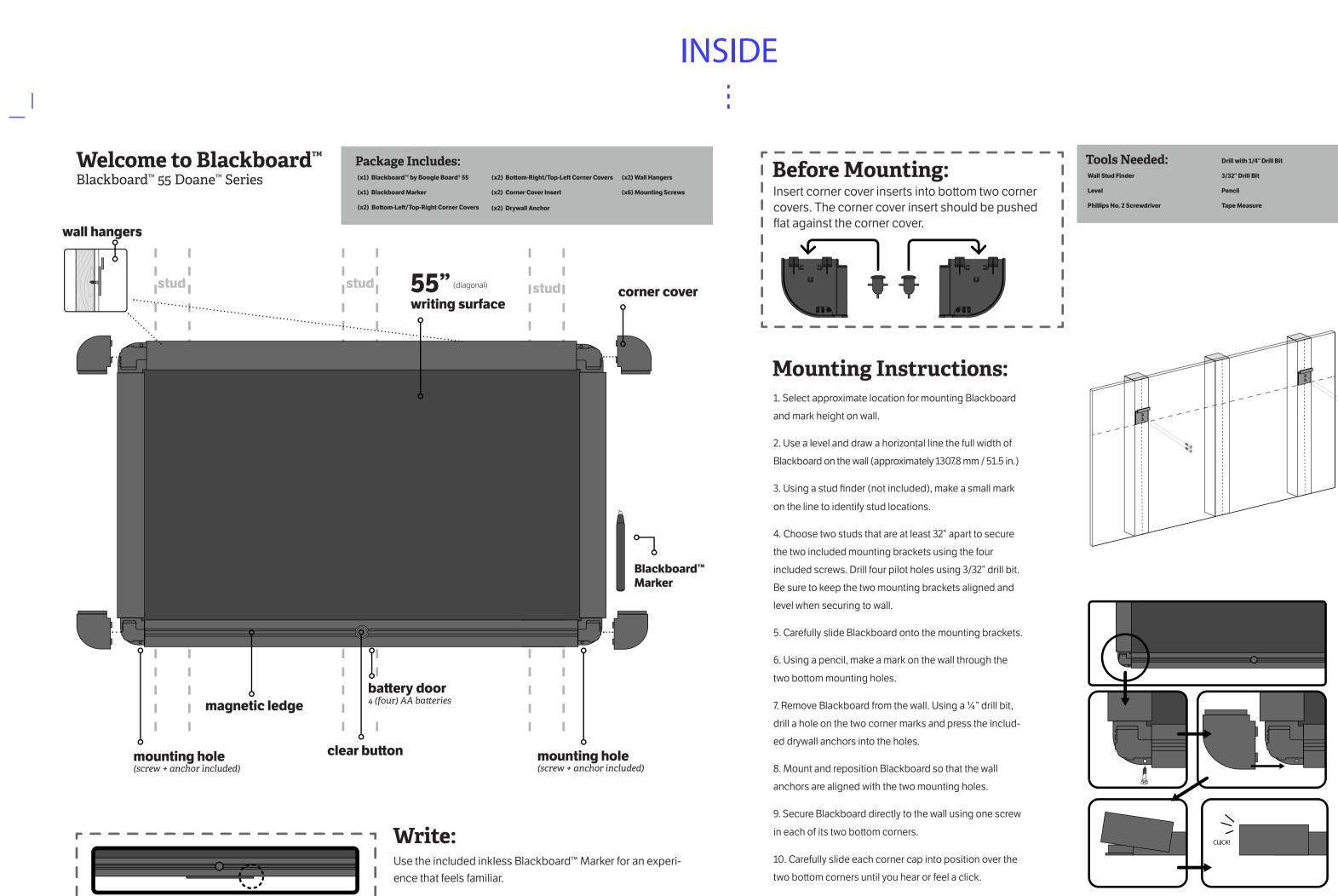
Questions? Need help? Contact us. support@kentdisplays.com Technical Support: 1-855-224-0888 (8am - 5pm EST)

Blackboard 🗛 🔂 📧 Kent Disp**l**ays, oooaie board 343 Portage Blvd., Assembled in USA Kent, Ohio 44240 16002273B

### **INSTRUCTION MANUAL**

1

## WriteOnBlackboard.com/55



#### **Before first use:**

Be sure to remove the plastic tab located on the battery door before use.

**Clear:** A simple press of the Clear Button clears the Blackboard's

entire writing surface.