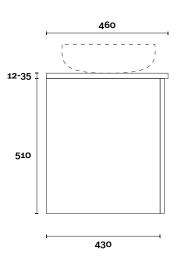
Port 1 600mm centre basin

PROFILE



Top Thickness

Caesarstone: 20mm

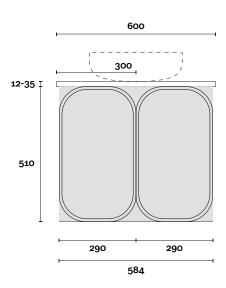
Stone Ambassador: 20mm

Dekton: 12mm

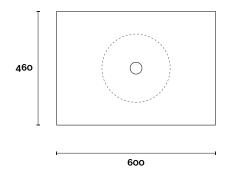
Vasari: 12mm Symphony: 20mm

Timber: 30-35mm (Above counter only)

CONFIGURATION



TOP



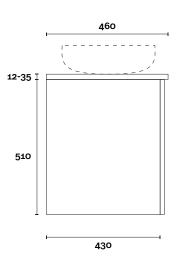
Note:

• Stone & Timber waste centre: 300mm std (may vary depending on basin)

Plumbing allowance

Port Port 2 750mm centre basin

PROFILE



Top Thickness

Caesarstone: 20mm

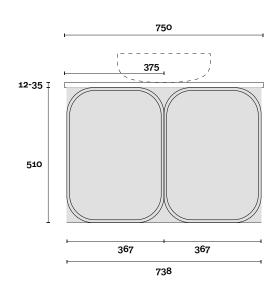
Stone Ambassador: 20mm

Dekton: 12mm

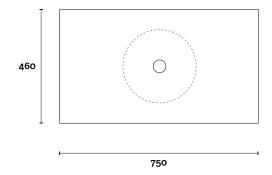
Vasari: 12mm Symphony: 20mm

Timber: 30-35mm (Above counter only)

CONFIGURATION



TOP



Note:

• Stone & Timber waste centre: 375mm std (may vary depending on basin)

Plumbing allowance

Port Port 3 900mm centre basin

Top Thickness Dekton: 12mm Symphony: 20mm

ъ,

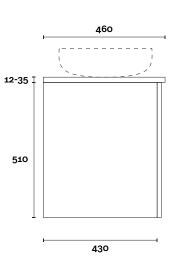
Symphony: 20mm Timber: 30-35mm (Above counter only)

Note:

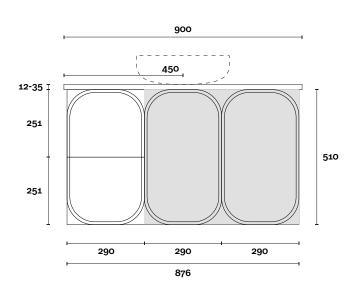
• Stone & Timber waste centre: 450mm std (may vary depending on basin)

Plumbing allowance

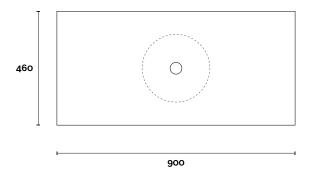
PROFILE



CONFIGURATION



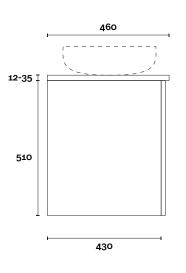
TOP



Port

Port 4 900mm off centre basin

PROFILE



Top Thickness

Caesarstone: 20mm

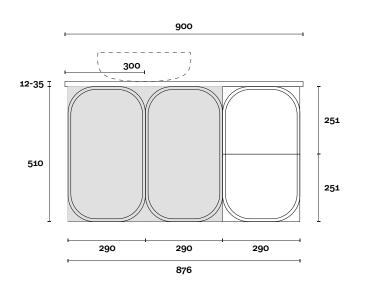
Stone Ambassador: 20mm

Dekton: 12mm

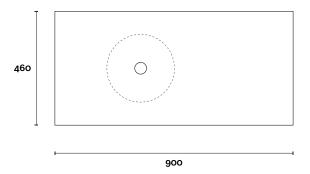
Vasari: 12mm Symphony: 20mm

Timber: 30-35mm (Above counter only)

CONFIGURATION



TOP



Note:

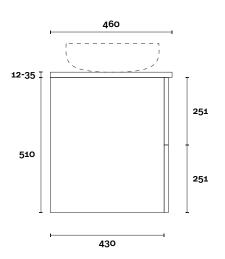
Stone & Timber waste centre: 300mm std (may vary depending on basin)
Available with left or right hand basin

Plumbing allowance

Port

Port 5 1200mm centre basin

PROFILE



Top Thickness

Caesarstone: 20mm

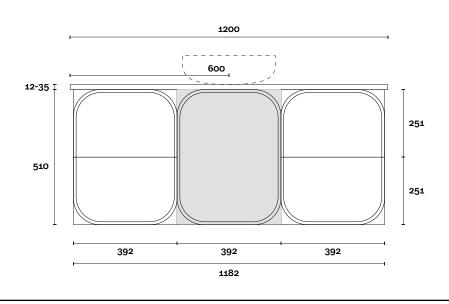
Stone Ambassador: 20mm

Dekton: 12mm

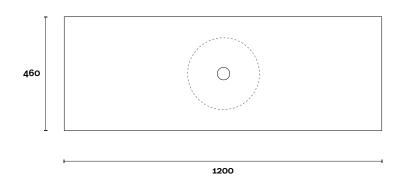
Vasari: 12mm Symphony: 20mm

Timber: 30-35mm (Above counter only)

CONFIGURATION



TOP



Note:

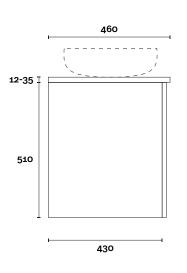
• Stone & Timber waste centre: 600mm std (may vary depending on basin)

Plumbing allowance

Port

Port 6 1200mm off centre basin

PROFILE



Top Thickness

Caesarstone: 20mm

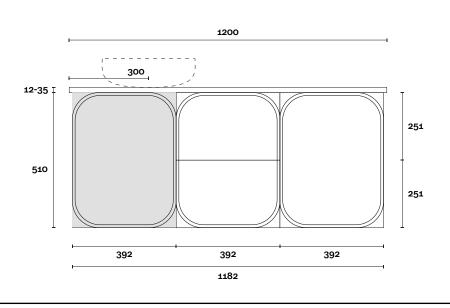
Stone Ambassador: 20mm

Dekton: 12mm

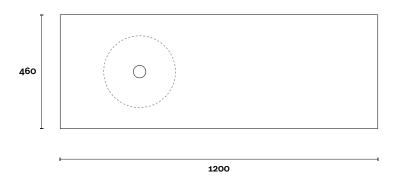
Vasari: 12mm Symphony: 20mm

Timber: 30-35mm (Above counter only)

CONFIGURATION



TOP



Note:

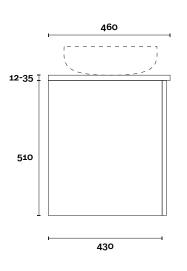
Stone & Timber waste centre: 300mm std (may vary depending on basin)
Available with left or right hand basin

Plumbing allowance

Port 7 1200mm double

Port 7 1200mm double basin

PROFILE



Top Thickness

Caesarstone: 20mm

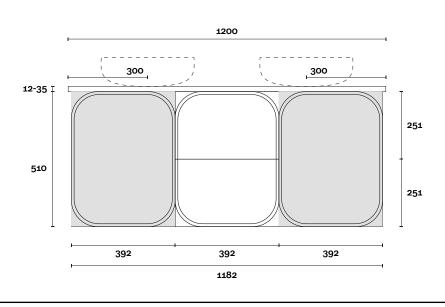
Stone Ambassador: 20mm

Dekton: 12mm

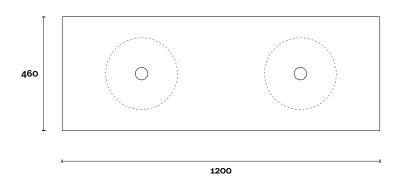
Vasari: 12mm Symphony: 20mm

Timber: 30-35mm (Above counter only)

CONFIGURATION



TOP



Note:

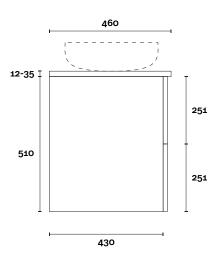
• Stone & Timber waste centre: 300mm std (may vary depending on basin)

Plumbing allowance

Port

Port 8 1500mm centre basin

PROFILE



Top Thickness

Caesarstone: 20mm

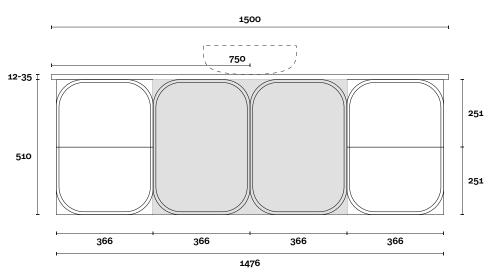
Stone Ambassador: 20mm

Dekton: 12mm

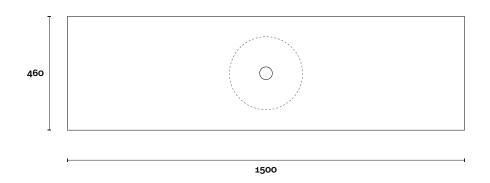
Vasari: 12mm Symphony: 20mm

Timber: 30-35mm (Above counter only)

CONFIGURATION



TOP



Note:

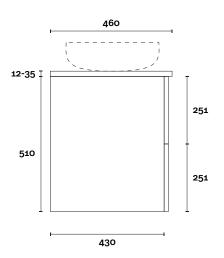
• Stone & Timber waste centre: 750mm std (may vary depending on basin)

Plumbing allowance

Port

Port 9 1500mm off centre basin

PROFILE



Top Thickness

Caesarstone: 20mm

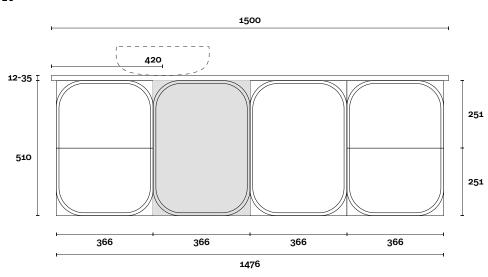
Stone Ambassador: 20mm

Dekton: 12mm

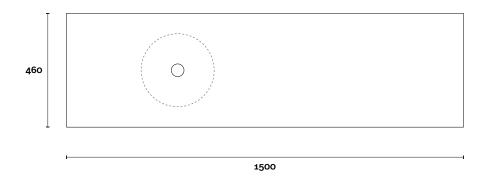
Vasari: 12mm Symphony: 20mm

Timber: 30-35mm (Above counter only)

CONFIGURATION



TOP



Note:

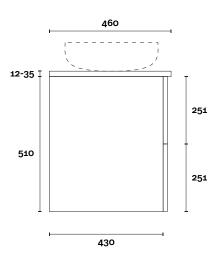
Stone & Timber waste centre: 420mm std (may vary depending on basin)
Available with left or right hand basin

Plumbing allowance

Port

Port 10 1500mm double basin

PROFILE



Top Thickness

Caesarstone: 20mm

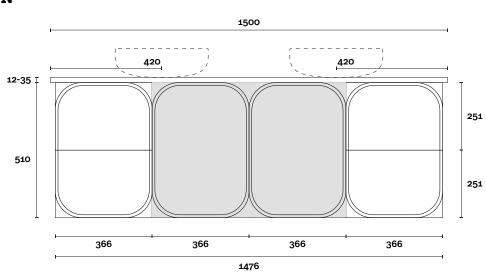
Stone Ambassador: 20mm

Dekton: 12mm

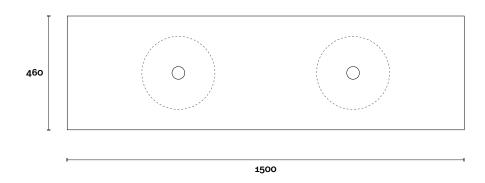
Vasari: 12mm Symphony: 20mm

Timber: 30-35mm (Above counter only)

CONFIGURATION



TOP



Note:

• Stone & Timber waste centre: 420mm std (may vary depending on basin)

Plumbing allowance