	T.					i	
VALVE	VALVE MATERIAL	D114511010110				ACTUATOR	FLOW
SIZE		DIMENSIONS			WEIGHT	TORQUE	COEFFICIENT
(NPT)		Α	В	С	(LBS)	(IN/LBS)	CV
1/2"	BRASS	5.58	2.60	7.02	8.16	150*	19
3/4"		5.75	2.93	7.51	8.39	150*	34
1"		6.06	3.56	7.83	8.83	150*	52
1 1/2"		6.58	4.60	9.13	10.65	150*	143
2"		6.94	5.31	9.72	12.96	300	205
2-1/2"		7.33	6.10	10.86	16.14	600	475
3"		7.73	6.89	11.65	21.16	600	780
1/2"	STAINLESS STEEL (316 SS)	5.68	2.80	7.78	8.18	150*	38
3/4"		5.78	3.00	7.93	8.67	150*	71
1"		6.00	3.43	8.43	9.66	150*	110
1 1/2"		6.51	4.46	9.48	11.65	150*	350
2"		6.98	5.40	10.23	14.88	300	600

^{*} ACTUATOR TORQUE FOR THESE UNITS WITH DC VOLTAGE IS 300 IN/LBS.

NOTES:

1. RATED PRESSURE: BRASS 600 PSIG COLD WOG. SS 900 PSIG COLD WOG

2. VALVES ARE FULL PORT 2 PIECE BALL VALVES

3. AVAILABLE ELECTRICAL: -115VAC-1PH-50/60HZ, MAX CURRENT: 1.7 AMPS

-230VAC-1PH-50/60HZ, MAX CURRENT: 0.9 AMPS

-12VDC, MAX CURRENT: 1.7 AMPS -24VDC, MAX CURRENT: 0.9 AMPS

(DC VOLTAGE UNITS ARE SUPPLIED WITH POWER CORD BUT WITHOUT PLUG)

4. AVAILABLE CONTROLS: -EXTERNAL MEMBRANE KEYPAD WITH LCD DISPLAY -INTERNAL DIPSWITCH CONTROLS FOR TIME CYCLE

SETTING (INCLUDES EXTERNAL PUSH-TO-TEST

BUTTON WITH POWER LED).

ALSO AVAILABLE: THE ABOVE MENTIONED CONTROLS WITH ALARM

RELAY & CONTACTS (CONTACT RATING 10A @

125VAC)

5. ENCLOSURE RATING: NEMA 1 (LCD VERSION)

NEMA 4 (DIPSWITCH VERSION)

6. AMBIENT TEMPERATURE OPERATING RANGE:

40 TO 120°F (LCD VERSION)

0 TO 120°F (DIPSWITCH VERSION)

7. VALVE INTERNAL MATERIALS:

BRASS VALVES: BALL-CHROME PLATED BRASS

STEM-BRASS, NICKEL PLATED

SEAT-RTFE

316 SS VALVES; **BALL-316SS**

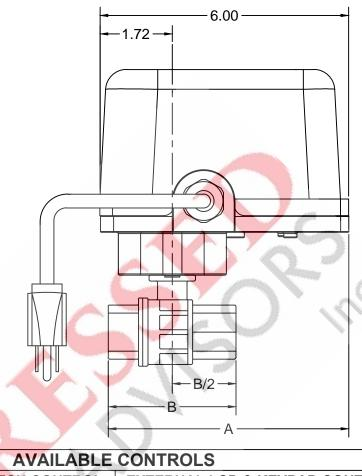
STEM-316SS SEATS-PTFE/TFM

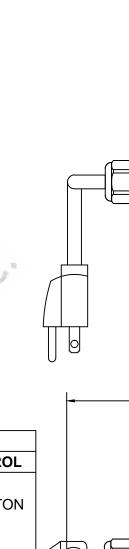


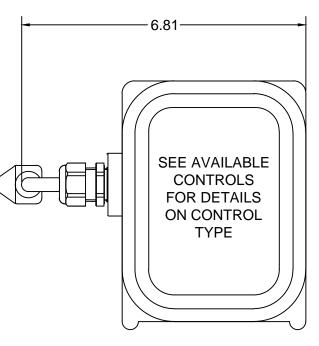
Compressed Air Advisors, Inc.

Phone: 877.247.2381

info@compressedairadvisors.com www.compressedairadvisors.com







APP'L

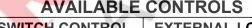
DATE

10/17/11

LVL

ECN

NO1414



INTERNAL DIPSWITCH CONTROL **EXTERNAL LCD & KEYPAD CONTROL** -ADJUST LCD **UP BUTTON** DISPLAY **POWER** ON ENTER LIGHT **BUTTON** ON PUSH TO TEST MODE BUTTON ─ ADJUST PUSH-TO-TEST BUTTON >

THIS DRAWING IS THE PROPERTY OF

VAN AIR INC.

AND IS SUBJECT TO RETURN UPON REQUEST. IT SHALL NOT BE COPIED OR DUPLICATED IN ANY MANNER AND SHALL NOT BE SUBMITTED TO OUTSIDE PARTIES FOR EXAMINATION WITHOUT THE CONSENT OF VAN AIR INC IT SHALL BE USED FOR REFERENCE TO WORK UNDER CONTRACT OR PROPOSALS SUBMITTED BY VAN AIR INC ONLY.

MOTORIZED DRAIN VALVE MDV400

DRWN BY: WLN DATE: 06-11-01 DRWG No. SD-80047 CHECKED: DK SCALE: NONE

APP'L: DK

DOWN **BUTTON**

A DIVISION OF **VAN AIR INC.** LAKE CITY, PA 16423 (814)774-2631 FAX:(814)774-4065