SIRIUS SOFA SYSTEM WORKSHEET

ANTHONY GUERREE



Named after the brightest star in the night sky, Sirius is a contemporary and fully-upholstered modular sofa that provides a space for sharing, working or even a place where meals can be enjoyed. Right angles and curves combine for a flexible and asymmetrical interior landscape. A diverse selection of modules allows for numerous possible configurations.

DEFINING YOUR CONFIGURATION

You can create your desired configuration using one of the following methods:

COMMON CONFIGURATIONS

Find common configurations on pages 2-5. Each configuration can be ordered as drawn.

A LA CARTE

Define your own configuration using individual modules. Modules, procedures and graph paper can be found on pages 7-14.

COMMON DIMENSIONS

The sofa has a seat height of 41.5cm | 16 $1/3^{\prime\prime}$ and backrest height of 65.5cm | 25 $4/5^{\prime\prime}$

SCATTER CUSHIONS

Scatter cushions are available in two sizes and are included in most pre-defined modules: Modules with backrest E or backrest ZL/ZR come with one medium scatter cushion (W50 \times H50 cm \mid W19 3/4 \times H19 3/4 "). Modules with any other back come with one medium (W50 \times H50 cm \mid W19 3/4 \times H19 3/4 ") and one small scatter cushion (W50 \times H25 cm \mid W19 3/4 \times H9 4/5 "). Ottomans and seats without backrests do not come with scatter cushions. Additional scatter cushions can be ordered separately. Specify these on the Finishing Touches page.

VELCRO CONNECTORS

Velcro connectors will be provided to fix the modules into the configuration ordered.

SIRIUS SOFA BY ANTHONY GUERREE

Tick your chosen configuration. NOTE: The scatter cushions included in the drawings are included with the configuration.

D

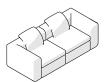
172 01 MEDIUM SOFA WITH ARMS

(ZLJ + ZRJ)

 $W212 \times D91 \times H65.5 cm$

W83 1/2 × D35 4/5 × H25 4/5 "



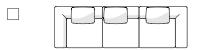


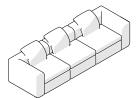
172 02 LONG SOFA WITH ARMS

(ZLJ + EJ + ZRJ)

 $W292 \times D91 \times H65.5$ cm

W115 × D35 4/5 × H25 4/5 "





172 03R CORNER UNIT SOFA (ILM + ZRVL OR IRM + ZLVR)

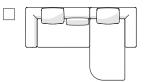
OR

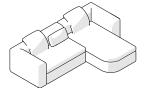
172 03L CORNER UNIT SOFA

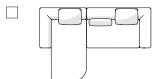
(IRM + ZLVR)

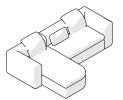
 $W252 \times L166 \times H65.5 cm$

W99 1/4 × L65 2/5 × H25 4/5 "









172 04R CORNER UNIT SOFA

(FYL + J + ILYR)

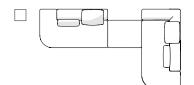
OR

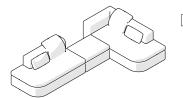
172 04L CORNER UNIT SOFA

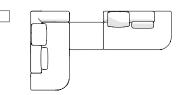
(FYR + J + IRYL)

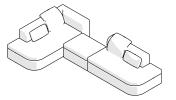
 $W331 \times L186 \times H65.5 cm$

W130 1/3 × L73 1/4 × H25 4/5 "









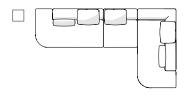
SIRIUS SOFA BY ANTHONY GUERREE

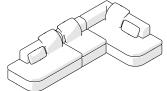
Tick your chosen configuration. NOTE: The scatter cushions included in the drawings are included with the configuration.

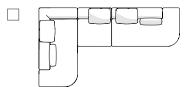
<u>D</u>

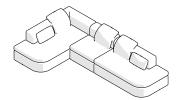
3

172 05R CORNER UNIT SOFA
(FYL + EJ + ILYR)
OR
172 05L CORNER UNIT SOFA
(FYR + EJ + IRYL)
W331 × L186 × H65.5 cm
W130 1/3 × L73 1/4 × H25 4/5 "

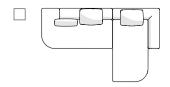


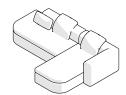


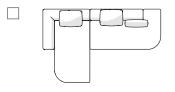


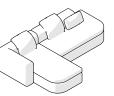


172 06L CORNER UNIT SOFA
(ZRVR + FYL)
OR
172 06R CORNER UNIT SOFA
(ZLVL + FYR)
W266 × L166 × H65.5 cm
W104 3/4 × L65 2/5 × H25 4/5 "

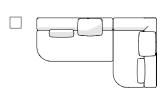


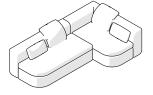


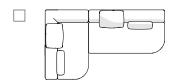


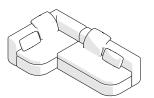


172 07R CORNER UNIT SOFA
(GUL + ILTR)
OR
172 07L CORNER UNIT SOFA
(GUR + IRTL)
W251 × L146 × H65.5cm
W98 4/5 × L57 1/2 × H25 4/5 "









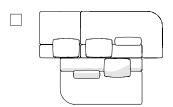
SIRIUS SOFA BY ANTHONY GUERREE

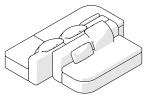
Tick your chosen configuration. NOTE: The scatter cushions included in the drawings are included with the configuration.

<u>D</u>

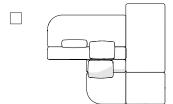
4

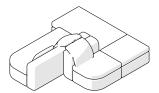
172 08 ISLAND SOFA (GUL + EJ + FYL) W240 × D182 × H65.5cm W94 1/2 × L71 3/4 × H25 4/5 "



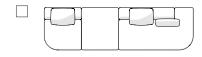


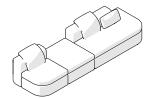
172 09 ISLAND SOFA (GUR + EQL + J + P) W240 x D205 x H65.5cm W94 1/2 x D80 3/4 x H25 4/5 "





172 10 LINEAR SOFA WITH CENTRAL OTTOMAN
(EQL + O + FYR)
W320 x D91 x H65.5 cm
W126 x D35 4/5 x H25 4/5 "





SIRIUS SOFA BY ANTHONY GUERREE

Tick your chosen configuration. NOTE: The scatter cushions included in the drawings are included with the configuration.

D

5

172 O OTTOMAN

 $W80 \times D91 \times H41.5$ cm

W31 1/2 × D35 4/5 × H16 1/3 "





172 SL OTTOMAN WITH ROUNDED EDGE -

LEFT

172 SR OTTOMAN WITH ROUNDED EDGE -

RIGHT

 $W80 \times D91 \times H41.5$ cm

W31 1/2 × D35 4/5 × H16 1/3 "







FINISHING TOUCHES

SILLALS	SOFA	RY	ANTHONY	CHERRE

If you wish to order scatter cushions additional to those included with your chosen configuration, please specify this below, along with your chosen upholstery then sign to confirm your configuration and selections.

SCATTER CUSHIONS		QUANTITY
72MU MEDIUM SCATTER CUSHION 150 × H50 cm 119 3/4 × H19 3/4 "		
72SU SMALL SCATTER CUSHION TO THE TOTAL TOTA		
JPHOLSTERY PLEASE SPECIFY		
DATE:	ORDER ID:	
CLIENT NAME:		
By signing below, the client confirms naterials of the unit ordered.	the configur	ation and
Client signature	Date	
Calos Associato signaturo	Dato	

SALES@DELAESPADA.COM

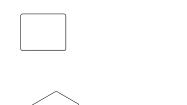
SIRIUS SOFA BY ANTHONY GUERREE



Below is a list of modules organised by seat. Select your preferred modules from pages 7-11 then use the space on pages 12-13 to draw your chosen configuration, before completing page 14. Seat height is $41.5 \, \text{cm} \mid 16 \, 1/3$ ". Backrest height is $65.5 \, \text{cm} \mid 25 \, 4/5$ ". NOTE 1: Modules cannot be attached to the following: curved edges of seats, or the overhanging portion of a backrest where longer than the seat to which it is attached.

MODULES

SEAT J



172J

SEAT J W80 × D65 cm W31 1/2" × D25 2/3 "





172EJ

SEAT J + BACK E W80 × D91 cm W31 1/2 × D35 4/5 "

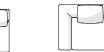








SEAT J + BACK F L/R W120 × D91 cm W47 1/4 × D35 4/5 "







SEAT J + BACK ZL/ZR W106 × D91 cm W41 3/4 × D35 4/5 "

172ZRJ





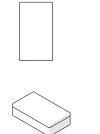




172ILJ 172IRJ

SEAT J + BACK IL/IR W146 × D91 cm W57 1/2 × D35 4/5 "

SEAT P



172P

SEAT P W80 × L140 cm W31 1/2 × L55 1/8 "



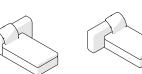


172EP

SEAT P + BACK E W80 × L166 cm W31 1/2 × L65 2/5 "







172FPL 172FPR

SEAT P + BACK F L/R W120 × L166 cm W47 1/4 × L65 2/5 "









172ZRP

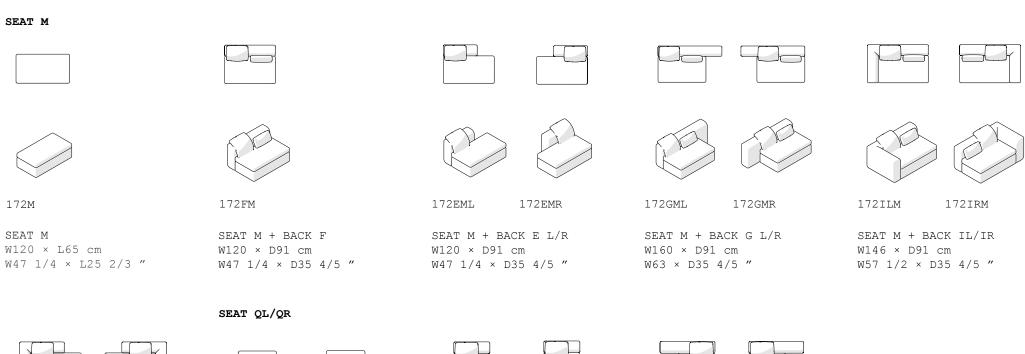
SEAT P + BACK ZL/ZR W106 × L166 cm W41 3/4 × L65 2/5 "

D

Below is a list of modules organised by seat. Select your preferred modules from pages 7-11 then use the space on pages 12-13 to draw your chosen configuration, before completing page 14. Seat height is 41.5cm | 16 1/3". Backrest height is 65.5cm | 25 4/5". NOTE 1: Modules cannot be attached to the following: curved edges of seats, or the overhanging portion of a backrest where longer than the seat to which it is attached.

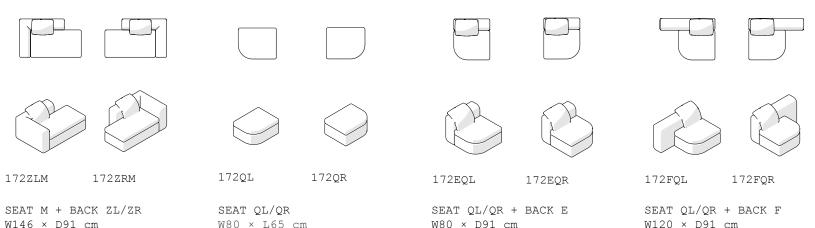
MODULES

W57 1/2 × D35 4/5 "



W31 1/2 × D35 4/5 "

W47 1/4 × D35 4/5 "



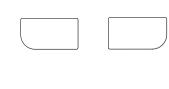
W31 1/2 × L25 2/3 "

D

Below is a list of modules organised by seat. Select your preferred modules from pages 7-11 then use the space on pages 12-13 to draw your chosen configuration, before completing page 14. Seat height is 41.5cm | 16 1/3". Backrest height is 65.5cm | 25 4/5". NOTE 1: Modules cannot be attached to the following: curved edges of seats, or the overhanging portion of a backrest where longer than the seat to which it is attached.

MODULES

SEAT TL/TR







SEAT TL/TR W120 × L65 cm W47 1/4 × L25 2/3 "



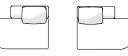




172FTL 172FTR

SEAT TL/TR + BACK F $W120 \times D91 cm$ W47 1/4 × D35 4/5 "







172ETL 172ETR

SEAT TL/TR + BACK E W120 × D91 cm W47 1/4 × D35 4/5 "











SEAT TL/TR + BACK E I (INVERSE) $W120 \times D91 cm$ W47 1/4 × D35 4/5 "







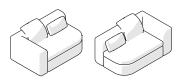


172GTL 172GTR

 $W160 \times D91 cm$ W63 × D35 4/5 "





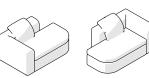


172ILTR 172IRTL

SEAT TL/TR + BACK IL/IR $W146 \times D91 cm$ W57 1/2 × D35 4/5 "







172ZRTL

172ZLTR

SEAT TL/TR + BACK ZL/ZR $W146 \times D91 cm$ W57 1/2 × D35 4/5 "







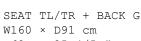
172ZRTRI

172ZLTLI

SEAT TL/TR + BACK ZL/ZR I (INVERSE) $W146 \times D91 cm$ W57 1/2 × D35 4/5 "











SIRIUS SOFA BY ANTHONY GUERREE

13 to /5**".**

SEAT UL/UR + BACK ZL/ZR

W73 1/4 × D35 4/5 "

(INVERSE)

 $W186 \times D91 cm$

Below is a list of modules organised by seat. Select your preferred modules from pages 7-11 then use the space on pages 12-13 to draw your chosen configuration, before completing page 14. Seat height is $41.5 \, \text{cm} \mid 16 \, 1/3$ ". Backrest height is $65.5 \, \text{cm} \mid 25 \, 4/5$ ". NOTE 1: Modules cannot be attached to the following: curved edges of seats, or the overhanging portion of a backrest where longer than the seat to which it is attached.

10

D

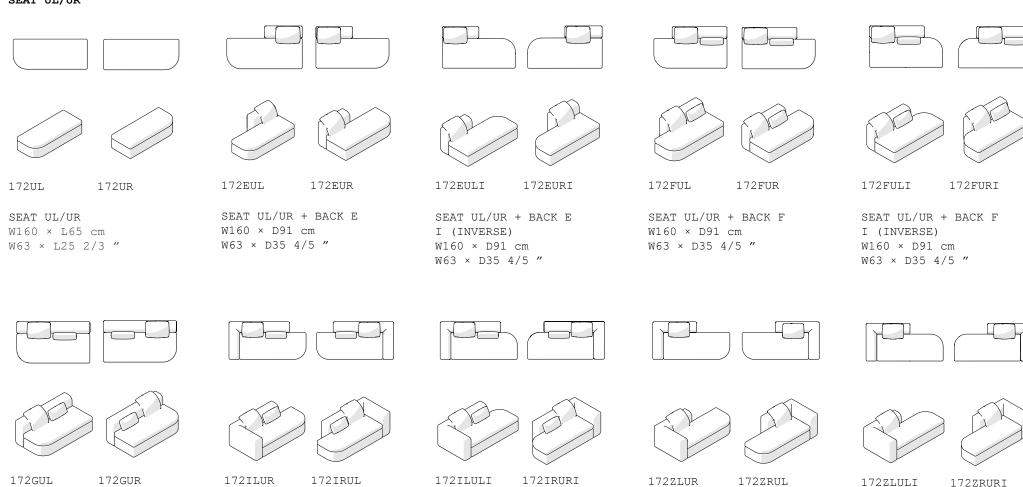
MODULES

SEAT UL/UR

SEAT UL/UR + BACK G

W160 × D91 cm

W63 × D35 4/5 "



SEAT UL/UR + BACK IL/IR

W73 1/4 × D35 4/5 "

I (INVERSE)

 $W186 \times D91 cm$

SEAT UL/UR + BACK ZL/ZR

W73 1/4 × D35 4/5 "

 $W186 \times D91 cm$

SEAT UL/UR + BACK IL/IR

W73 1/4 × D35 4/5 "

 $W186 \times D91 cm$

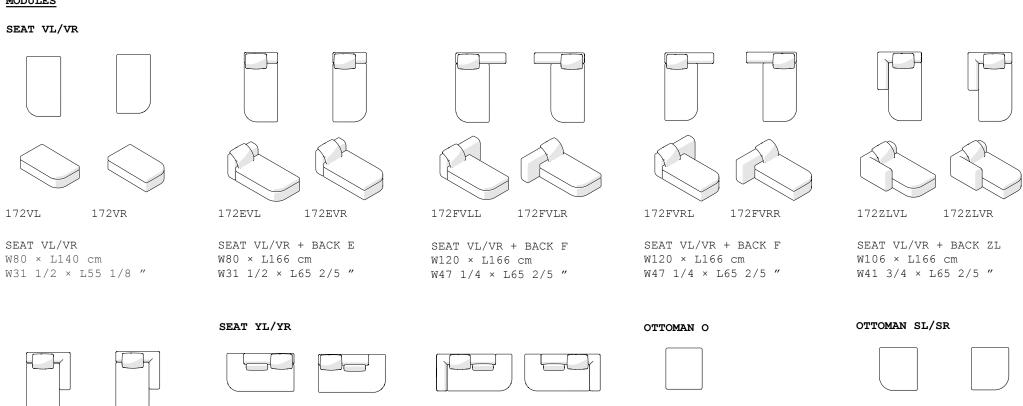
SIRIUS SOFA BY ANTHONY GUERREE

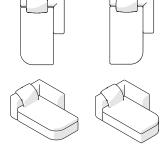
Below is a list of modules organised by seat. Select your preferred modules from pages 7-11 then use the space on pages 12-13 to draw your chosen configuration, before completing page 14. Seat height is 41.5cm | 16 1/3". Backrest height is 65.5cm | 25 4/5". NOTE 1: Modules cannot be attached to the following: curved edges of seats, or the overhanging portion of a backrest where longer than the seat to which it is attached.



11

MODULES





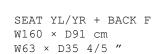
SEAT VL/VR + BACK ZR $W106 \times L166 cm$

W41 3/4 × L65 2/5 "

172ZRVR

172ZRVL



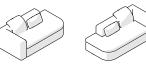


172FYR

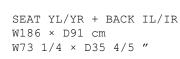
172FYL



172ILYR



172IRYL





1720

OTTOMAN O $W80 \times D91 cm$ W31 1/2 × D35 4/5 "





172SL 172SR


OTTOMAN SL/SR $W80 \times D91 cm$ W31 1/2 × D35 4/5 "

DRAW YOUR CHOSEN CONFIGURATION

Choosing from the modules detailed on pages 7-11, create your configuration and draw it in the space below. NOTE: Modules cannot be attached to the following: curved edges of seats, or the overhanging portion of a backrest where the backrest is longer than the seat to which it is attached.

1:

D



SIRIUS SOFA BY ANTHONY GUERREE

DRAW YOUR CHOSEN CONFIGURATION

Choosing from the modules detailed on pages 7-11, create your configuration and draw it in the space below. NOTE: Modules cannot be attached to the following: curved edges of seats, or the overhanging portion of a backrest where the backrest is longer than the seat to which it is attached.

<u>D</u>



FINISHING TOUCHES

SIRIUS SOFA BY ANTHONY GUERREE

If you wish to order scatter cushions additional to those included with your chosen modules, please specify this below, along with your chosen upholstery then sign to confirm your selection.

<u>D</u>	

SCATTER CUSHIONS		QUANTITY
172MU MEDIUM SCATTER CUSHION W50 × H50 cm W19 3/4 × H19 3/4 "		
172SU SMALL SCATTER CUSHION W50 × H25 cm W19 3/4 × H9 4/5 "		
UPHOLSTERY PLEASE SPECIFY		
DATE:	ORDER ID:	
CLIENT NAME:		
By signing below, the client confirms materials of the unit ordered.	the configur	ration and
Client signature	Date	
Sales Associate signature	Date	

.