INSTRUCTION MANUAL



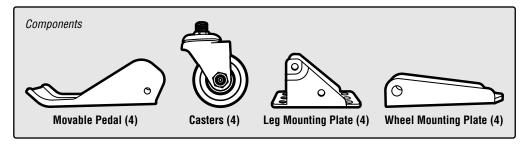
MODEL CA2580

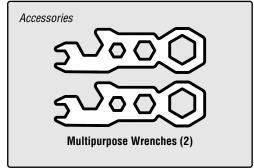
2.5-INCH RETRACTABLE **WORKBENCH CASTERS (4-PACK)**

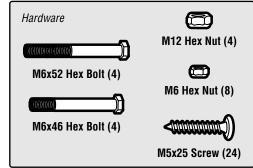
SPECIFICATIONS

Model	CA2580
Diameter	2.5 Inches
Capacity	Combined: 600 Pounds (Evenly Distributed)
	Individual: 150 Pounds

PACKING LIST







NEED HELP? CONTACT US!

Have product questions? Need technical support? Please feel free to contact us:

1-847-429-9263 (M-F 8AM-5PM CST)



TECHSUPPORT@WENPRODUCTS.COM

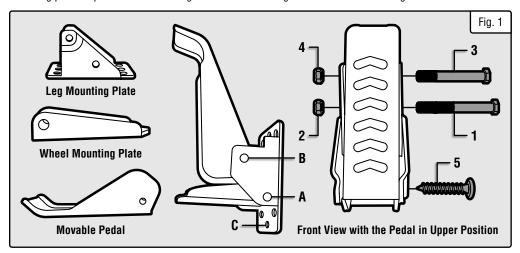


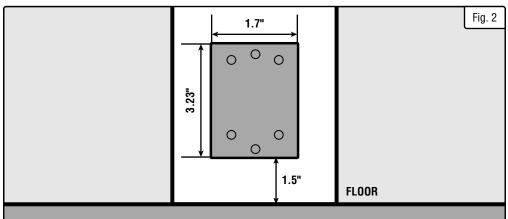
INSTRUCTION MANUAL

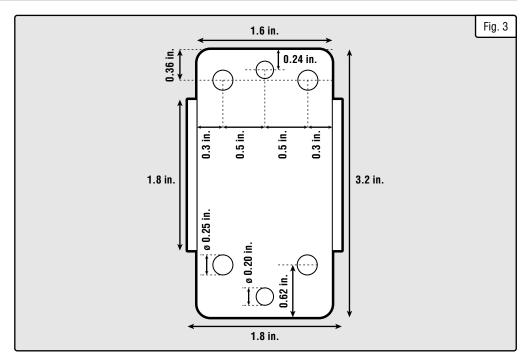
ASSEMBLY & ADJUSTMENTS

ASSEMBLING THE CASTERS

- 1. Secure the movable pedal, leg mounting plate, and wheel mounting plate together using one M6x52 hex bolt (Fig. 1 1) and one M6 hex nut (Fig. 1 2) through the lower holes (A), and one M6x46 hex bolt (Fig. 1 3) and one M6 hex nut (Fig. 1 4) through the upper holes (B). Repeat for the remaining three casters.
- 2. Secure the mounting assembly to your workbench using six M5x25 screws (Fig. 1 5) through each hole on the leg mounting plate (C). Make sure that there is a 1.5 inch clearance between the floor and the bottom of the leg mounting plate. Repeat for the remaining three casters. See figures 2 and 3 for mounting dimensions.







ASSEMBLY & ADJUSTMENTS

3. Secure the caster (Fig. 4 - 1) to the mounting assembly (Fig. 4 - 2) through the hole in the wheel mounting plate using one M12 hex nut (Fig. 4 - 3). Repeat for the remaining three casters.

