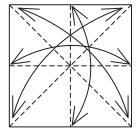


## Venus Flytrap

This model doesn't really fly, but it might catch a fly if you try folding it out of sticky, smelly paper. But I'm a vegetarian, so I haven't tried.

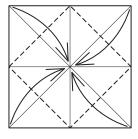


1



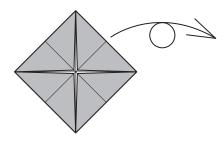
White side up, Valley-fold and unfold in half every which way.

2



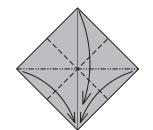
Blintz the four corners.

3

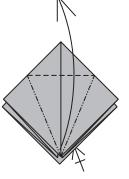


Turn the model over.

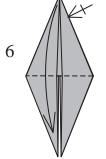
4



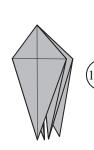
Fold a preliminary base.



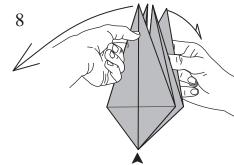
Petal fold the front and back flaps to form a bird base.



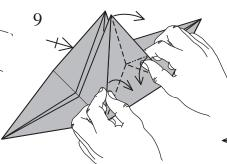
Fold the flaps down.



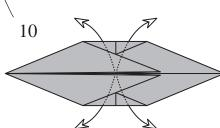
Rotate the model 180°.



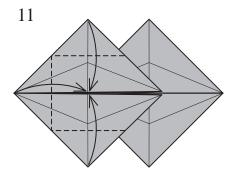
Wonder Twin Powers activate... form of a Stretched Bird Base. To do this, hold on to the front and back flaps, and pull them as far apart as possible.



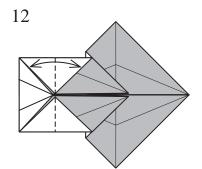
Now collapse the central region, and bend the flaps over to one side.



The Stretched Bird Base has been activated. Liberate the blintzed corners which are trapped behind the model. Partially unfolding the model makes this liberation easier

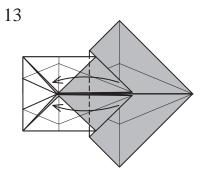


Blintz the left corners.

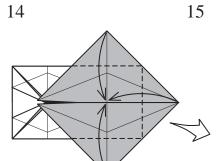


Valley-fold and unfold.

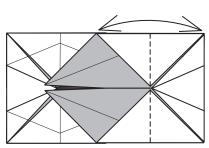
16



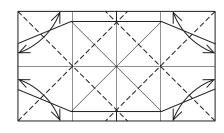
Swing the center flaps to the left.



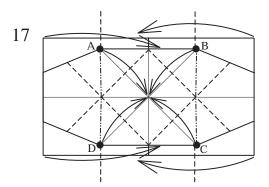
Blintz the right corners.



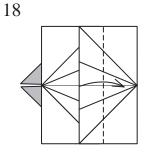
Valley-fold and unfold.



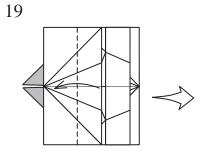
Valley-fold and unfold diagonally through all layers.



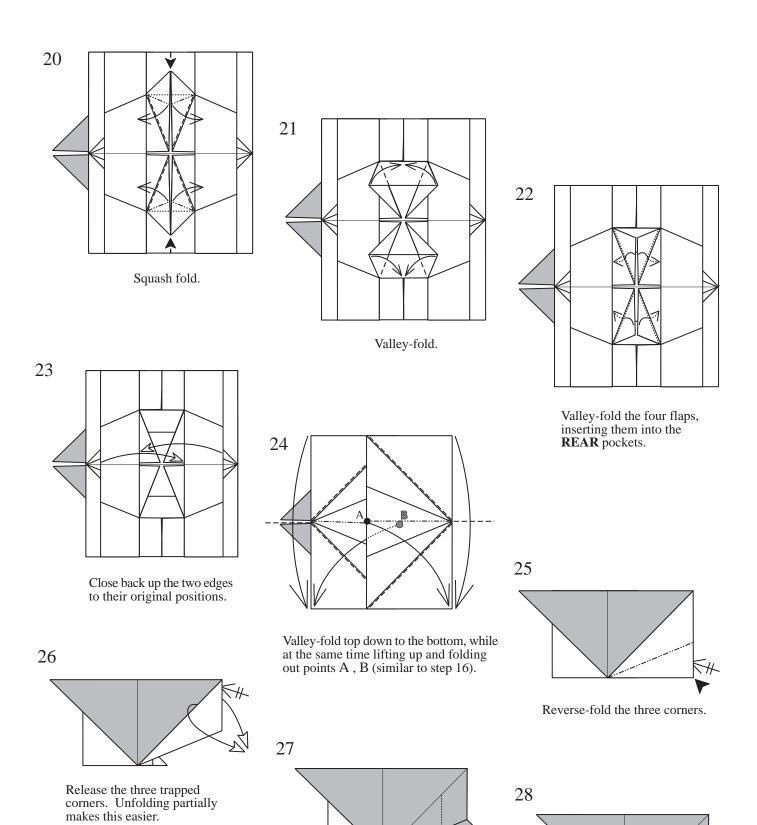
Valley-fold in the left and right sides (they will overlap), while at the same time lifting up and folding points A, B C, and D to the center along existing creases.



Swing the top flap over as far as it will go, but you needn't crease it -- just get it out of the way so we can see underneath.

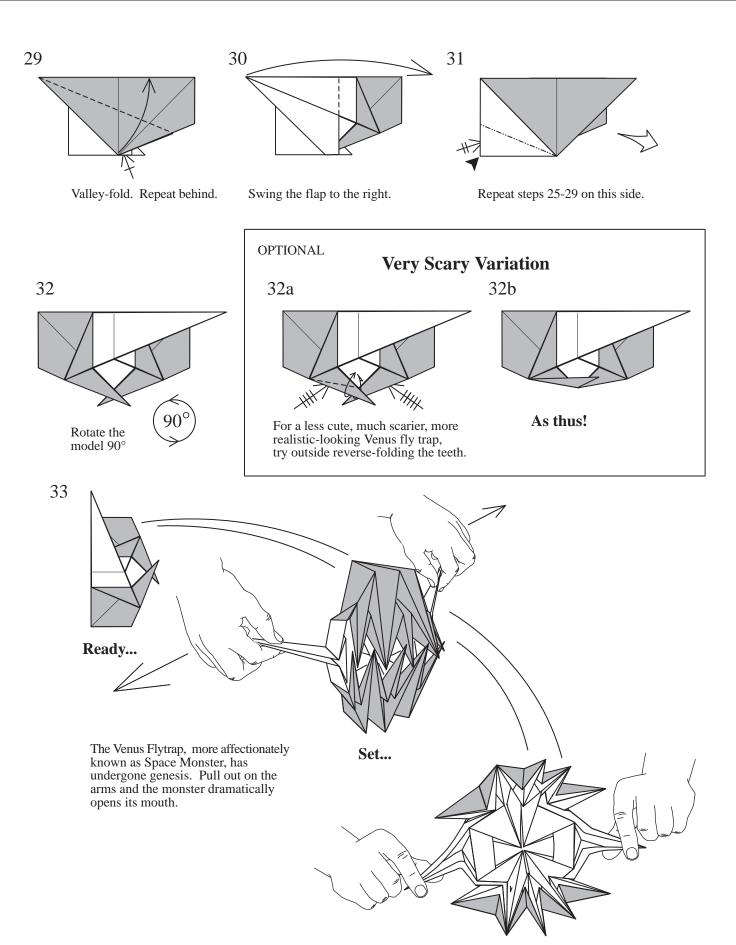


Do the same with this flap.



Reverse, reverse, reverse.

Reverse, reverse, reverse, reverse, reverse.



**ATTACK of the Space Monster!**