# **LED CANOPY LIGHT - CPA SERIES**

#### Introduction

- ◆ The CPA Series is the latest generation Canopy Light that is highly cost-effective and offers complete configurations. The CPA Series delivers 4,050 to 8,505 lumens which can replace 100W-250W HID luminaires.
- This light fixture is designed for surface mounting.

### **Features**

#### **Construction:**

- Die-casting aluminum housing with four 1/2"
  NPT side conduit entries.
- Quick mount plate for surface mounting.
- Heat-resistant polycarbonate lens.

#### **Electrical:**

- This SKU offers 3 wattage selections (63/45/30W) and 2 CCTs.
- -40°F minimum operating temperature, 113°F maximum operating temperature.
- ◆ >0.9 power factor.
- 0-10V dimming driver is standard.

## **Typical Applications:**

 Parking structures, storage areas, shopping area walkways, entryways.

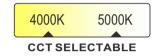
#### Finish:

Standard color is white.



#### **Product Selectable:**





#### **Compliances:**

- cULus listed for wet locations, max ambient temperature rating 113°F.
- DLC® (DesignLights Consortium) Qualified. Please refer to the DLC website for specific product qualifications at www.designlights.org.

### Warranty:

Standard 5 years warranty.















#### **Parameters**

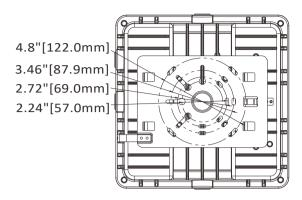
Model #	Wattage	Lumens @50K	Input Voltage	CRI	ССТ
XS-CPA-63W-4050KUV-W	(63/45/30)W	4050lm/6075lm/8505lm	AC120-277V	>70	40/50K selectable

# Dimension

9.53"[242.0mm] unit:inch/mm Net Weight: 30W:3.62lbs

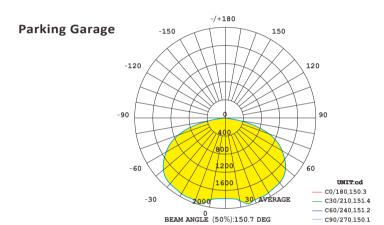
3.39"[86.0mm]

9.53"[242.0mm]



45W:3.62lbs 63W:3.62lbs

# **Photometrics**



# **Electrical Data**

	XS-CPA-63W-4050KUV-W				
Voltage (V)	X-CPA30W	X-CPA45W	X-CPA63W		
	Current (A)	Current (A)	Current (A)		
120V	0.25	0.38	0.53		
208V	0.14	0.22	0.30		
240V	0.12	0.19	0.26		
277V	0.11	0.16	0.23		