

# 9" CEILING LED MOTION LIGHT 17W

Dual mode settings: Daylight and Night. Daylight provides 1300 lumens of light, day or night. Night mode turns on when motion is detected within 9-16 feet, then off 30 seconds after motion stops for a reliable safety light. Includes bracket and mounting hardware.

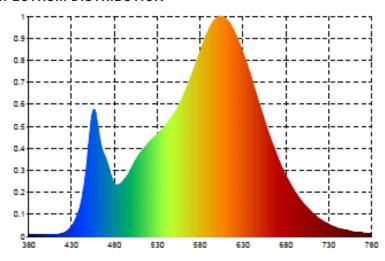
### **MODELS**

CL-M9-17W-3K-#


CL-M9-17W-5K-#

### LIGHT DISTRIBUTION ANGLE

### SPECTRUM DISTRIBUTION



LUMINOUS INTENSITY DISTRIBUTION DIAGRAM



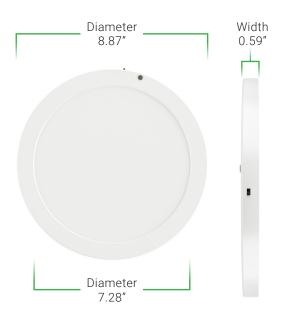
### **CERTIFICATIONS**











## **SPECIFICATIONS**

Voltage	120V
Wattage	17W
Current	0.170/0.7A
Power Factor	0.81

#### LIGHTING PERFORMANCE

Lumens	1300
Equivalency	120W
Color Temperature (K)	3000K & 5000K
Color Rendering Index (CRI)	80
Beam Angle	120°
Dimmable	No
Efficiency (lm/w)	75.00
Frequency	60Hz

#### **ENVIRONMENT**

Operating Temperature	4°F to 104°F
Suitable for Damp Locations Ingress	Yes

### **CONSTRUCTION**

Housing	Aluminum+Plastic
Weight	0.99lbs

### **LIFESPAN**

Average Life (Hours)	50,000+
Warranty	4 years
Switching Time	>50,000