

### Grades 2-7

## **Spring**

Notebooking and Coloring Pages



A Journey Through Learning www.ajourneythroughlearning.com



Pages may be copied for other members of household only. For group use, please see our website to parchase a classroom/co-op license.

Please check our website at: www.apurneythroughlearning.com

While you are there, sign up for our email newsletter and receive a FREE lapbook!

You'll also receive great discount codes, special offers, find out what's new and what's to come!

Join us on Facebook!

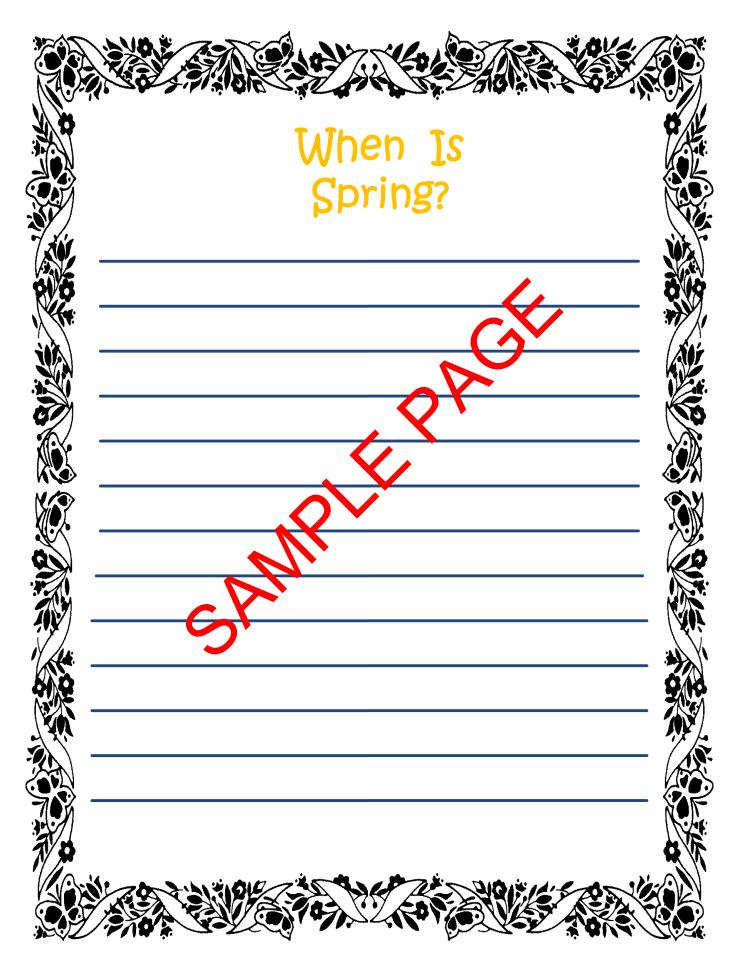
Clipart from www.clipart.com

#### What is Notebooking?


Notebooking is a new term for an old concept-journaling! Notebooking is simply taking the old boring, black and white composition notebooks and replacing it with a 3 ring binder. Then the fun begins! Notebooking pages give a child a place to become creative. Through notebooking, your child will be using and developing many important skills. After your child has read about, researched and studied a certain subject, he/she then goes to the notebooking binden to "re-tell" what has been learned. The "re-telling" part is very important. Not only does it let you know how much your child has understood and gained from the subject, it also gives your child a chance to let his/her creative side shine. He/She will use narration skills, writing skills, organizational skills and even artistic skills. Once the notebook is completed, your child will then be able to share his/her new-found knowledge with dad, grandparents or even themselves in a creative and fun way. The pot books also becomes a great way to look back over the gear to see how your child has grown in language uses, penmanship and creativity.

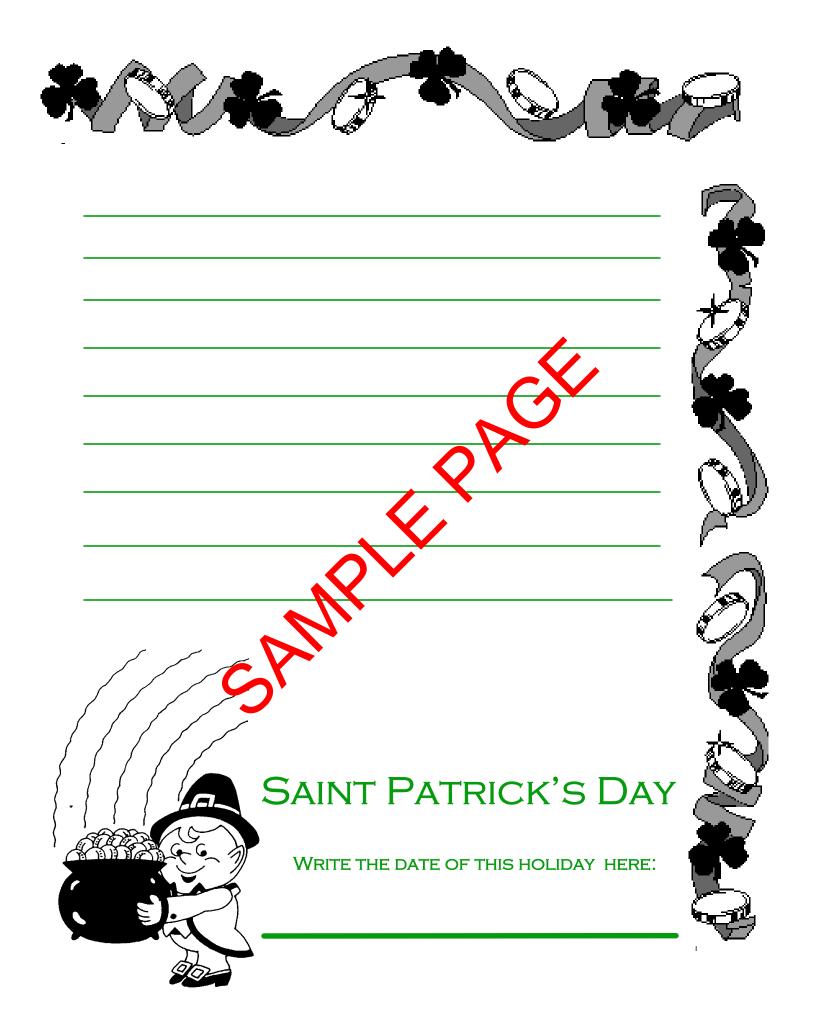




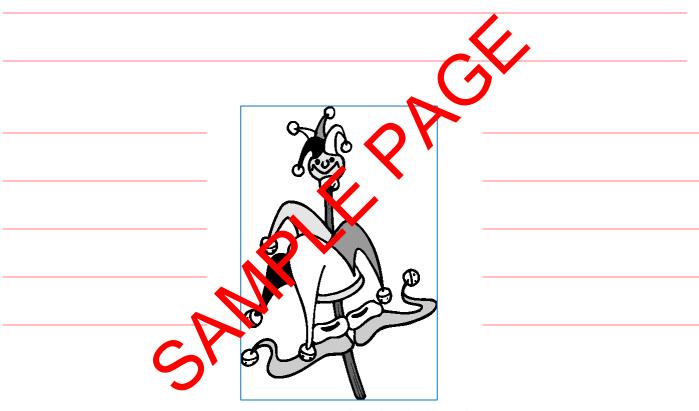


# How do we know spring has arrived?










Write the date of the holiday here:





## Z <u>Easte</u>r



Write the date of this holiday here: