


Grades 5 and up

TruthQuest History

Beginnings:

(Creation/Old Testament/Ancients/Egypt)

Notebooking Pages



A Journey Through Learning www.ajourneythroughlearning.com

Acknowledgments

Special thank you to Michelle Miller for permission to use her wonderful book *TruthQuest History:* Beginnings (Creation/Old Testament/Ancients/Egypt).

Also for her valuable input and editing of the original manuscript.

TruthQuest History is published by TruthQuest History P.O. Box 2128 Traverse City, MI USA 49685-2128

Printed in the United States of America

Check out all of the wonderful products by TruthQuest History at

www.TruthQuestHistory.com

Dear Fellow Learners,

I am very grateful to Nancy and Paula for creating this fun companion to *TruthQuest History:* Beginnings: (Creation/Old Testament/Ancients/Egypt). Many of you have long had such an item on your *TQH* wish list. Please enjoy fully!

But do also remember, please, that the Lord is the Master of our homeschools, not *TruthQuest History* nor these fun materials. He knows what best fits your children: their unique learning abilities, interests, and future missions! And He has called *you* to implement His will for your children, so you can walk in that confidence. You thus have full authority to tweak or omit any pages for your students' benefit. Our assurance is not in "doing it all," but in being His appointed servants.

Yes, the Lord loves the conscientious heart which characterizes parents. However, we must be certain this quality does not become a hindrance by having the children do overmuch just for the sake of our "love of completion" and "frugality."

So, please harness these great tools for your precious family. Enjoy the activities which promote your children's learning experience, and pass over those which better fit other families. How can you know? By keeping the overall learning goal first and foremost! And that is...to give your children an expanding love and deepening respect for our Creator God (the Great Initiator of history), and keeping the love of history alive in their hearts so they are life-long learners. With that "filter," you can confidently decide which elements of these terrific resources are truly beneficial for your unique family. Thankfully, they are all at your fingertips!

God bless your *Quest for Truth!*Michelle Miller
TruthQuest History
www.TruthQuestHistory.com

Clip art is from Art Explosion 800,000 and www.clipart.com with permission

What is Notebooking?

Notebooking is a new term for an old concept-journaling! Notebooking is simply taking the old boring, black and white composition notebook and replacing it with a 3 ring binder. Then the fun begins!

Why is Notebooking a great teaching tool?

Notebooking pages give a child a place to become creative. Through notebooking, your child will be using and developing many important skills. He/She will use narration skills, writing skills, organizational skills and even artistic skills. It also allows you to know how much your child has understood and gained from the subject.

How do I use these notebooking pages with the TruthQuest History program?

You will find a notebooking page for most of the topics in the program. Simply read about the topic of study, then have your child "re-tell" what they have learned on the page.

Once the notebook is completed, your child will then be able to share his/her new-found knowledge with dad, grandparents, or even themselves in a creative and fun way. The notebooks also become a great way to look back over the year to see how your child has grown in language usage, penmanship, and creativity.

Table of Contents

- 1. In the beginning
- 2. What is History
- 3. God Is
- 4. Day One
- 5. Day Two
- 5. Day Three
- 6. Day Four
- 7. Day Five
- 8. Day Six
- 9. The First Man
- 10. Day Seven
- 11. Dinosaurs
- 11. Fossils
- 11. The Ice Age
- 12. The Garden of Eden
- 13. Adam and Eve
- 13. God Made Us In His Image
- 15. Original Intentions
- 15. The Enemy
- 19. The Fall
- 20. The Fall becomes the Fallout, Part I
- 21. The Fall becomes the Fallout, Part II
- 22. Cain and Abel
- 23. The Generations Begin
- 25. Noah and the Ark
- 26. End of the Flood and Beginning of Nations
- 27. Tower of Babel
- 28. Big Man on Campus: Abram/Abraham
- 29b. Hammurabi
- 29e. Minoan Civilization
- 31. Promise, Fire, and Blood
- 33. Life Promised and Death Realized: Sodom & Gomarrah
- 34a. Isaac is Born
- 35. Life Realized
- 36. Life's Generations
- 37. Jacob: His Deception and His Dream
- 38. Jacob and Rachel
- 38. Jacob and His twelve sons
- 40. Jacob's son, Joseph

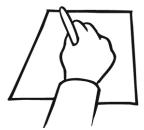




Table of Contents continued

- 41a. Egyptian Culture
- 41d. Pyramids
- 41e. Mummies
- 41f. Great Sphinx
- 41g. Hieroglyphics
- 41h. Technology and Science
- 41i. Art
- 41j. Archaeology
- 41k. Boats
- 42. History of Ancient Egypt
- 42c. Old Kingdom
- 42d. First Intermediate Period
- 42d. Middle Kingdom
- 42f. Second Intermediate Period
- 42g. New Kingdom
- 42i. Hatshepsut

Thutmose III

Queen Nefertiti

King Tut

Ramses II

- 45. Moses
- 46. Moses and the Exodus
- 48. Wild Times in the Wilderness: Food, Faith, and Firm Comandments
- 50. Wild Times in the Wilderness: Glory Comes and the Journey Resumes
- 51. Leviticus
- 52. Numbers
- 58. Deuteronomy
- 63. Joshua
- 64. Judges
- 64b. Deborah
- 64c. Gideon
- 64e. Neighboring Tribes
- 65. Ruth
- 66. Samuel
- 67. King Saul
- 68. King David
- 71. King Solomon
- 72. Solomon's Temple
- 73. Solomon's Reign and Life
- 74. The Division
- 75. Elijah vs. Ahab



Table of Contents continued

76. Jehoshaphat

77b. Elisha

77c. Hosea

78. The Fall of Israel

78b. Micah

78c. Jonah

79a. Hezekiah

79b. Isaiah

80. Hezekiah's son

81. Josiah

82. Fall of Assyria

82b. Nahum

83. Nebuchadnezzar

83b. Jeremiah

83c. Zephaniah

83d. Habakkuk

84. Exile in Babylon: Daniel, Ezekiel, and Nebuchadnezzar

84b. Ezekiel

84c. Babylon and Nebuchadnezzar

84d. Architecture of Babylon

85. Fall of Babylon

85a. Daniel in the Lion's Den

85b. Cyrus

85c. Persian Empire


86. Return to Jerusalem

87b. Ezra


87d. Zechariah

87e. Nehemiah

88. From Eve to Esther

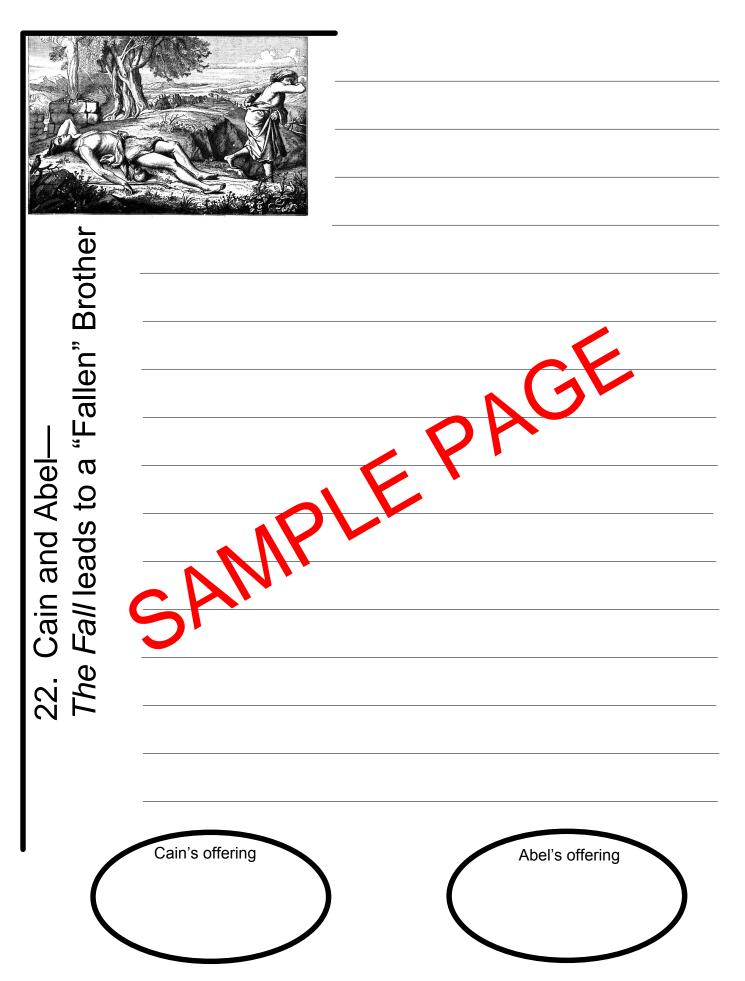






2. What History?

3. God is	
SAI	
How many words can you name to describe God?	



Copyright 2011 A Journey Through Learning

