

Authors-Paula Winget and Nancy Fileccia Copyright © 2009 A Journey Through Learning

Pages may be copied for other members of household only. For group use, please see our website to purchase a classroom/co-op license.

Please check our website at: www.ajourneythroughlearning.com

While you are there, sign up for our email newsletter and receive a FREE lapbook!

You'll also receive great discount codes, special offers, find out what's new and what's to come!

Join us on Facebook!

Clipart is from www.clipart.com with permission and Art Explosion 800,000 by Nova Development

SBN 978-1-936146-02-4 (printed)

Inside Folder 1



Inside Folder 2



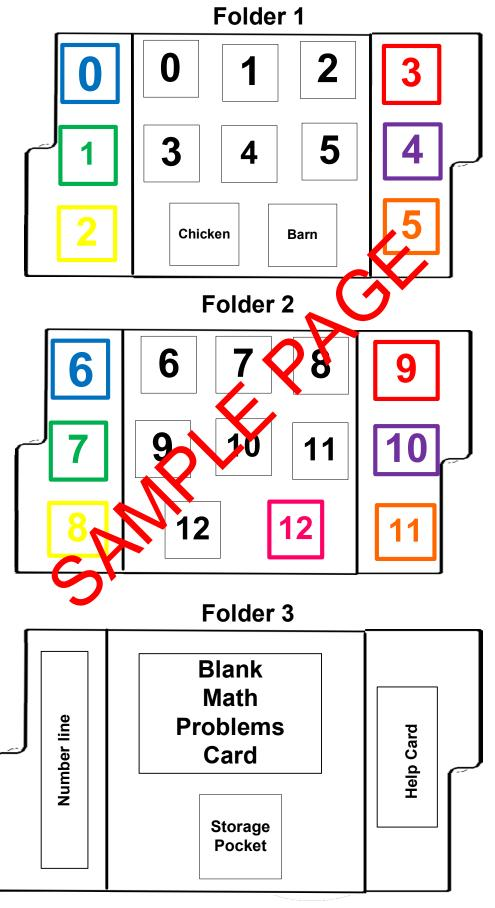
Inside Folder 3



Inside Entire Folder



Layout of booklets in each folder



Copyright 2009 A Journey Through Learning

Add farm animals to the drawing. You may draw them or find pictures to cut out and glue onto the page. Cut out around the dotted line. Glue picture onto front of closed lapbook.



Subtraction Games Instructions

This lapbook provides hand-on practice for subtraction facts 0-0 through 12-12 while providing lots of fun on the farm!

Fact Cards are the cards that contain all of the subtraction facts 0-0 through 12-12. Once these are cut out, just keep them stored in your Storage Pockets until ready to use.

In folders 1 and 2, there are two different types of pockets:

- -storage pockets
- -answer pockets.

Storage pockets are named Family Storage Pockets and is where you will keep your fact cards (by family) when not in use. Fact cards that start with the same number are considered in the same family. For example: 4-0, 4-1, 4-2, 4-3 and 4-4 are in the same family.

Answer pockets have a farm scene and a number (answer) on each. After your child figures out the answer on a fact card, he/she slides it into the correct answer pocket.

The various hands-on activities in folder 3 are labeled on those activities.

So, come on down to the farm and let the learning begin!

Subtraction Math Families

$$0-0=0$$

$$9-1=8$$

$$9-2=7$$

$$9-4=5$$

$$9-7=2$$

$$10-2=8$$

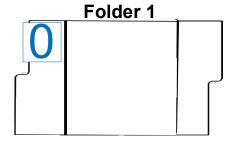
$$10-3=7$$

$$10-4=6$$

1131=10

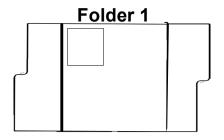
$$12-4=8$$



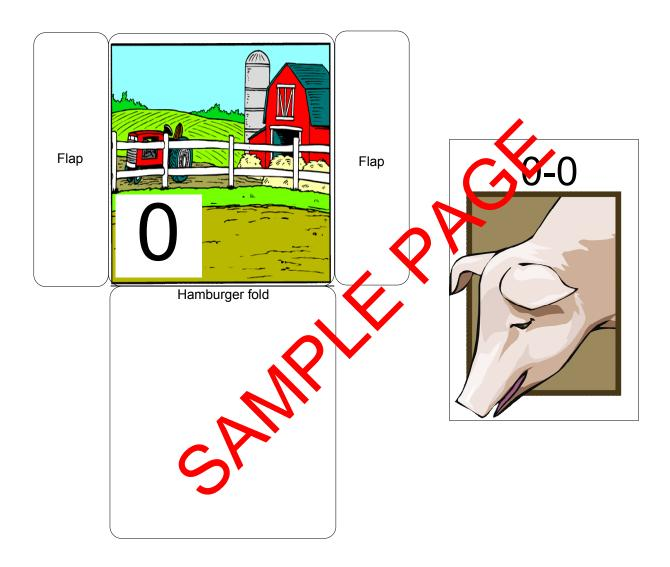


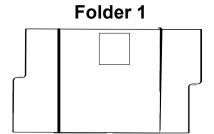
Cut out booklet as one piece. Fold the back section up and then glue down the flaps to make a pocket. Glue into lapbook. Use this pocket to store your "0" math family cards.





Cut out booklet as one piece. Fold the back section up and then glue down the flaps to make a pocket. Glue into lapbook. Put facts that have answers of 0 into this pocket.





Cut out booklet as one piece. Fold the back section up and then glue down the flaps to make a pocket. Glue into lapbook. Put facts that have answers of 1 into this pocket.

