

## A Journey Through Learning www.ajourneythroughlearning.com

Copyright 2008 A Journey Through Learning

Authors-Paula Winget and Nancy Fileccia Copyrgb. 2008

Pages may be copied to other members of household only

Please check our website at:

While you are there, sign up for our email newsletter! You'n receive great discount codes, special offers, find out what's new and what's to come!

Clipart is from www.clipart.com with permission and Art Explosion 800,000 by Nova Development


## What is Notebooking?

Notebooking is a new term for an old concept-journaling! Notebooking is simply taking the old boring, black and white composition notebooks and replacing it with a 3 ring binder. Then the fun begins! Notebooking pages give a child a place to become creative. Through notebooking, your child will be using and developing many important skills. A teryour child has read about, researched and studied a certain subject, he/she then goes to the notebooking bipdente te tell" what has been learned. The "re-telling" part is very important. Not only does it let you know how much your child has understood and gained from the subject, it also gives your child a chance to let his/her creative side shine. He/She will use narration skills, writing skills, organizational skills and even artistic skills. Once the notebook is completed, your child will then be able to share his/her new-found knowledge with dad, grandparents or even themselves in a creative and fun way. The notebooks also becomes a great way to look back over the year to see how your child has grown in language uses, penmanship and creativity.



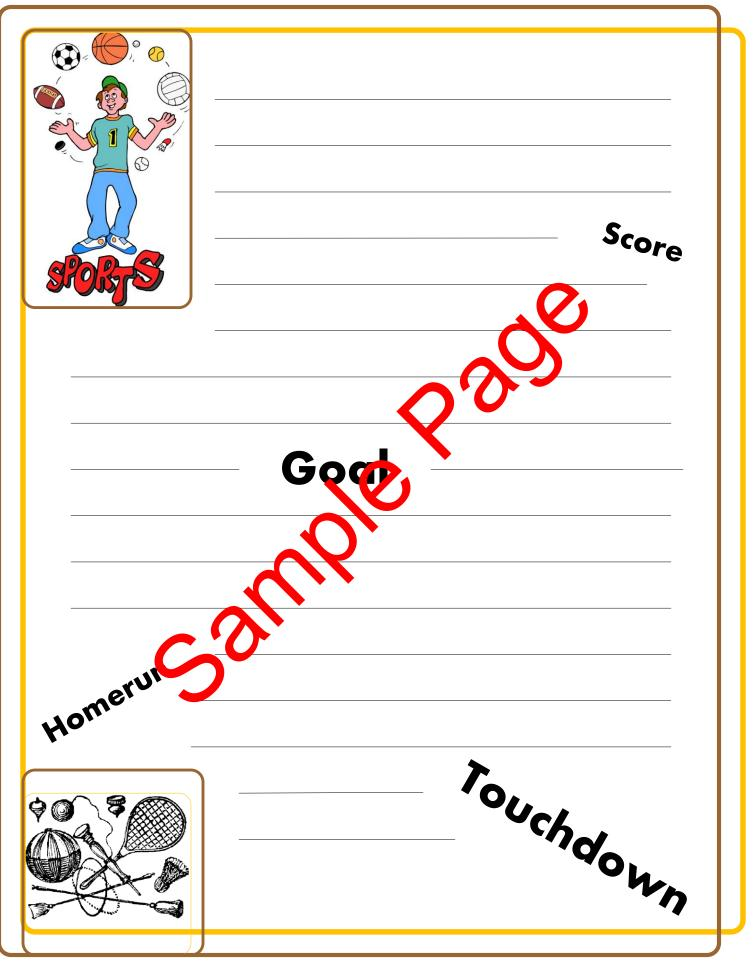
Pack to school		
	A <sup>2</sup> +B <sup>2</sup> VERB n. (GRA	1492
	The First Day of Schoo	)[!

AFTER SCHOOL FUN



Outside	Fun










## Field Trips





	Co-ops
Sent Aller	