


### Romans, Reformers, Revolutionaries

Diana Waring's History Revealed curriculum

# Notebooking Pages by AJTL

# Romans, Reformers, **Revolutionaries**



Answers in Genesis HISTORY written by Diana Waring

## A Journey Through Learning www.ajourneythroughlearning.com

Please check our website at: www.ajourneythroughlearning.com

While there, sign up for our email newsletters and receive a FREE lapbook! You'll also receive great discount codes, special offers, and find out what's new and what's to come!

> Join us on Facebook! Join us on Twitter

Notebooking Pages created especially to go along with

Romans, Reformers, Revolutionaries

History Revealed curriculum by Diana Waring

It was created with her blessing!

See Diana Waring entire series at http://www.dianawaring.com

Authors: Nancy Fileccia and Paula Winget Copyright © 2014 Published by A Journey Through Learning, L.L.C. All rights reserved. No part of this book may be reproduced in any form without written permission.

Printed in the United States of America

Clip art is from www.clipart.com with permission

#### **Acknowledgments**

Special thank you to Diana Waring for permission to use her wonderful book Romans, Reformers, Revolutionaries. History Revealed curriculum by Diana Waring

Also for her valuable input and editing of the original manuscript.

Romans, Reformers, Revolutionaries is published by Diana Waring Presents

Same Check out all of the wonderful products by Diana Waring at

www.Dianawaring.com

#### What is Notebooking?

Notebooking is a new term for an old concept-journaling! Notebooking is simply taking the old boring, black and white composition notebook and replacing it with a 3 ring binder. Then the fun begins!

#### Why is Notebooking a great teaching tool?

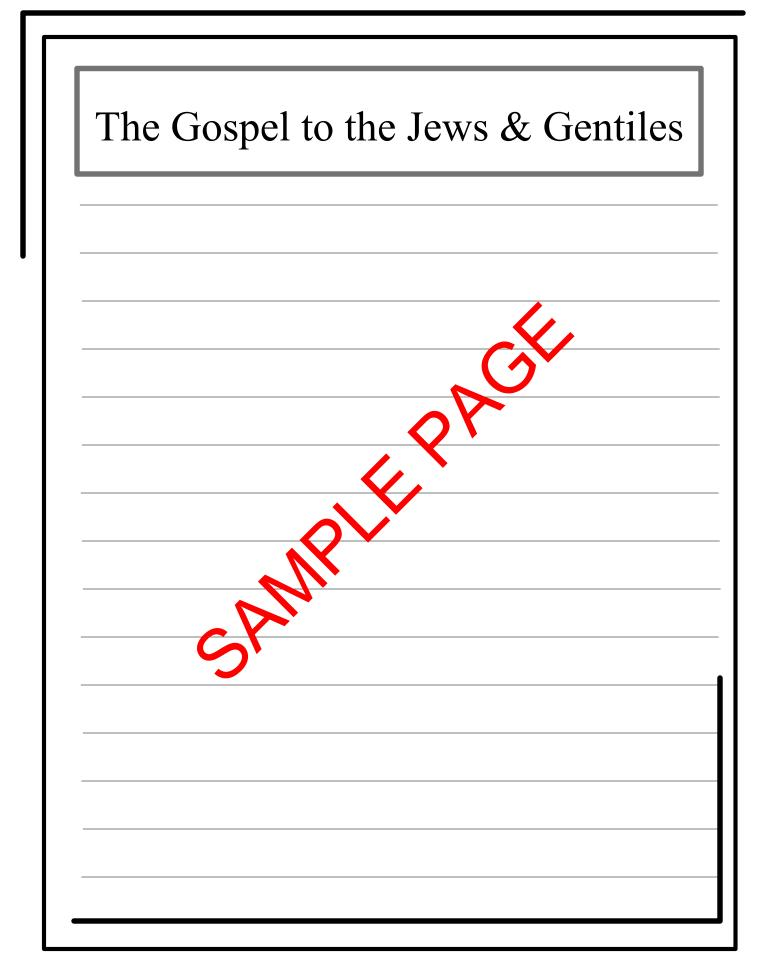
Notebooking pages give your student a place to become creative. Through notebooking, your student will be using and developing many important skills. He/She will use narration skills, writing skills, organizational skills and even artistic skills. It also allows you to know how much your student has understood and gained from the subject.

#### How do I use these notebooking pages with Romans, Reformers, Revolutionaries?


You will find a notebooking page for most of the topics in each unit. The topics in each unit have been placed in alphabetical order to make it simpler to find the topic. Simply read the unit, then decide which topic you would like your student to "dig deeper" into. Use the page for your student to "re-tell" what they have learned on the topic.

Once the notebook is completed, your student will then be able to share his/her new-found knowledge with dad, grandparents, or even themselves in a creative and fun way. The notebooks also become a great way to look back over the year to see how your student has grown in language usage, penmanship, and creativity.





Name:	
Glue or draw a picture of the emperor.	Roman Emperors
	5



Copyright 2014 A Journey Through Learning

