


Grades 3-6

Learning Activity Book Classical Conversations Cycle 1 5th Edition



A Journey Through Learning www.ajourneythroughlearning.com

This series is designed to complement Cycle 1 5th Edition of Classical Conversations.

*** You will need to own the Classical Conversations 5th Edition Foundations guide to complete these templates.

Check out Classical Conversations for more information and to join a community near you!

We are not affiliated with

Classical Conversations in any way.

However, we do love their resources and

our CC community! Give CC a try today!

http://www.classicalconversations.com

Join us on Facebook!

Please check our vebsite at.

www.ajourneythroughlearning.com

While there, sign up for our email ne vs'etters and receive a FREE lapbook!
You'll also receive great discount socies, special offers, and find out
what's new and what's to come!

Authors: Nancy Fileccia and Paula Winget

Copyright © 2018

Published by A Joymey Thiough Learning, L.L.C.

All rights reserved. No part of this book may be reproduced in any form without written permission from the publisher. Permission is granted to print for one family use only. Purchase of this book does not entitle reproduction of any part of this book for any entire school district system. Such use is strictly prohibited.

We follow the principals written and the laws created for the copyright law under the United States Constitution.

Images from www.clipart.com

Printed in the United States of America

How Do I Use this Activity book Along With Classical Conversations?

This 24 week activity book provides a place for students to practice, review, and record the information they are learning. You will need to own the Classical Conversations Foundations Guide to be able to complete these templates.

You can still follow your relaxed, enjoyable learning style. This product is meant to be fun, NOT stressful. It is meant it to enhance your student's learning experience.

***Please note: This workbook DOES NOT contain ANY of the memory sentences written out. These can be found in your Clausical Conversations Foundations Guide.

Each week contains the follow pages:

<u>History Sentence Copywork-</u> Student uses this page to write out the History Sentence.

Memory Sentence Fill-In Page for English Latin, Science, and Math (Math begins with lesson 12 and does NO Linciude skip counting). This page can be used for 4 days of practicing the memory sentences and here's how! Simply cut off the left side of ONE page protector. Slip it over the page. Now, your student can use a write-on marker to do the page each day without actually writing on the page. Then, on the last day, your student uses a pencil to write on the actual page (More the same page protector to week 2 and start over. When the workbook is complete, you will have a record of your student's work for the entire war!

<u>History Notebooking Page</u>- Student uses this page to take notes about the History lesson.

Science Notebooking Page- Student uses this page to take notes about the Science lesson.

Fine Arts Page- This page will have the art lesson for the week.

Geography Page- Student uses this page to practice drawing the maps.

Fun Things to do While Learning Your Memory Work

Do jumping jacks

Spin in circles

Talk in different accents

Talk as a cartoon character

Act as your favorite initial

Pretend that you are the teacher and teach your stuffed

Pretend ha you are on T.V.

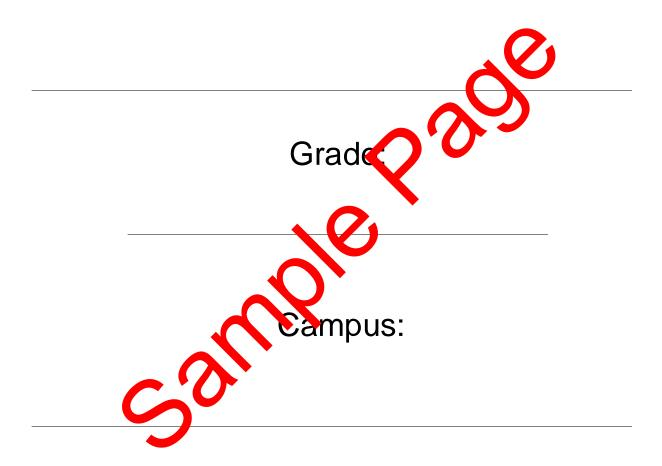
Play charades

me your own songs or poems

Dress up as favorite people

Dress like you live in the time period you are studying

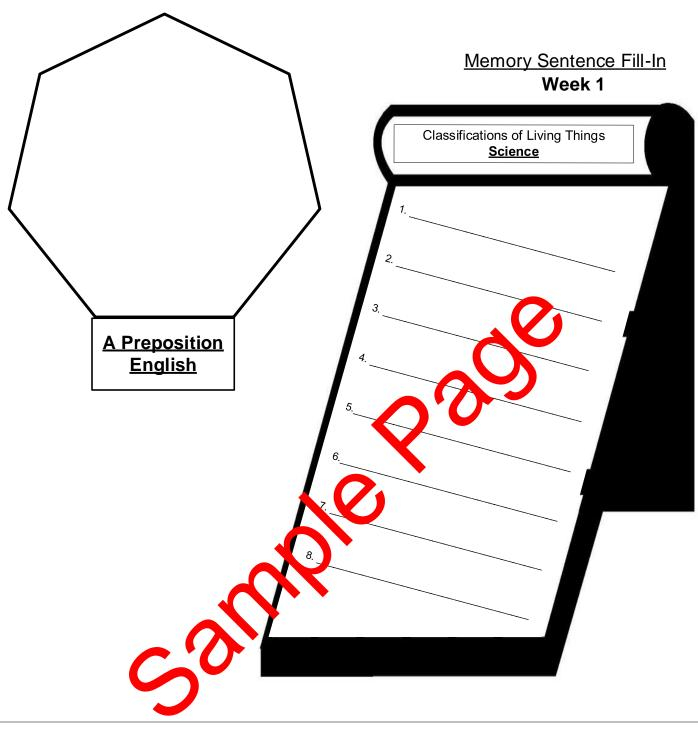
This workbook belongs to:




School Year:


History Sentence Copywork Week 1





N: S	Noun Cases Latin
G: P	
D: IO	
A: DO	
A: OP	





Define "Circles" Define "Dots" **Draw Circles Draw Dots** Define "Straight Lines" Define "Angled Lines" **Draw Straight Lines Draw Angled Lines** Define "Curved Lines" **Draw Curved Lines**

