

Use hyperlite LED parking garage canopy light enjoy brighter life now

If you need more information about our lights, please contact us by email or phone call

Email: info@hi-hyperlite.com Toll-free number: +1(855) 688 7879



## LED LIGHTING

www.hi-hyperlite.com

## learn more

Instruction handbook



Thanks for your purchase!



## LED PARKING GARAGE CANOPY LIGHT

# **VEGA** Series



## **FEATURES & SPECIFICATIONS**

HOUSING

The aluminum case provides excellent thermal transfer to extend component life. Operation temperature -40°F to 122°F Components are RoHS compliant. IP 65.

- DISTRIBUTION
  - PC lens with wide Type V light distribution, makes the whole LED canopy light more concentrated and more evenly distributed.
- ◆ LED LIGHT ENGINE

  High performance LED delivering up to 130 lumens per watt. CRI>70 for option.
- ◆ LISTING

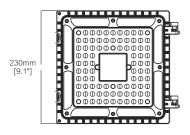
  UL, DLC premium, CE, RoHS, approved Listed by UL to meet UL 1598 standards for wet location.

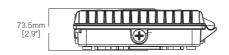
  Please check the DLC Qualified Products list to confirm (www.designlights.org/QPL)
- WARRANTY5 years warranty.





### DIMENSION




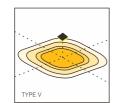


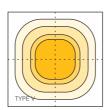
CES-LS-VG-45W/65W

Model	Power	Lumens	Efficiency	Input Voltage	Color Temperature	CRI	PF	Beam Angle
CES-LS- VEGA -45W50LA	45W	5850LM	1301/	100 277\/AC	5000K	>70	0.0	Torre M
CES-LS-VEGA-65W50LA	65W	8450LM	130lm/w 100-277VAC		3000K	>/0	0.9	Type V
IP Grade	Operation temperature	Net Weight	Gross Weight	Size				
IP 65	-40°F to 122°F	3.7lbs	4.7lbs	11" * 11" * 4.6"				
	-40 F t0 122 F	4.0lbs	5.0lbs	11 11 4.6				

### ILLUMINATION FIGURE

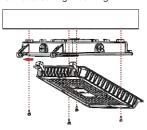


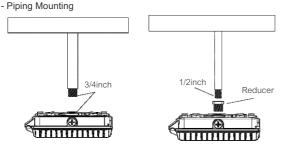




## INSTALLATION

- Surface Ceiling Mounting



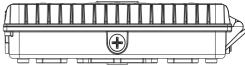


# **HYPERLITE** LED Luminaire

Industrial LED Parking Garage Canopy Lighting (Vega Series)

### Features

- UL&CUL No E483348 Suitable for Wet Locations
- IP65 Rated Ingress Protection





### BEFORE YOU INSTALL

Read these instructions completely and carefully.

### ▲ WARNING/ADVERTISEMENT

RISK OF ELECTRIC SHOCK

- Turn power off before inspection, installation or removal.
- · Properly ground electrical enclosure.
- Follow all NEC and local codes.
- Use only UL or IEC approved wire for input/output connections.

### Save These Instructions

Use only in the manner intended by the manufacturer. If you have any questions, contact the manufacturer.

### Prepare Electrical Wiring



### Electrical Requirements

The LED driver must be supplied with 100-277 VAC, 50/60 Hz per product label and connected to an individual properly grounded branch circuit, protected by a 15 or 20 ampere circuit breaker.



### **Grounding Instructions**

The grounding and bonding of the overall system shall be done in accordance with National Electric Code (NEC) Article 600 and local codes.

Note: This equipment has been tested and found to comply with the limits for a Class A digital device, pursuant to part 15 of the FCC Rules. These limits are designed to provide reasonable protection against harmful interference when the equipment is operated in a commercial environment. This equipment generates, uses, and can radiate radio frequency energy and, if not installed and used in accordance with the instruction manual, may cause harmful interference to radio communications. Operation of this equipment in a residential area is likely to cause harmful interference in which case the user will be required to correct the interference at his own expense.



- \*Please connect the input wire in correct way, white is ACN, black is ACL, GREEN is ground connection.
- \*Please also make sure the wire connection is fixed perfectly before using.

### Announcements:

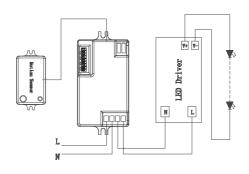
- 1.This equipment is only for professional installation. Non-professional personnel shall not remove or install the equipment.
- 2.Please read the instruction manual before installation and keep it for future reference.
- 3.To avoid damage, falling, electric shock or fire, please do not modify the lamp or replace accessories without confirming with the supplier.
- 4.Maintenance/installation and replacement the lamps , please confirm to cut off the power supply, and the lamps have set up a cooling. Please make sure the lamps and has been properly installed before processing power.
- 5. Ensure the accurate and reliable connection.
- 6.Ensure that the product around the vent, the lamp cannot violate any fire prevention regulations when using.



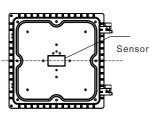


## Sensor

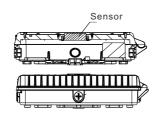




Wiring diagram



Technical data



















Operating voltage	120~277 VAC 50/60Hz	Microwave power	<0.3mW	
Switching capacity	Max.3.0A@120Vac,Max.2.0A@277Vac		6-pole pluggable clamp terminal	
Standby power <1W		Interfaces	(L,N,N,L',1-10v+,1-10v-)for 0.75- 1.5mm 2	
Detection area	50%/100%		Cable	
Hold-time	5s/30s/1min/10min	Mounting height	Max.6m(ceiling mounted)	
Daylight threshold	2Lux/10Lux/50Lux Disable	Detection range	Max.14x6m(ceiling mounted) Max.10m(wall mounted	
Stand-by period	0s/30s/20min/+∞	Detection angle	30°-150°	
Stand-by dimming level	10%/20%/30%/50%	Operating temperature	-20°C~+60°C	
Microwave frequency	5.8GHz ± 75MHz			

# CERTIFICATE OF COMPLIANCE

## **UL CERTIFICATION**

Certificate Number: E483348 Report Reference: E483348

2017-DECEMBER-26 Issue Date:



### **Additional Information:**

See the UL Online Certifications Directory at www.ul.com/database for additional information

- ▲ Only those products bearing the UL Certification Mark should be considered as being covered by UL's Certification and Follow-Up Service.
- ▲ Look for the UL Certification Mark on the product

## **NAMING RULES**

CES-LS- VEGA -45WXY-RSC Example: CES-LS-VEGA -45W50LA-R8S1OT

X Y R S C CES-LS-VEGA

		X	Υ	R	S	С
Series	Power	CCT	Driver	CRI	Sensor	Color
CES-LS-VEGA	45W 65W	<b>30</b> 3000K <b>40</b> 4000K <b>50</b> 5000K <b>57</b> 5700K	LA no-dimming HB dimming	<b>R8</b> Ra>80 <b>R9</b> Ra>90 <b>Blank</b> Ra>70	S1 Photocell S2 Motion sensor S4 Photocell and motion sensor Blank No sensors	BZ Bronze WH White OT Other

## **DLC CERTIFICATION**

File E483348 Project 4788072763

### How to search the DLC and Get rebate

- 1. Visit official website: www.designlights.org, and input 'CES-LS-SHELL', you would get all results.
- 2. Comparing the search result to the lights you bought, you would get some important data, such as Report Data, Zonal Lumen and so on. Our lights are all listed in DLC organization.
- 3. Contact local energy sector, you provide the necessary information to them, then you would get rebate.





## FOOTCANDLE LIGHT GUIDE

Footcandles are the most common unit of measure used by lighting professionals to calculate light levels in businesses and outdoor spaces. A footcandle is defned as the illuminance on a one square foot surface from a uniform source of light. The Illuminating Engineering Society (IES) recommends the following footcandle levels to ensure adequate illumination and safety for occupants. Below is a guideline for common areas to assist in achieving appropriate light levels with the greatest energy-efciency.

WAREHOUSING & STORAGE					
Bulky Items—Large Labels	10		5		
Small Items—Small Labels	30		15		
Cold Storage	30-40	10-30	10	5-15	
Open Warehouse	30-40	10-30			
Warehouse w/Aisles	30-40	10-30	10	5-15	
COMMERCIAL OFFICE					
Open Office	40	30-50			@30" Above Finished Floor (AFF)
Private Office	40	30-50			@30" AFF
Conference Room	30				Matte surface reflectance for the table 40% recommended
Restroom	18	75-30			
Lunch & Break Room	15	5-20			
EDUCATIONAL (SCHOOLS)					
Classroom	40	30-50			@30" AFF
Gymnasium					
Class I (Pro or Div. 1 College)	125		30		
Class II (Div. 2 or 3 College)	80		20		
Class III (High School)	50		150		
Class IV (Elementary)	30		100		
Auditorium	75	3-10	5	2.5-10	
Corridor	25	10-40			

<sup>▲</sup> This guide is a collaborative efort of Energy Trust of Oregon and the Lighting Design Lab, Seattle, Washington.

INDUSTRIAL/MANUFACTURIN	G				
Assembly					
Simple (Large Item)	30		15	15-60	
Difficult (fine)	100	10-30	10	50-200	
Component Manufacturing					
Large	30	10-30	30	15-60	
Medium	70-80	25-100	50	25-100	
EXTERIOR					
Parking (Covered)	5				1FC min, 10:1 Max to Min Uniformity
Parking (Open) (Medium Activ	ity)				
Lighting Zone 3 (Urban)	1.5	75-3	0.8	0.4-1.6	
Lighting Zone 2 (suburban)	1	0.5-2	0.6	0.3-1.2	
Gas Station Canopy	12.5	10-15			
Safety (Building Exterior)	1	0.5-2			If security is an issue- raise average level to 3
RETAIL					
General Retail (Ambient)		50			
Department Store	40	20 - 80	15	7.5-30	
Perimeter			75	35-150	
Accent Lighting (Displays)					3-10 times greater tha ambient light levels
AUTOMOTIVE					
Showroom	70-80	25-100	10	7.5-30	
Service Area	50	25-10	30	15-30	
Sales Lot (Exterior)					
Lighting Zone 3 (Urban)	20	10-40	20	10-40	
Lighting Zone 2 (Suburban)	15	7.5-30	15	7.5-30	
GROCERY					
Circulation	20	10-40	7.5	3.5-15	
General Retail	70-80	25-100	20	10-40	
Perimeter			50	25-100	
BANKING					
ATM	20	10-40	15		Vertical at face of ATM

NOT IES:

- This guide is based on information gathered from the IES 'The Lighting Handbook' 10th Edition. It is highly recommended that all lighting professionals refer to the full IES guide when specifying lighting projects.

- All least half of users are in the 25 - 65 age range

Horizontal—horizontal plane that average maintained foot-candles are measured
 Vertical—vertical plane the average maintained foot-candles are measured
 It is the responsibility of the to determine and provide appropriate lighting levels for





## Linear High Bay SKY Series





€ RoHS

- Patented super slim, minimalist-inspired design
- -Various beam angle: 30°/60°/90°/120°/shelf beam 20°
- High purity profiled aluminum, with excellent heat dissipation
- Exclusive optical lens optimizes the light distribution, promotes light efficiency
- 5 years warranty

# High Bay Light **HERO Series**





CE RoHS IP65



- Pure aluminum by cold forging, excellent heat dissipation
- High light efficiency, up to 150lm/w
- Multiple beam angle, lens or reflectors for various demands
- Super compact design, N.W.: 2.38kg; 1428pcs in 20GP container
- 5 years warranty



# High Bay Light **APOLLO Series**









- Compact design without reflector, bigger PCB brings better heat conduction
- Top quality long lifespan chip with LM-80 and Meanwell driver
- High light efficiency, up to 150lm/w
- 5 years warranty



# Area Light **ARES Series**







- Maximum power up to 300w, up to 150lm/w
- Optimized mount kit allows single person installation
- Demountable design, easy for maintenance
- Up-to-date design, with vertical lens and gather 4 LED in one bulb
- 5 years warranty



















Web: www.hi-hyperlite.com Email: info@hi-hyperlite.com Tel: + 1 (855) 688 7879