



A good & brand new product. Congrats! Enjoy brighter life now.

Feel free to contact us Email: service@hi-hyperlite.com Toll-free number: +1(855) 688 7879



RELIABLE SOLID BRIGHT



### **LED FLOOD LIGHT**

# MARS Series









### FEATURES & SPECIFICATIONS

The MARS series LED floodlight is designd to provide a cost-effective, energy-efficient solution for illuminating building facades, sign lighting, wall washing building exteriors, landscape lighting. MARS luminaires deliver a uniform, wide flood distribution.

Model	CES-LS-VN-30W	CES-LS-VN-50W	CES-LS-VN-70W	CES-LS-VN-100W			
Lumens	3300 lm	5500 lm	7700 lm	11000 lm			
Model	CES-LS-VN-150W	CES-LS-VN-200W	CES-LS-VN-240W				
Lumens	18000 lm	24000 lm	28800 lm				
ССТ	5000К						
CRI	>70						
Beam angle	120°						
Life span	>20,000 Hours						
Mounting	1/2" Knuckle, Trunnion, U-bracket						
Color	Bronze						
Input voltage	AC 120V						
Power factor	>0.9						
Operating temperature	-22°F ~ 113°F (-30°C to 45°C)						
Listings	UL, cUL						
IP rating	IP 65						
Warranty	24 Months						

Web: www.hi-hyperlite.com Email: service@hi-hyperlite.com Tel: +1(855) 688 7879



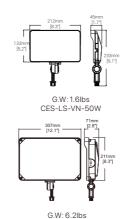


### DIMENSIONS

#### ■ 1/2" Knuckle Mounting

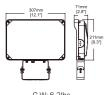




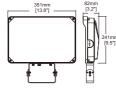


CES-LS-VN-100W

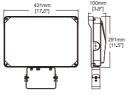
#### Trunnion Mounting



G.W: 6.2lbs CES-LS-VN-100W

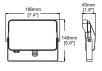


G.W: 7.5lbs CES-LS-VN-150W

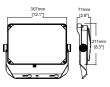


G.W: 11lbs CES-LS-VN-200W/240W

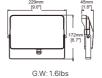
#### U-Bracket Mounting



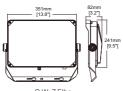
G.W: 1.1lbs CES-LS-VN-30W



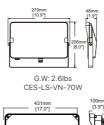
G.W: 6.2lbs CES-LS-VN-100W



CES-LS-VN-50W



G.W: 7.5lbs CES-LS-VN-150W



G.W: 11lbs CES-LS-VN-200W/240W

### INSTALLATION

#### 1/2" Knuckle Mounting (Only available on 30w, 50w, 70w, 100w light)

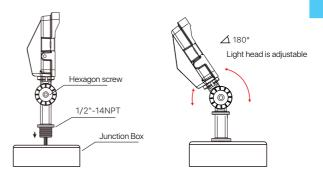
- 1. Open junction box and run wiring into box;
- 2. Thread light body onto junction box using the 1/2-14 threads on knuckle;
- 3. Connect wiring:
- 4. Adjust light head to desired angle and tighten hexagon screw;



Black Wire - Line Voltage Green Wire - Ground

White Wire - Neutral

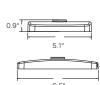
LIGHT MUST BE GROUNDED

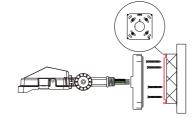


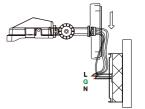
### With Wall Mounting Plate (Only available on 30w, 50w,70w and 100w light)

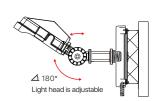
- 1. Attach the mounting base to an appropriate location on the wall;
- 2. Secure light body onto the mounting cover and connect wiring;
- 3. Slide the mounting cover into the mounting base and secure it with the matching screws;











Web: www.hi-hyperlite.com Email: service@hi-hyperlite.com Tel: +1(855) 688 7879

Web: www.hi-hyperlite.com Email: service@hi-hyperlite.com Tel: +1(855) 688 7879

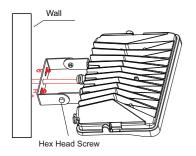
P2





#### **Trunnion Mounting**

- 1. Loosen light head adjustment screws with hex key;
- 2. Securely attach light to wall and connect wiring;
- 3. Connect wiring;
- 4. Rotate light head to desired angle and tighten adjustment screws;





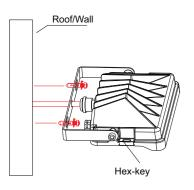
Black Wire - Line Voltage

Green Wire - Ground

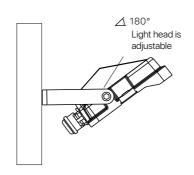
White Wire - Neutral

#### **U-bracket Mounting**

- 1. Loosen light head adjustment screws with hex key;
- 2. Securely attach light to wall and connect wiring;
- 3. Adjust light head to desired angle and tighten hexagon screw;







## **HYPERLITE** LED Luminaire

Industrial LED Flood Lighting (MARS Series)



#### **Features**

• UL&CUL No E483348 Suitable for Wet Locations.



#### **MARNING**

RISK OF ELECTRIC SHOCK

- Turn power off before inspection, installation or removal.
- Properly ground electrical enclosure.
- Follow all NEC and local codes.
- Use only UL or IEC approved wire for input/output connections.

#### Save These Instructions

Use only in the manner intended by the manufacturer. If you have any questions, contact the manufacturer.

### **Prepare Electrical Wiring**



Electrical Requirements

The LED driver must be supplied with 120 VAC, 60 Hz per product label and connected to an individual properly grounded branch circuit, protected by a 15 or 20 ampere circuit breaker.



Grounding Instructions

The grounding and bonding of the overall system shall be done in accordance with National Electric Code (NEC) Article 600 and local codes.

Note: This equipment has been tested and found to comply with the limits for a Class A digital device, pursuant to part 15 of the FCC Rules. These limits are designed to provide reasonable protection against harmful interference when the equipment is operated in a commercial environment. This equipment generates, uses, and can radiate radio frequency energy and, if not installed and used in accordance with the instruction manual, may cause harmful interference to radio communications. Operation of this equipment in a residential area is likely to cause harmful interference in which case the user will be required to correct the interference at his own expense.



- \*Please connect the input wire in correct way, white is ACN, black is ACL, green is GROUND connection.
- \*Please also make sure the wire connection is fixed perfectly before using.

Web: www.hi-hyperlite.com Email: service@hi-hyperlite.com Tel: +1(855) 688 7879

Web: www.hi-hyperlite.com Email: service@hi-hyperlite.com Tel: +1(855) 688 7879





### FOOTCANDLE LIGHT GUIDE

Footcandles are the most common unit of measure used by lighting professionals to calculate light levels in businesses and outdoor spaces. A footcandle is defined the illuminance on a one square foot surface from a uniform source of light. The illuminating Engineering Society (IES) recommends the following footcandle levels to ensure adequate illumination and safety for occupants. Below is a guideline for common areas to assist in achieving appropriate light levels with the greatest energy-efficiency.

Building Area & Task	Average Maintained Footcandles (Horizontal) (FC)	Range of Maintained Footcandles (Horizontal) (FC)		Range of Maintained Footcandles (Vertical) (FC)	
WAREHOUSING & STORAGE					
Bulky Items—Large Labels	10		5		
Small Items—Small Labels	30		15		
Cold Storage	30-40	10-30	10	5-15	
Open Warehouse	30-40	10-30			
Warehouse w/Aisles	30-40	10-30	10	5-15	
COMMERCIAL OFFICE					
Open Office	40	30-50			@30" Above Finished Floor (AFF)
Private Office	40	30-50			@30" AFF
Conference Room	30				Matte surface reflectance for the table 40% recommended
Restroom	18	75-30			
Lunch & Break Room	15	5-20			
EDUCATIONAL (SCHOOLS)					
Classroom	40	30-50			@30" AFF
Gymnasium					
Class I (Pro or Div. 1 College)	125		30		
Class II (Div. 2 or 3 College)	80		20		
Class III (High School)	50		150		
Class IV (Elementary)	30		100		
Auditorium	75	3-10	5	2.5-10	
Corridor	25	10-40			

<sup>▲</sup> This guide is a collaborative effort of Energy Trust of Oregon and the Lighting Design Lab, Seattle, Washington.

	Average Maintained Footcandles (Horizontal) (FC)	Range of Maintained Footcandles (Horizontal) (FC)		Range of Maintained Footcandles (Vertical) (FC)	
INDUSTRIAL/MANUFACTUR	ING				
Assembly					
Simple (Large Item)	30		15	15-60	
Difficult (fine)	100	10-30	10	50 <b>-</b> 200	
Component Manufacturing					
Large	30	10-30	30	15-60	
Medium	70-80	25-100	50	25-100	
EXTERIOR					
Parking (Covered)	5				1FC min, 10:1 Max to Min Uniformity
Parking (Open) (Medium Activ	vity)				
Lighting Zone 3 (Urban)	1.5	75-3	0.8	0.4-1.6	
Lighting Zone 2 (suburban)	1	0.5-2	0.6	0.3-1.2	
Gas Station Canopy	12.5	10-15			
Safety (Building Exterior)	1	0.5-2			If security is an issue- raise average level to 3
RETAIL					
General Retail (Ambient)		50			
Department Store	40	20 - 80	15	7.5 <b>-</b> 30	
Perimeter			75	35-150	
Accent Lighting (Displays)					3-10 times greater tha ambient light levels
AUTOMOTIVE					
Showroom	70-80	25-100	10	7.5-30	
Service Area	50	25-10	30	15-30	
Sales Lot (Exterior)					
Lighting Zone 3 (Urban)	20	10-40	20	10-40	
Lighting Zone 2 (Suburban)	15	7.5-30	15	7.5-30	
GROCERY					
Circulation	20	10-40	7.5	3.5-15	
General Retail	70-80	25-100	20	10-40	
Perimeter			50	25-100	
BANKING					
ATM	20	10-40	15		Vertical at face of ATM

Web: www.hi-hyperlite.com Email: service@hi-hyperlite.com Tel: +1(855) 688 7879

NOI 183:

This guide is based on information gathered from the IES 'The Lighting Handbook' 10th Edition. It is highly recommended that all lighting professionals refer to the full IES guide when specifying lighting projects.

At least half of users are in the 25 - 65 age range.

Horizontal—horizontal plane that average maintained foot-candles are measured.
 Vertical—vertical plane the average maintained foot-candles are measured.
 It is the responsibility of the to determine and provide appropriate lighting levels for

each space.





### LED High Bay Light



Hero Black Series



Hero White Series



Radar Series



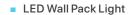
Saturn Series



Saturn Series



Ray Series





Space Series



**Oval Series** 



Wall. E Series

LED Flood Light

LED Area Light





Vega Series





Mars Series

LED Grow Light

Hope Series

Vapor Tight Light



Temporary Work Light



Groplanner O Series



Capsule Series



Hive Series

More products...

HYPERLITE www.hi-hyperlite.com











Web: www.hi-hyperlite.com Email: service@hi-hyperlite.com Tel: +1(855) 688 7879

Web: www.hi-hyperlite.com Email: service@hi-hyperlite.com Tel: +1(855) 688 7879