# **Agile Desks**

New Zealand's most versatile workstation system - that's why we call it 'Agile's understated simplicity allows users to alternate between seated and standing work positions.



### **FEATURES**

- Commercial-grade 25mm construction finished in melamine with 2mm PVC edge.
- Frames are available in two configurations single and . shared with your choice of powdercoat finish.
- Compatible with Studio50 screens (with or without • cable management).
- Optional cable trays are available. •
- Winder: Handle folds away when not in use. .
- Electric: Smooth silent path so no co-worker disturbance or irritation.

- Electric 2 column: Single motor and digital height readout with 4 point memory.
- Electric 3 column: Twin motor, anti-collision protection, easy install with folded leg system and digital height readout with soft-touch 2 point memory handset.

\* Height measurements include worktops.





#### Fixed

- 1800w x 800d
- 1500w x 800d • 1200w x 700d
- Height 715mm\*



### Winder

White

- 1800w x 800d
- 1500w x 800d
- 1200w x 700d
- Adjustable height 680 1130mm\* Up and down speed 5mm/turn
- 100kg weight rating

# Electric 2 Column BIFMA

- 1800w x 800d
- 1500w x 800d • 1200w x 700d


Black

- Adjustable height 680 1130mm\*
- Single motor • Up and down speed 22mm/sec
- 120kg weight rating



#### BIFMA Electric 3 Column

- 1800w x 800d
- 1500w x 800d
- 1200w x 700d
- Adjustable height 640 1290mm\* Twin motor
- Up and down speed 35mm/sec
- 140kg weight rating



Melamine / PVC Edge

Silver



Nordic Maple Atlantic Oak knightgroup.co.nz

KNIGHT

# **Agile Desk & Return**

New Zealand's most versatile workstation system - that's why we call it 'Agile's understated simplicity allows users to alternate between seated and standing work positions.



# **FEATURES**

- Commercial-grade 25mm construction finished in melamine with 2mm PVC edge.
- Worksurface sizes available are 1500 x 1800mm (formed . with 1500 x 800 desk + 1000 x 600 return) and 1800 x 1800mm (formed with 1500 x 800 desk + 1000 x 600 return).
- Frames are available in single user configuration with your choice of powdercoat finish.
- Compatible with Studio50 screens (with or without cable • management).
- Optional cable trays are available.

Electric: Smooth silent path - so no co-worker disturbance or irritation. Digital height readout with 4 point memory.

\* Height measurements include worktops.





Fixed

- 1500 x 1800
- 1800 x 1800
- Height 715mm\*



# Winder

• 1500 × 1800


White

- 1800 x 1800 . Adjustable height 680 – 1130mm\*
- Up and down speed 5mm/turn
- 100kg weight rating



# Electric 2 Column

- 1500 x 1800
- 1800 x 1800
- Adjustable height 680 1130mm\*
- Up and down speed 22mm/sec
- 100kg weight rating



Melamine / PVC Edge

Silver



Atlantic Oal



knightgroup.co.nz

# **Agile Workstations**

New Zealand's most versatile workstation system - that's why we call it 'Agile's understated simplicity allows users to alternate between seated and standing work positions.



## **FEATURES**

- Commercial-grade 25mm construction finished in melamine with 2mm PVC edge.
- Frames are available in single user configuration with . your choice of powdercoat finish.
- Compatible with Studio50 screens (with or without cable • management).
- Optional cable trays are available for 90°, worksurface • fixing trays for 120°.
- Electric: Smooth silent path so no co-worker disturbance or irritation.

- Electric 2 column: Single motor and digital height readout with 4 point memory.
- Electric 3 column: Twin motor, anti-collision protection, easy install with folded leg system and digital height readout with soft-touch 2 point memory handset.
- 120° available with White worktop only.



\* Height measurements include worktops.



# Fixed

- 1800 x 1800w x 700d
- 1500 x 1500w x 700d • Height 715mm\*
- Desk & return frame with
- workstation worktop



## Winder

- 1800 x 1800w x 700d 1500 x 1500w x 700d
- Adjustable height 680 1130mm\*
- Up and down speed 5mm/turn 100kg weight rating
- Desk & return frame with workstation worktop




### Electric 2 Column

- 1800 x 1800w x 700d
- 1500 x 1500w x 700d .
- Adjustable height 680 1130mm\* • Single motor
- 100kg weight rating
  - Desk & return frame with
    - workstation worktop



# Electric 3 Column

- 1200 x 1200w x 700d 120°
- 1800 x 1800w x 700d 90°
- 1500 x 1500w x 700d 90°
- Adjustable height 640 1290mm\* Triple motor
- 140kg weight rating
- Standard workstation frame







knightgroup.co.nz