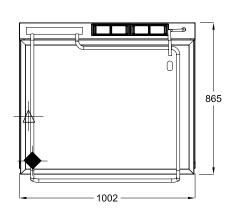
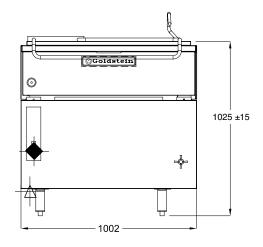


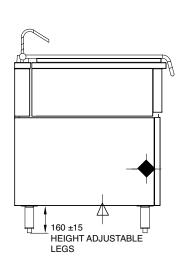
## 800 SERIES BRATT PAN

## TPE150 - Electric

- · Capacity of I25 litre stainless steel pan
- 10 mm thick Duplex seamless stainless steel base provides improved heat retention, even heat and ease of cleaning
- · Electric tilt as standard
- Thermostatically controlled (50 °C to 320 °C)
- · Ergonomically designed counter balanced lid with heavy duty hinge
- · Heavy duty fully welded stainless steel frame ensures rigidity and durability







## **TPE150**

## **SPECIFICATION**

Dimensions (WxDxH)	1002 x 865 x 1035 mm
Working height	940 mm
Pan Size (WxDxH)	895 x 670 x 305 mm
Capacity	125 L

+ Electrical Wire Inlet (I2kW/3 Phase)

I/2" Pipe Water Inlet

Electric Connection	3 phase, 415V+N+V
Rating	18 kW
Weight	185 kg
Packed	0.9 m <sup>3</sup>

Please note, due to ongoing product development and improvement, we reserve the right to change product design and specification at any time without notice. Please always refer to the latest specification details at middleby.com.au.

Australia's premier food service equipment manufacturer











