

Cut Sheet | Professional Line

LV 610A

GAS LAVA ROCK ROBATA/HIBACHI/SHISH SMALL SKEWERS GRILL



BURNERS

- Fully manufactured in AISI 304 stainless steel with burner covers;
- · Powerful heat & fast cooking with high gas MJ rating.

EASY GAS CONTROL

- Two Hi-Lo gas controls with automatic shutoff gas valve, zip cross lighting tube burner for easy lighting of main burners and battery spark ignitor;
- New powerful 3 way pilot flame safety system assembled in the sides of the appliance, away from the main cooking zone & rocks:
- Flash lighting tube for manual lighting of pilot with a lighter stick as alternative light up method.

LAVA ROCK

- Lava rock system for extra charred flavour similar to charcoal, adding extra cooking temperature;
- · Similar appearance to solid fuel cooking;
- · Models can operate with or without lava rocks.

PERFORMANCE

- A high performance display cooking grill with combination of high MJ gas rating for a high cooking heat & lava rocks for extra flavour & flame effect;
- Appliance can run on high heat for high output or low heat for more delicate pieces.

OPTIONAL

- · SS or mild steel round bar drop on grids;
- Side & rear SS sheet panels to enclose the cooking zone on sides & back;
- · SS small flat skewers;
- SS flat perforated drop on fish grids.

AVAILABLE SIZES

• Width available as per the table below, according to the customer's needs.

Width mm (inches)
1000mm (39,37")
1200mm (47,24")
1500mm (59,05")
1800mm (70,86")
2000mm (78,74")

MACHINE STRUCTURE

- Internal structure in AISI430 or AISI304 stainless steel;
- 4 inches casters, which helps the displacement for maintenance and cleaning;
- External panels in brushed AISI430 or AISI304 stainless steel;
- Angled trays on the lower part of the equipment & central removable tray for grease drippings collection;
- Smaller grilling area & machine depth with adjustable & removable shelf bars for grilling at multiple heights above the lava rocks on mini skewers or grills.
- Latest technical features of AGA 2024 series (certificate 9060);
- Machine equipped with safety gas kit that includes AGA approved parts: Safety gas valve with automatic shut off system, pilot, and thermocouple.

GAS

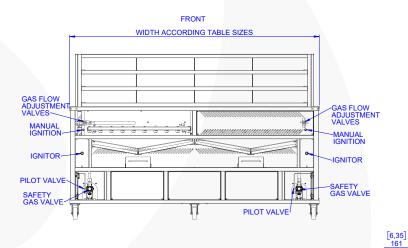
- Appliance has 2 gas connections 3/4 inch each, in a recessed rear connections cavity.
- Suited for natural gas or LPG. Please specify when ordering;
- An independent pressure regulator is required for each gas inlet.

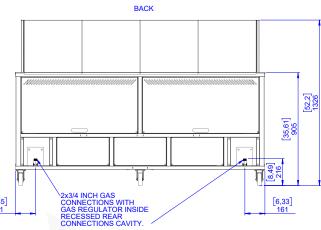
ELECTRICITY

• This appliance does not require electricity to be operated.

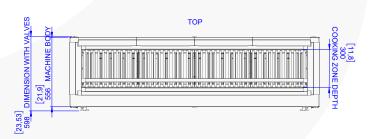
MISCELLANEOUS

- This installation must conform according local codes (AS/NZS 5601). In the absence of local codes, the installation must conform to the National Fuel Gas Code, ANSI Z223.1, Natural Gas Installation Code, CAN/CGA-B149.2, or the Propane Installation Code, CAN/CGA-149.2. For installation under ventilation hood only. The manufacturer is not responsible for installation;
- Latest technical features of AGA 2024 series (certificate 9060);
- 2 Years Parts & Labour Factory Backed Warranty with standard terms.





ISOMETRIC

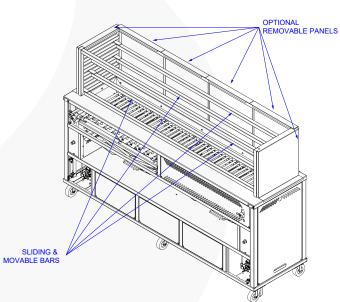


- SERVICES CONNECTIONS:

 2x3/4 INCH GAS CONNECTIONS (HALF OF TOTAL GAS CONSUMPTION NEEDED FOR EACH CONNECTION);

 SUPPLY GAS PRESSURES 1-1.15KPA NATURAL GAS, UNIVERSAL LPG 2.75KPA;

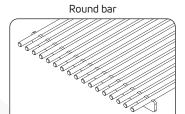
 MANIFOLD TEST POINT OPERATING PRESSURE TO BE SET AT 0.8KPA NATURAL GAS, 2.6KPA LPG ON THE APPLIANCE.

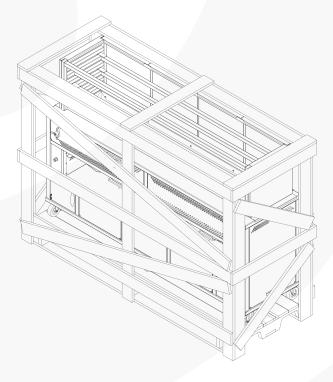


	SIZING CHART AND CONSUMPTION							
Machine Width mm (inches)	Number of Burners	Number of Burnes Control Valves	Cooking Area Width	Machine Body Depth	Natural Gas Consumption	ULPG Consumption		
1000mm (39,37")	10 Burners	2 Valves	880mm/34,64"	556mm/21,88"	111MJ/h	111MJ/h		
1200mm (47,24")	12 Burners	2 Valves	1080mm/42,51"	556mm/21,88"	133MJ/h	133MJ/h		
1500mm (59,05")	16 Burners	2 Valves	1380mm/54,33"	556mm/21,88″	177MJ/h	177MJ/h		
1800mm (70,86")	18 Burners	2 Valves	1680mm/66,14"	556mm/21,88″	199MJ/h	199MJ/h		
2000mm (78,74°)	20 Burners	2 Valves	1880mm/74,01"	556mm/21,88"	222MJ/h	222MJ/h		



GRILLS OPTION DRAWINGS





CRATED WEIGHTS & DIMENSIONS								
Equipment Widht Size	Approximate Net Weight	Dimensions with packaging (in millimeters and inches)	Crated Weight (gross)					
1000mm/39,37"	140Kg/309lb	1160x840x1510mm/45,66x33,07x59,44"	178Kg/392lb					
1200mm/47,24"	169Kg/372lb	1360x840x1510mm/53,54x33,07x59,44"	214Kg/472lb					
1500mm/59,05"	211Kg/465lb	1660x840x1510mm/65,35x33,07x59,44"	267Kg/588lb					
1800mm/70,86"	253Kg/558lb	1960x840x1510mm/77,16x33,07x59,44"	320Kg/705lb					
2000mm/78,74"	281Kg/619lb	2160x840x1510mm/85,03x33,07x59,44"	356Kg/785lb					

SCHEER CHURRASQUEIRAS E PARRILLAS

Address: KM 148, BR-116, 17204 | CEP 95054-780 Sagrada Família | Caxias do Sul | RS | Brasil

Website: www.scheer.com.br Contact: +55 54 3224.3066 E-mail: scheer@scheer.com.br















USA:

+1 9544152161 - ZAFILL.COM

EUROPE:

+31 6 21674858 - ABMBBQ.NL

JAPAN:

+81 3 3280 1035 - SCHEER.JP

AUSTRALIA:

+61 0 422 477725 - PROLINEEQUIPMENT.COM.AU

SOUTH AFRICA:

+27 11 568 4598 - SCHEER.CO.ZA

