Colonial Needle Presents

Son of a Stitch - SOS1014

Stitch and Thread Suggestions By Cynthia D. Thomas

I used one skein, card or spool unless indicated otherwise.

Colonial Needle/Presencia

Mouline


0001 - White

3312 – Medium Baby Blue

Kreinik Manufacturing Co.

#12 Braid

001HL – Silver High Luster



Sundance Designs

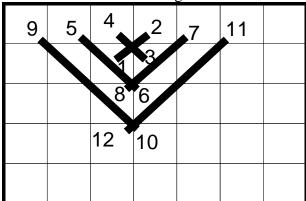
Beads 14/0

284 - Pearl

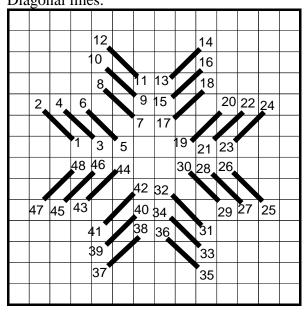
Miscellaneous

Gutermann Invisible thread or beading thread to match

White Triangles: Presencia 0001 - 3 ply – Fern. Note: I found this easier to work if I turned my canvas ¼ turn and worked all the fern stitches pointing down, then turned by canvas 180 degrees the other way and worked the rest of the triangles.



Stars: Presencia Mouline 3312 – 4 ply – Diagonal lines.



Copyright 2017, Cynthia D. Thomas, 408 Native Oak St., Ingram, TX. All rights reserved. No portion of this guide may be reproduced in any manner without the written permission of the author. E-mail: needleartisan@hotmail.com

Fill in the silver line in the star and the lines between the stars and triangles with slanted stitches using Kreinik #12 001HL – 1 strand.

Vertical and horizontal silver lines – Kreinik #12 001HL – 1 strand – Continental.

White dot in center of star - attach Sundance Bead 14/0 284 using bead on intersection.

