







PDL Iconic[®] Collection

The standard Iconic collection from PDL by Schneider Electric is joined by two completely new looks with the sophisticated Styl and fresh Essence skin ranges.







PDL Iconic Styl skin

PDL Iconic Essence skin

PDL lconic is a modern future proof collection based on a slim, sleek and clean design that is easy to customise and upgrade.

Loaded with clever features

Game changing modular mechanisms and grids with changeable skins and rockers for unrivalled customisation, now and in the future.

With ControlLink, lights can be dimmed from multiple locations.

Locking bar allows simple mechanism reorientation and sturdy locking for a quick and easy install, reducing the chance of mechanism pushbacks.

Iconic's translucent edges allow the skins to pick-up background colours for a design that blends in with any wall colour.

Customisable and future-ready

Interchangeable Iconic, Styl and Essence skins provide great options to customise to suit specific decor and lifestyle.

Innovative protective flaps help prevent screw access after installation, allowing skins to be changed easily at any time.

Iconic switches are quick and easy to personalise with pictogram rockers that even your customers can change.

Bluetooth Low Energy delivers simple configuration and control of dimmers, timers and time clocks via the Wiser app on your phone or tablet.

Iconic is future-ready, allowing for style and function updates in the coming years.

Upgrade to 'Skinability'

Iconic[®] is based around a unique grid design, with a choice of three different ranges of skins that simply clip on. Once the grids have been installed by an electrician, it's easy for anyone to change the skins at any time. You simply clip off the existing skin and clip on the new design.



Future-proof 'skinability'

Being able to change skins makes it easy for your customers to upgrade to a fresh new look in the future as new skin colours and designs become available.

Clever Functionality



Modular design

3-socket USB charger with shelf

Iconic[®] features changeable skins, innovative design and enhanced connectivity.

In this all-new platform, we've thought of everything including new sockets, switches, dimmers, timers, USB chargers, new safety features, Bluetooth Low Energy connectivity and more. We've also designed Iconic with features that greatly simplify installation, and developed new products for smarter homes.

300 series mechanisms

Iconic switches and electronic accessories feature the 300 series mechanisms designed for optimum flexibility in up to 6-gang grids. The grids make changing from vertical to horizontal orientation simple, and locking bars reduce the chance of mechanism pushbacks.

Great innovations

Iconic includes a 3-gang USB charger with shelf. A Night Walk skin, which replaces the standard double socket skin, features an integrated motion sensor. When it detects movement it switches on LEDs that illuminate the way when someone gets up at night, without disturbing others.

Clever efficiency

Iconic electronic accessories deliver clever efficiency to the home. Bluetooth Low Energy connectivity and our own ControlLink technology offer simple configuration and multi-way control. The Wiser app lets you configure it all exactly to your customer's taste.

Enhanced connectivity

Iconic includes a comprehensive range of options for all modern network connectivity requirements. With mechanisms for RJ45 networking, HDMI sockets and audio cable entry plates, you have everything you need for complete home networking.

Sockets With a Difference

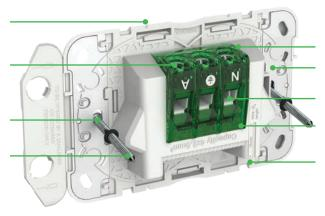
Iconic[®] features innovations like pre-mounted screws, screw covers and in-line terminals.

Hole centre indicators for using a 57mm hole-saw for installations

Captive terminal screws to prevent them from coming out

84mm mounting centres fit standard mounting accessories

Pre-mounted screws for faster fit off, O rings prevent screws dislodging during transportation




In-line terminals for easy screw access and faster termination

Metal plate for additional robustness

Large terminals accommodating up to 4 x 2.5mm cables Clear cover showcasing the new Iconic terminal Strip length indicator

Tapping pad for spirit level

Safety messages on the screw covers clearly indicate they can only be opened by certified electricians



Screw covers help prevent direct access to the screws after installation


Socket grids are safe when installed and usable without skins clipped on

All sockets come with internal shutters providing additional protection

Translucent edges allow the skin to infuse with the wall colour

Slim 9mm profile blends in with the décor

Wide space between sockets so it's easy to fit larger plugs



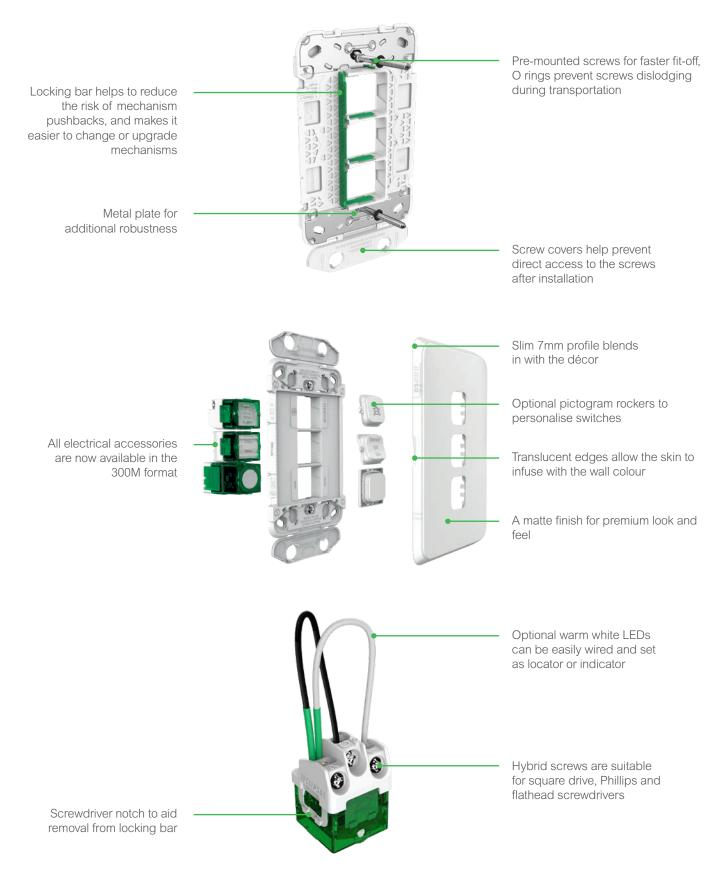
Green indicator so you know when it is switched on

A matte finish for premium look and feel

Clear markings for easy amperage identification

Clever Switch Innovation

Iconic[®] grids feature screw covers, drill guides and 300 series mechanisms for easy installs and customisation.



Iconic Styl design features

Anodised aluminium

Real aluminium material with high quality anodised finishes Sandblasted surface for a modern 'satin' appearance



Unique oval shape

Extruded aluminium provides this curved shape that reflects the light in interesting ways

Green ON indicator

Subtle green ON indicator

Electrically safe

Although metal is used on these electrical products, the plastic surfaces provide insulation

Pictogram rockers

Optional pictogram rockers designed specifically for this range can be used. Simply pop-out the existing rockers (supplied with the skin) and replace them with the new pictogram rockers





Network options

Iconic Styl supports the full range of network connectivity and AV connectors as part of the Iconic range.

Iconic Essence design features





Real timber Pale 'birch' real timber coated with matt lacquer for protection

Green ON indicator

Subtle green ON indicator

Durable

White ABS plastic surface. Colourfast and UV stabilised

Strength

'Tongue-and-groove' joins in the timber at each corner, help **prevent splitting** and provide a consistent timber grain direction



Network options

Iconic Essence supports the full range of network connectivity and AV connectors as part of the Iconic range

Pictogram rockers

'Tongue-and-groove' joins in the timber at each corner, help prevent splitting and provide a consistent timber grain direction

Electronic Accessories



Connected Socket - individual control of each socket





USB mechanism with built-in current limitation and rotating head

PIR motion sensor mechanism

Electronic push-button switches integrate with standard plates

Iconic[®] electronic accessories are designed for clever functionality.

Electronic accessories fit Iconic switch grids. Secured in place with the mechanism locking bar, they can be easily changed to suit vertical or horizontal orientation. The range includes standard electronic accessories such as rotary dimmers and USB chargers, as well as Bluetooth connected smart accessories such as dimmers, time clocks and a connected socket.

Rotary and push-button dimmers

Iconic electronic products include both push-button and rotary dimmers. Push-button dimmers offer multi-way dimming over standard wiring using ControlLink. The tactile push-button turns the load on/off or dims up or down.

USB chargers

Iconic USB chargers have a patented rotatable head for easy reorientation. They also include a patented current management technology, which manages the output current to prevent overheating while minimising charge times.


Bluetooth Dimmers, Electronic Switches and Connected Socket

Electronic Modules are programmable via the Wiser app to provide On/Off, 24- hour, 7 day scheduling by month. They're ideal for scheduling operating times for appliances like towel rails, garden lights, or hot water booster elements, and can be set to automatically track with seasonal sunrise and sunset changes. Iconic time clocks also function as push-button timers providing extra functionality and ability to manually override schedules at any time. All electronic modules come with short circuit and over temperature protection.

PIR motion sensor

The Iconic PIR motion sensor mechanism is simple to install and configure with front mounted light level and timer adjustment. It is ideal for hands free lighting control in entry ways, walk in wardrobes, pantries, hallways or stairs.

Electronic Accessories (cont'd)



moor up

With ControlLink and Bluetooth Low Energy for simple connectivity.

Multi-way dimming and switching control has become easy with Iconic®.

ControlLink connectivity

ControlLink allows for multi-way control of lights, and for dimmers and time clocks to work together for enhanced functionality.

Wiser app

Iconic 3-wire electronic products can be configured and controlled via the Wiser app on most tablets or phones to perform programmed tasks like:

- · Switch and dim lights with configurable schedules
- Exhaust fan run-on after bathroom lights have been switched off
- Operate heated towel rails and/or lights on 24hr/7day schedules
- Automatic seasonal sunrise and sunset tracking
- Easily reset to original settings


Bluetooth Low Energy (BLE)

Iconic 3-wire mechanisms connect to the Wiser app via Bluetooth Low Energy. BLE minimises energy consumption, connecting only when required and does not require any gateway devices.

Connectivity without complexity

ControlLink and BLE together offer unprecedented flexibility with standard wiring. BLE is available on most phones and tablets for connectivity.

Network Connectivity



Cable Entry Plate

Aesthetically appealing cable management

Iconic[®] includes a wide range of network connectivity products for a professional home network.

Iconic has a broad offer for home data, TV and audio connections, allowing you to easily meet customer requirements for networking, audio and video installations.

Audio, video and networking

Iconic includes a wide range of audio, visual and networking mechanisms to suit any home application. TVs can be connected to gaming consoles and Pay TV boxes through F-Type, PAL and HDMI mechanisms. Sound systems can be connected via RCA mechanisms and RJ45. RJ45 mechanisms can be used for connecting all the smart devices to the home network.

Flexibility of 300 series mechanism grids

No two home networks are the same, which is where the range of audio, video and networking mechanisms make every setup simple and easy. You can use combinations of mechanisms in up to 6-gang grids, ensuring that a broad range of end user requirements are met with the lconic range.


Networking

Our range includes both Cat6 and Cat6A copper LAN solutions. Cat6 provides peace of mind with reliable performance and bandwidth. Cat6A is a high end solution for larger or more demanding applications.

Cable Entry Plate

The Iconic Cable Entry Plate is a cost-effective way to allow cables to pass through the wall cleanly and easily and are ideal for placing behind TVs to ensure the cables are kept secure and hidden.

Product References



pdl.co.nz/iconic

Sockets, Switches and Mechanisms

PDL Iconic[®] offers one to six-gang metal reinforced grids with patented mechanism locking bars for multiple combinations of 300 series mechanisms.

Complete Switch - Grid, Mech and Skin in Vivid White only

\bigcirc \square 381-VW 382-VW 383-VW 384-VW Assembled Grids and 10A Mechs 0 0 .0 0. 0 0 1 1 381GM10 382GM10 383GM10 384GM10 Assembled Grid and Skin - for data plates 331GC-VW 332GC-VW 333GC-VW 334GC-VW 335GC-VW 336GC-VW Switch Grids Iconic grids are only suitable for 300 series mechanisms. > 2 50 2. 1 381G 382G 350G 383G 384G 385G 386G

Architrave Switches

IP44 Rated Switches - Vivid White Only



Note: Architrave grids do not have switches installed as standard.

Cooker Switches



45A DP

347VH-VW

347VHC 45A DP



Cable Entry Plates

connections tidy.

327CEP-VW

Vivid White only

PDL Iconic cable entry plates keep cable

Permanent Connection Unit PCU



TV Socket Plate

Plates for television broadcast coaxial cables.



328PF-VW F to PAL complete in Plate

Mechs

Iconic grids are only suitable for 300 series mechanisms.



381M10 10 Amp 2 way



378M10L 10 Amp Intermediate



381M20 20 Amp 2 way



PDL387A4R Dolly Rotary Off-1-2-3, 4 colour



380M32-VW 30 Amp 1 way



300ALED-W LED warm white in 10 pack



380M20DP 32 Amp 1 way pole



387M3T-VW 10 Amp 3 position rocker switch





343HC*

PDL Iconic[®] Product References | 15

Rockers, caps, pushbuttons and Rotary

Blank dolly rocker



381AR*' All Iconic colours

E381AR** All Essence colours

S381AR** All Styl colours

32A rocker

380AR32**

All Iconic colours

Dimmer Knobs

300KBC**

All Iconic colours



All Essence colours

S380AR32** All Styl colours

S300KBC**

All Styl colours

Order VW for AW





E300PBC** All Essence colours

Single USB Cap

300PBC**

All Iconic colours



300USBC** All Iconic colours except Black -Order Iconic for Styl



300USBC-AG Only Order VW for AW

Three position blank rocker



387A3T* All Iconic colours -Order Iconic for Styl



387A3T-AG only Order VW for AW



See page 21 for colour matche See page 24 for full colour codes



S300PBC** All Styl colours

Double USB cap



300USB2C** All Iconic colours except Black -Order Iconic for Styl

Four position rotary



knob and labelled surround All Iconic colours



E300KBC-AG only Order VW for AW

USB A+C cap

300USB2CAC** All Iconic colours except Black

Latching rocker



381AI R-VW Latching Rocker Prevents accidental switching of a switch Order Iconic for Styl and Iconic Black









300USB2CAC-AG only

-Order Iconic for Styl



387M4R

For Printed rockers see page 20

Electronic mechs

PDL Iconic[®] electronic accessories offer clever functionality to the home.

Push-button Dimmer

Offers multi-way push-button switching and dimming.





Dimmer

354PBDMUN-VW 2 Wire CTL Dimmer

354PBDMBTW-VW 3 Wire BLE & CTL

Electronic Switches

Push button switch



356PBSM-VW 2 wire, not programmable, Non BLE

ControlLink Mech

Secondary mech uses standard wiring to provide multi-way dimming and switching control for compatible ControlLink electronic mechanisms.





356PBSS-VW 30m max cable length

356PBSSI -VW Requires N for LED indication 50m max cable length

USB Chargers

Single and double USB charging Mech.





342USB-VW 1.5A



342USB2-VW 2 x 2.1A (3.1A max)



342USB2AC-VW 3A + 2.4A (3.1A max)

Dual type A&C USB

charging Mech.

Rotary Dimmer

Available in LED and universal models, offering adjustable minimum brightness to suit LED and many other loads.



354RDMUN-VW 2 Wire

Bluetooth Electronic Switches

Can be programmed with the Wiser app for 24hr/7day scheduling.



356PB2MBTW-VW 3 wire 2A 1AX time delay switch

356PB10MBTW-VW 3 Wire, 15A resistive 10AX BLE & CTL

PIR Sensor Mech

Compatible with 750W incandescent, 100W fluorescent, 150W LED and 100W motor ratings.



352MPIR-TN 5m range 10s-15min time delay Max 4xLED

C-Bus mechs

C-Bus 40 Series Master Module



5041NMML Mech cap not included

C-Bus 40 Series Slave Module



5041NMS Mech cap not included





Network Connectivity Mechs

The PDL Iconic® network connectivity offer includes all common connector options for the modern networked home.

Audio Connectors

RCA sockets for stereo speaker cables.





315MBBR-TN Banana Connectors Twin Pack

Audio Mechs Twin Pack

TV Sockets and Plates

F-series sockets and plates for television broadcast coaxial cables.



328MF-TN F to PAL



315MF-TN F to F

HDMI Sockets

Ideal for organising HDMI communications cables.



315HDMI-TN HDMI Straight



Telephone Sockets

For organising telephone cables.



Permanent Connection Unit

Towel rail



351MPCU-TN

RJ45 Sockets



319MD-TN



VDIB17396UTN Cat 6 shuttered



317M2-TN

BT Telephone

VDIB17386UTN CAT 6 Unshuttered



VDIB1738XUTN Cat 6A Unshuttered



VDIB177AXB10TN CAT 6A Unshuttered Shielded S1 STP



VDIB177AXU10TN CAT 6A Unshuttered Shielded S1 UTP

Switch Skins

Styl Switch Skins – including colours



Essence Switch Skins – including colours



Iconic Switch Skins – including colours

| C | CC | 000 | | CCCC | |
|-------|---------|------------------------------------|----------------|-----------------|------------------|
| 381C* | 382C* | 383C* | 384C* | 385C* | 386C* |
| | | * Available in Vivid White (VW) | Cool Grey (CY) | Anthracite (AN) | conic Black (XB) |
| 350C* | 347VHC* | | | | |

Sockets

Complete Sockets - Vivid White only

PDL Iconic[®] sockets feature grids with innovative screw covers, which help prevent screw access after installation, allowing skins to be changed easily at any time.



XUA=Extra switch unassembled ie less switch mech's

Socket Grids



395RCD30-VW

395USB-VW

VW 392USB-VW

392USBAC-VW

.

395USBAC-VW

Socket Skins

Styl Socket Skins – including colours



Essence Socket Skins – including colours

| E394C* | E394XC* | E395C* | E395XC* | E395H4C* | E395H4XXC* | E343C* |
|------------------------------------|------------------|-------------------|------------------|----------|------------|---------|
| * Available in Arctic White (A | W) Ash Grey (AG | ;) | | | | |
| Iconic Socket S | kins - including | colours | | E395CSC | E392C | E392XC |
| Cï | 01 | Cï | | | | **** |
| 394C* | 394/15C* | 394/20C* | 394XC* | 395C* | 395/15C* | 343HSC* |
| | | | | C'i | | |
| 306* | 395XC* | 395H4C* | 395H4XXC* | 391C* | 392C* | 392XC* |
| * Available in Vivid White (VW) | Cool Grey | (CY) Anthracite (| (AN) Iconic Blac | k (XB) | 295CSC | |

Accessories

PDL loonic range suits existing mounting accessories with the addition of the new 4-gang socket wall bracket (155H4), wall box (3157/4PRM) and mounting block. We have also developed a new range of mounting blocks for single gang switches and sockets, like the shallow optimum mounting block (2000) 10 V/V, the deep optimum r



300APP/100

Paint Protector



155H4

Quad Socket Mounting

Bracket



3157/4PRM Quad Socket Plastic Wall Box (54mm depth)



395H4MB-VW

Quad Socket Mounting

Block (38mm depth)





137MB-VW

Standard Mounting

Block (34mm depth)



300DMB-VW

Deep Iconic Mounting

Block (40mm depth)



FUTURE ELECTRIC

Kraus & Naimer

300SMB-VW 1 gang Mounting Block 32mm

Pictograms and EV Blank Plate

New custom PDL Iconic® EV Blank Plate

Designed for use with the PDL Iconic range. This plate design has been created to indicate a home has been pre-wired for electric vehicle charging and highlight readiness for electric vehicle charging stations to homeowners and end users. This skin is a custom engraving to be ordered via Kraus & Naimer.

Standard Dollies

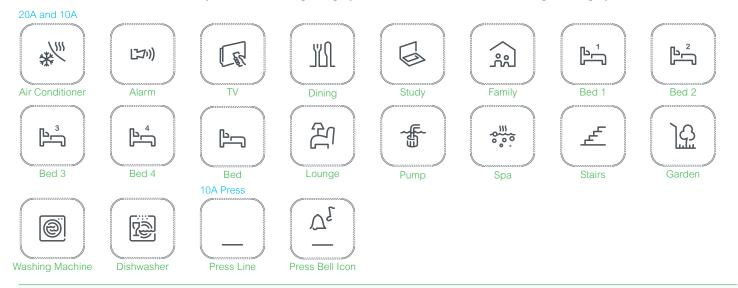
The below dollies are all produced by Schneider Electric in Iconic Vivid White and can be ordered through an electrical wholesaler. Kraus & Naimer can custom engrave all other Iconic colours and styles which can also be arranged through your local wholesaler.



*Only available in Iconic standard colours (ie Vivid White, Cool Grey, Anthracite).

Custom Dollies

Available in all Iconic colours and styles as custom engraving by Kraus & Naimer which can be aranged though your local wholesaler.



How to Order

With set prefixes, part numbers, skin codes and colour initials, ordering the Iconic[®] range is simple. For example:

| Iconic | | 395 | С | * * |
|----------------|-----------------|-----|----------|--------------|
| Iconic Styl | S | 395 | С | * * |
| Iconic Essence | E | 395 | С | * * |
| | Prefix = Design | | C = Skin | * * = Finish |

New colour codes and finishes

There are five new finishes for Iconic. Styl is available in silver, crowne and silver shadow anodised aluminium. Essence is available in arctic white and ash grey matt finish skins, with real birch timber edges.

| Iconic Styl | SV | Silver | Silver anodised aluminium, plus cool grey gloss plastics. |
|----------------|----|---------------|---|
| | CE | Crowne | Gold anodised aluminium, plus warm grey gloss plastics. |
| | SH | Silver Shadow | Anthracite anodised aluminium, plus anthracite gloss plastics. |
| Iconic Essence | AW | Arctic White | Real birch timber trim, plus vivid white matt plastics. |
| | AG | Ash Grey | Real birch timber (stained dark), plus new ash grey coloured matt plastics. |

Corresponding grids and skins

Each skin design carries the part number that corresponds to the grid with which it is compatible. For example:

Iconic Essence double socket in arctic white

| 395 | G | « | E | 395 | С | AW |
|-------------|----------|---|--------------------|--------------------------|----------|--------------|
| Part number | G = Grid | | E = Iconic Essence | Same as grid part number | C = Skin | * * = Finish |

Standard Iconic 3 gang switch in anthracite

| 383GM10 | « | 383 | С | AN |
|-------------|---|--------------------------|----------|--------------|
| Part number | | Same as grid part number | C = Skin | * * = Finish |

Iconic Styl 3 gang switch in silver

| 383GM10 | « | S | 383 | С | SV |
|-------------|---|-----------------|--------------------------|----------|--------------|
| Part number | | S = Iconic Styl | Same as grid part number | C = Skin | * * = Finish |

Iconic Essence 3 gang switch in arctic white

| 383GM10 | « | E | 383 | С | AW |
|-------------|---|---------------------------------|--------------------------|----------|--------------|
| Part number | | E = Iconic [®] Essence | Same as grid part number | C = Skin | * * = Finish |

Select a double socket grid plate and choose a decorative skin

| Grid Plate | Skin Choices | | |
|-----------------|--------------|----------------|----------|
| Iconic platform | Iconic Styl | Iconic Essence | Iconic |
| 395G | S395C-SV | E395C-AW | 395C-VW |
| | S395C-CE | E395C-AG | 395C-XB |
| | S395C-SH | | 395C-CY |
| | | | 395C-AN |
| G = Grid Plate | S = Styl | E = Essence | C = Skin |

Ordering a double socket with USB in anthracite

| Grid Plate | USB Mechanism | Adaptor | Skin |
|----------------|---------------|-------------|-----------------|
| 395XUAG | 342USB2-VW | 300USB2C-AN | 395XC-AN |
| G = Grid Plate | | | AN - Anthracite |

Order process

| Grid Plate | Mechanisms | Skin | Rockers / Knobs |
|--|--|---|---|
| Select grid. Grids end in a G suffix. | Select one or more mechanisms to load into the grid if the grid is unloaded. Mechanisms with a VW extension, come with a Vivid White rocker or knob included with the product. | All skins come pre-loaded with plain rockers of the same colour / finish of the skin. | Choose pictogram rocker, special rocker, dimmer knob in required colour. Non-standard pictogram rockers can be ordered as specia items. |

Ordering a 2-gang switch with dimmer in silver shadow

| Grid Plate | Mechanisms | Skin | Rockers / Knobs |
|-----------------|--------------|----------|-----------------|
| Iconic platform | 354RDMLED-VW | S382C-SH | |
| 382G | 381M10 | | S300KBC-SH |

Ordering a switch with a pre-loaded mechanism

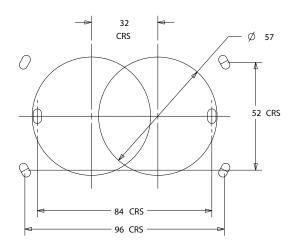
| Grid Plate | Skin Choices | | |
|-----------------|--------------|----------------|---------|
| Iconic platform | Iconic Styl | Iconic Essence | Iconic |
| 381GM10 | S381C-SV | E381C-AW | 381C-VW |
| | S381C-CE | E381C-AG | 381C-XB |
| | S381C-SH | | 381C-CY |
| | | | 381C-AN |

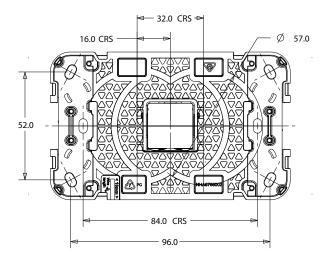
Dolly Table

| Description | | Iconic References | | | | Essence References | | Styl References | | |
|-------------|--|---------------------|----------------|---------------------|---|---------------------|--------------------------------------|----------------------------------|--------------------------------------|----------------------------------|
| | | Vivid White (VW) | Cool Grey (CY) | Anthractite (AN) | Iconic Black (XB) | Arctic Grey (AG) | Arctic White (AW) | Styl Silver (SV) | Styl Crowne (CE) | Styl Silver Shadow (SH) |
| 0 | Blank dolly rocker pack of 10 | 381AR-VW | 381AR-CY | 381AR-AN | 40AR-XB | E381AR-AG | E381AR-AW | S381AR-SV | S381AR-CE | S381AR-SH |
| 0 | 32A rocker rack of 10 | 380AR32-VW | 380AR32-CY | 380AR32-AN | 40R32-XB | E380AR32-AG | E380AR32-AW | S380AR32-SV | \$380AR32-CE | \$380AR32-SH |
| C | Push Button Caps | 300PBC-VW | 300PBC-CY | 300PBC-AN | 40APB-XB | E300PBC-AG | E300PBC-AW | S300PBC-SV | S300PBC-CE | S300PBC-SH |
| 0 | Dimmer Knobs pack of 5 | 300KBC-VW | 300KBC-CY | 300KBC-AN | To match use Pro Series P300KBC- BK | E300KBC-AG | Order VW for AW | S300KBC-SV | S300KBC-CE | S300KBC-SH |
| | Single USB A Cap pack of 5 | 300USBC-VW | 300USBC-CY | 300USBC-AN | To match use Pro Series 300USBC-BK | E300USBC-AG | To match AW use 300USBC-VW | To match SV use 300USBC-CY | To match CE use 300USBC-WY | To match SH use 300USBC-AN |
| Ġ | Double USB A cap pack of 5 | 300USB2C-VW | 300USB2C-CY | 300USB2C-AN | To match use Pro Series 300USBC2-BK | E300USB2C-AG | To match AW use 300USB2C-VW | To match SV use 300USB2C-CY | To match CE use 300USB2C-WY | To match SV use 300USB2C-AN |
| 8 | USB A+C cap pack of 5 | 300USB2CAC- VW | 300USB2CAC-CY | 300USB2CAC-AN | To match use Pro Series 300USB2CAC-BK | E300USB2CAC- AG | To match AW use 300USB2CAC- VW | To match SV use 300USB2CAC-CY | To match CE use 300USB2CAC- WY | To match SV use 300USB2CAC-AN |
| C | 3 position blank rocker pack of 10 | 387A3T-VW | 387A3T-CY | 387A3T-AN | 49T-XB | 387A3T-AG | To match AW use 387A3T-VW | To match SV use 387A3T-CY | To match CE use 387A3T-WY | To match SV use 387A3T-AN |
| 6 | Latching rocker prevents accidential switching pack of 10 | 381ALR-VW | 381ALR-CY | 381ALR-AN | To match use Pro Series P381ALR- BK | | To match AW use 381ALR-VW | To match SV use 381ALR-CY | To match CE use 381ALR-WY | To match SV use 381ALR-AN |

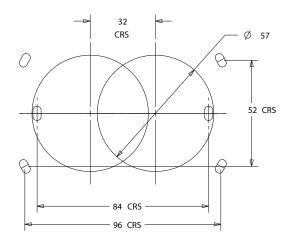
Mounting Specifications

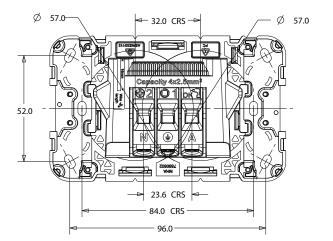
1 to 4 gang switch plate cut-out template





Socket cut-out template







For more information about the Iconic range, contact your local Schneider Electric representative, electrical wholesaler or visit pdl.co.nz/iconic.

| Schneider Electric New Zealand Limited. Level 2, Building 6, 60 Highbrook Drive Highbrook, Auckland 2013 | Phone: +64 9 829 0490 Fax: +64 9 829 0491 Website: www.pdl.co.nz | ©2019 Schneider Electric. All Rights Reserved. PDL Iconic is a registered trademark of Schneider Electric (NZ) Limited. |
|--|--|---|
| PO Box 259370, Botany, Manukau 2163 se.com/nz | National Customer Care Phone: 0800 652 999 | Document Number NVMPDLICON2019 |
| | Email: sales@nz.se.com | |



Life Is On

