1. Barges



This sample PowerPoint / Notebook file is from Musicplay 6 PowerPoints. The publisher has created a PowerPoint, a Notebook file AND a quicktime movie for every song in Musicplay K-6. This replaces the need for Musicplay student books or Big Books. This product uses performance audio tracks only. (Accompaniment audio tracks are found in the Musicplay teacher's guides.) This product is not intended to replace the teacher's guides, although it may be very useful on its own for an experienced, well trained teacher.

Musical concepts are highlighted in each file. The title boxes of the concept slides are colored to show how the concepts align to the national standards: Red - play instruments; Pink - create; Light Blue - beat/rhythm; Green - melody (solfege and letter names); Yellow - expressive concepts; Dark Blue - analyze/describe; Brown - evaluate; Orange - integration; Purple - music in society; Grey - translation; Black - Instrument Families. The PowerPoints also include a teacher slide of an Orff arrangement if one is done, and name the notes + color coded Boomwhacker® melody slides are included for some songs.

The goal of the PowerPoints is to make the music teacher's job easier - no scanning of music files is needed and music files are correctly formatted for the screen. The music is large and easy to read. Music notation is included followed by one slide lyrics, and then lyrics to the songs. Concepts are found at the end of the PowerPoints. The audio has been inserted, and the audio file is included in the PowerPoint package. In slide show view, click on the page to start the audio. (On some computers, the audio file may need to be re-linked, although at the time of production all links were working.) To help solve the linking issue, we are including a **quicktime movie** of the music in the set of PowerPoints. Not only does this ensure that the audio will play, but the teacher does not have to click to advance the slide. In Smart Notebook, audio plays for just one page. For this reason, we've added 1 slide lyrics pages and in the Notebook file, the audio is embedded in this page.

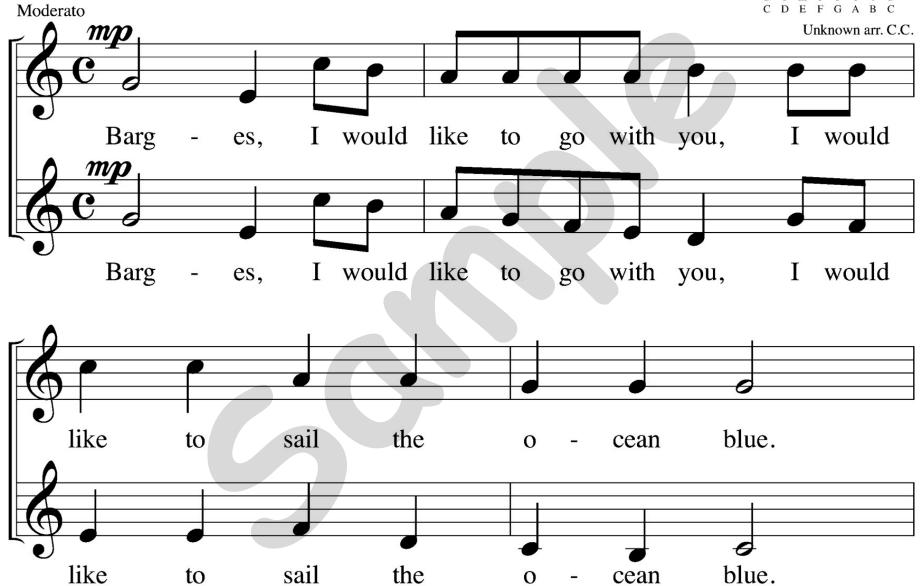
Bonus Demonstration Movies: Quicktime movies of children demonstrating the game are included for some of the game songs. If your school would like to contribute a video of a game (and receive free materials), please email!

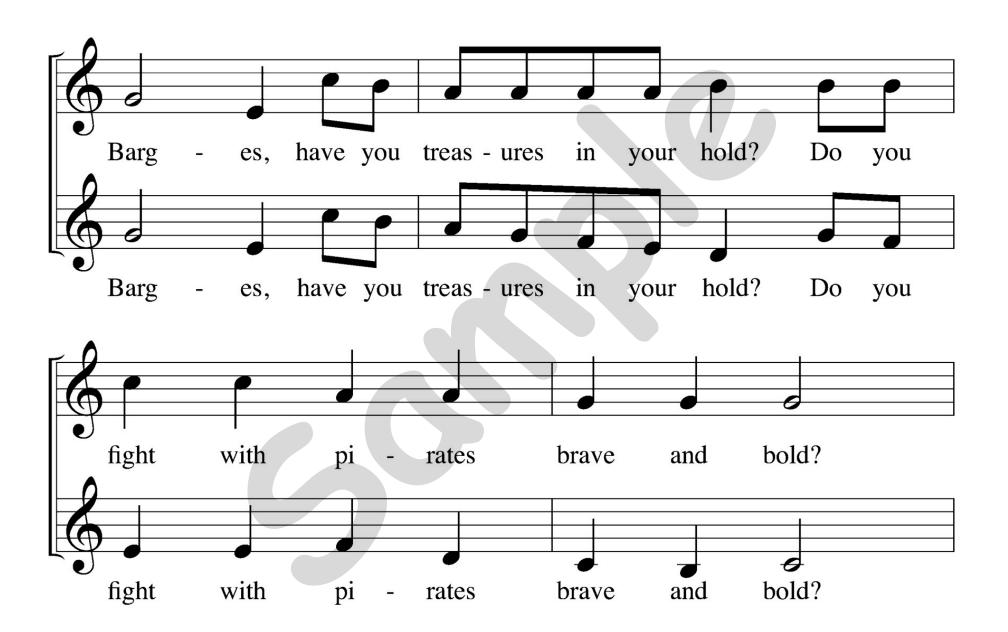
Information on the Musicplay PowerPoints can be found at www.musicplay.ca or email tvmusic@telusplanet.net.




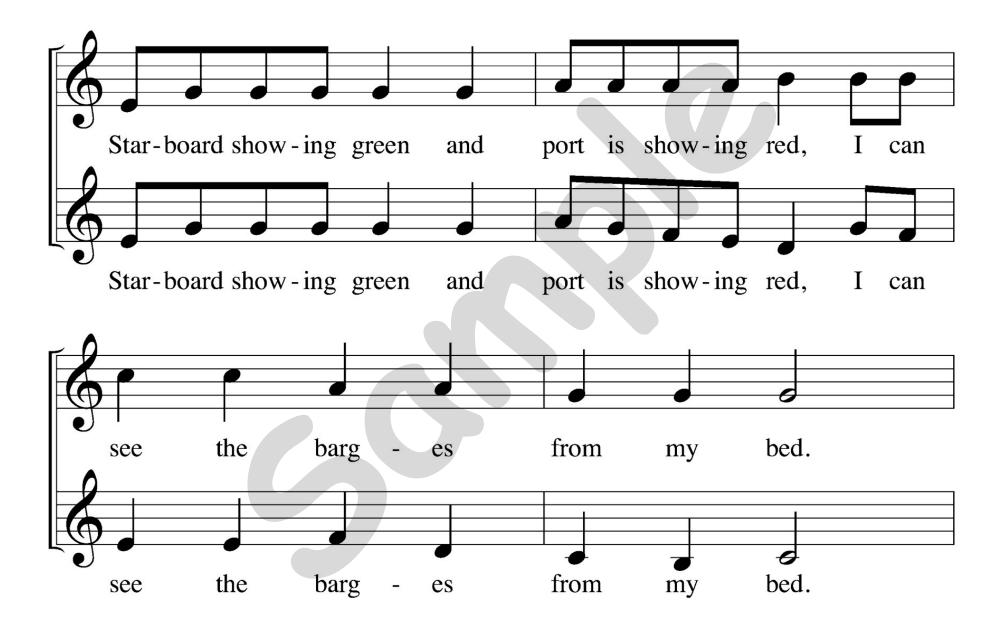
1. Barges






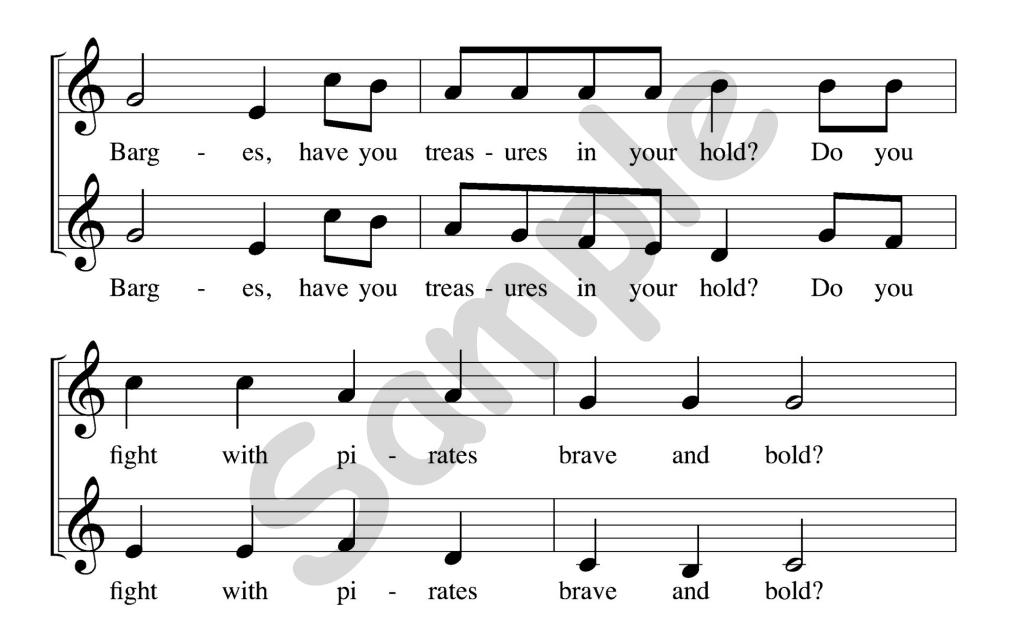


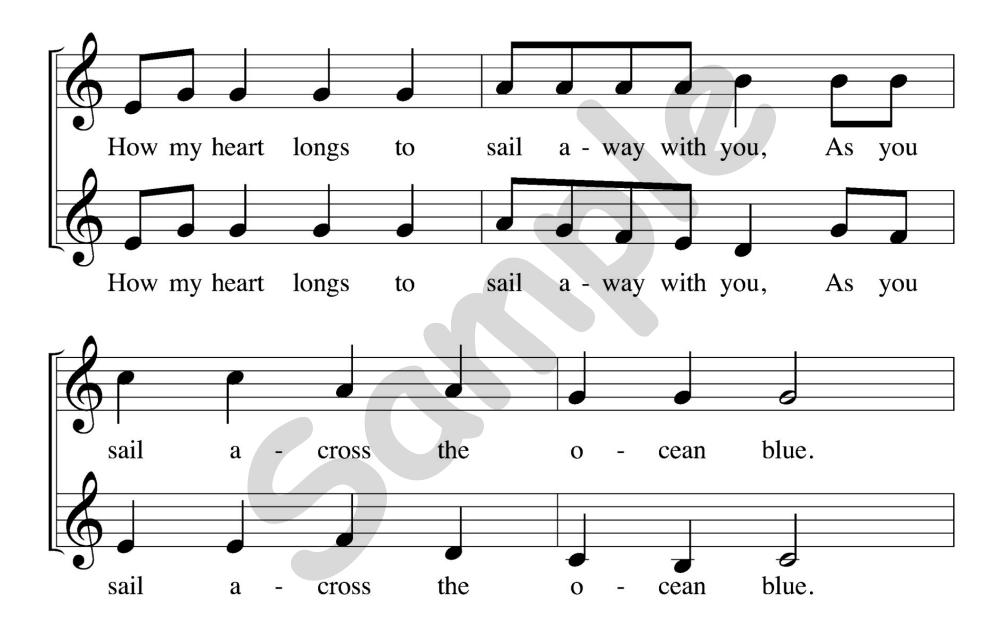







©2008 Themes & Variations No copying or transfer of this PowerPoint is permitted. This PowerPoint is for the use of the original purchaser only.



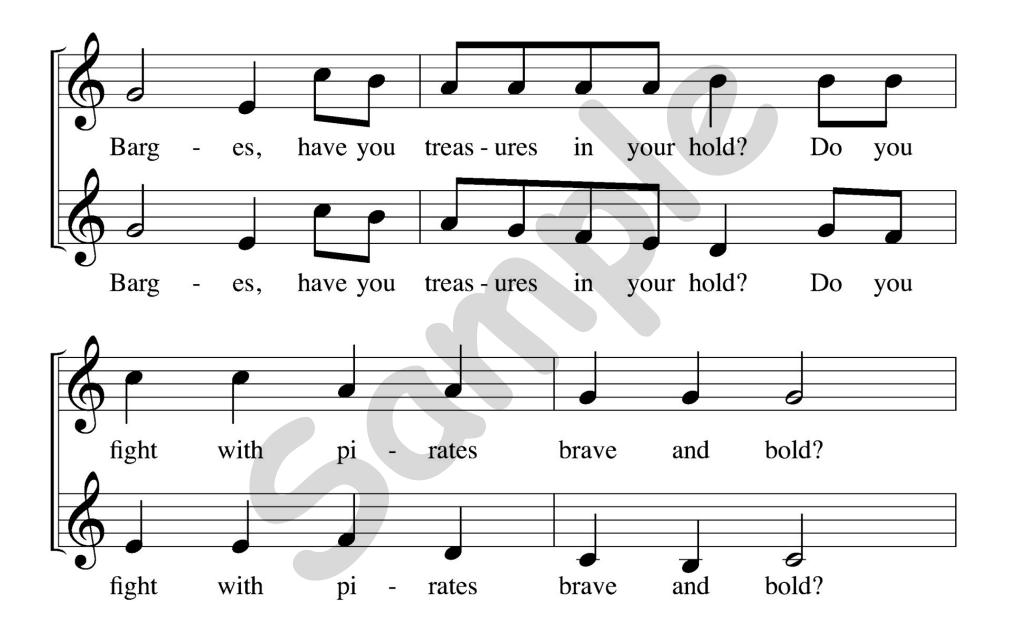



©2008 Themes & Variations No copying or transfer of this PowerPoint is permitted. This PowerPoint is for the use of the original purchaser only.

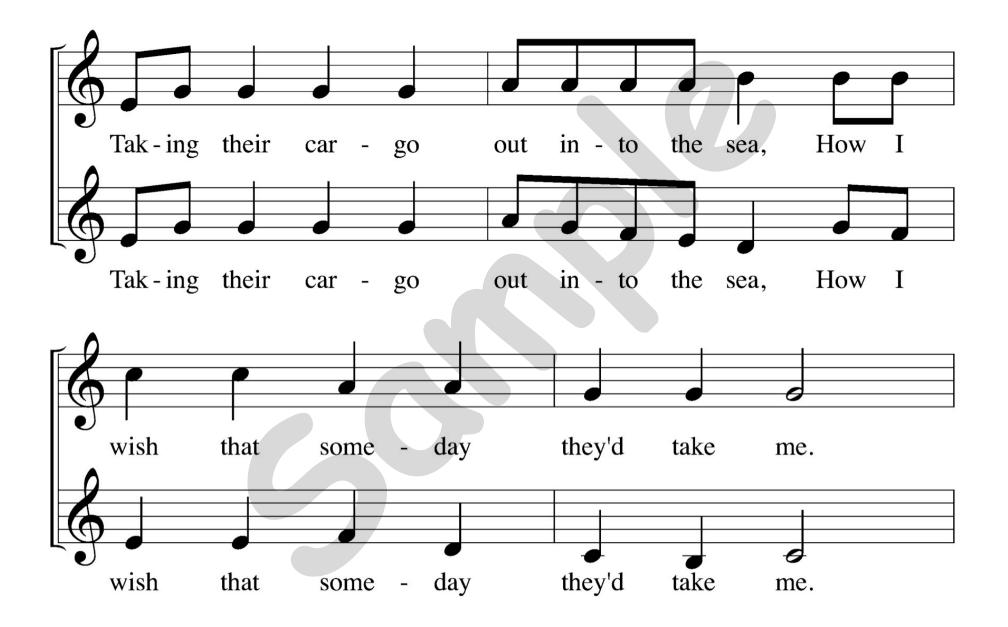


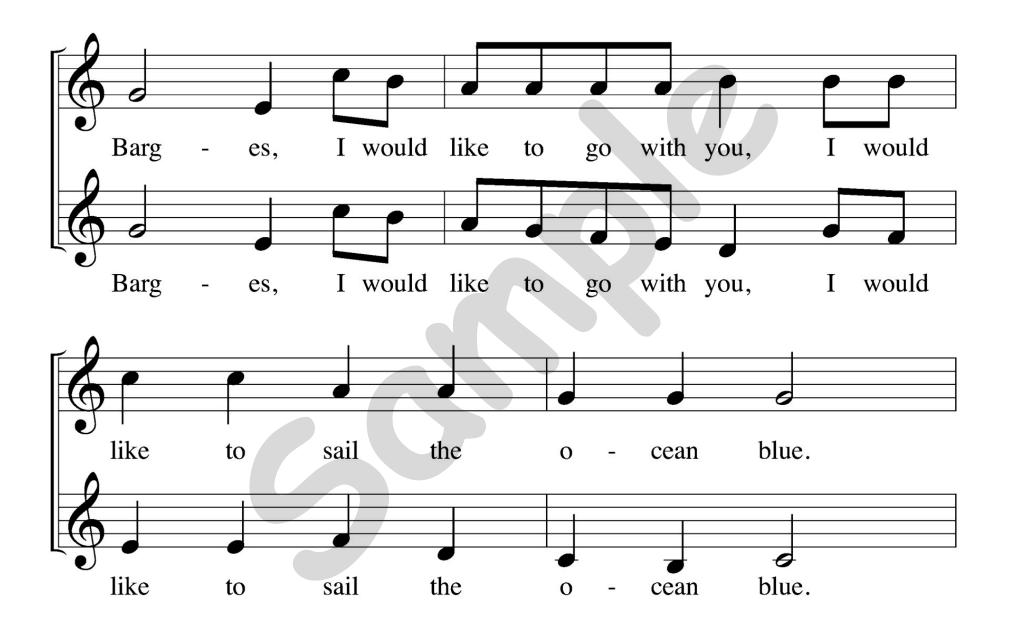


©2008 Themes & Variations No copying or transfer of this PowerPoint is permitted. This PowerPoint is for the use of the original purchaser only.










©2008 Themes & Variations No copying or transfer of this PowerPoint is permitted. This PowerPoint is for the use of the original purchaser only.



1. Barges – One Slide Lyrics

Chorus:

Barges, I would like to go with you,

I would like to sail the ocean blue.

Barges, have you treasures in your hold?

Do you fight with pirates brave and bold?

Out of my window looking in the night,

I can see the barges' flickering light.

Starboard showing green

and port is showing red,

I can see the barges from my bed.

Chorus

How my heart longs to sail away with you,

As you sail across the ocean blue.

But I must stay here beside my window clear,

As the barges sail away from here.

Chorus

Out of my window looking in the night,

I can see the barges' flickering light.

Taking their cargo out into the sea,

How I wish that someday they'd take me.

Chorus



1. Barges

Chorus:

Barges, I would like to go with you,

I would like to sail the ocean blue.

Barges, have you treasures in your hold?

Do you fight with pirates brave and bold?



Out of my window looking in the night,
I can see the barges' flickering light.
Starboard showing green
and port is showing red,
I can see the barges from my bed.



Chorus:

Barges, I would like to go with you,
I would like to sail the ocean blue.
Barges, have you treasures in your hold?
Do you fight with pirates brave and bold?



How my heart longs to sail away with you, As you sail across the ocean blue.

But I must stay here beside my window clear, As the barges sail away from here.



Chorus:

Barges, I would like to go with you,
I would like to sail the ocean blue.
Barges, have you treasures in your hold?
Do you fight with pirates brave and bold?



Out of my window looking in the night,
I can see the barges' flickering light.
Taking their cargo out into the sea,
How I wish that someday they'd take me.




Chorus:

Barges, I would like to go with you,
I would like to sail the ocean blue.
Barges, have you treasures in your hold?
Do you fight with pirates brave and bold?



The C Scale

Barges is written in the key of C and uses all the notes of the C major scale. Sing the notes of the C major scale using letter names, or sing the scale using solfege:



No copying or transfer of this PowerPoint is permitted. This PowerPoint is for the use of the original purchaser only and may be installed on only one computer.

©2008 Themes & Variations