**RoHS** 

Effective August 2018 Supersedes February 2016

# Low-Peak<sup>™</sup> LPJ Class J 600Vac/300Vdc, 70-600A, dual element, time-delay fuses



Catalog numbers (amps) - non-indicating fuses*				
LPJ-70SP	LPJ-125SP	LPJ-250SP	LPJ-500SP	
LPJ-80SP	LPJ-150SP	LPJ-300SP	LPJ-600SP	
LPJ-90SP	LPJ-175SP	LPJ-350SP		
LPJ-100SP	LPJ-200SP	LPJ-400SP		
LPJ-110SP	LPJ-225SP	LPJ-450SP		

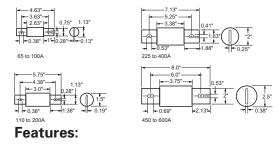
BUSSMAN

\*Open fuse indication available on all part numbers by inserting the suffix "I," e.g., LPJ-90SPI. Requires 75Vac minimum voltage. Indicating fuses are not Vdc rated.

#### **Carton Quantity:**

Amp rating	Carton qty.
70–200	5
225-600	1

#### **Dimensions - in:**



- · Industry's only UL Listed and CSA Certified fuse with a 300kA interrupting rating that allows for simple, worry-free installation in virtually any application
- · Fast short-circuit protection and dual-element, time-delay performance provide ultimate protection.
- Reduces existing fuse inventory by up to 33% when upgrading to Low-Peak fuses.
- Consistent 2:1 ampacity ratios for all Low-Peak fuses make selective coordination easy.
- Long time-delay minimizes needless fuse openings due to temporary overloads and transient surges.
- Current-limitation protects downstream components against damaging thermal and magnetic effects of short-circuit currents.
- Dual-element fuses have lower resistance than ordinary fuses so they run cooler.
- Can often be sized for back-up protection against motor burnout from overload or single-phasing if other overload protective devices fail.
- Proper sizing can provide "no damage" Type 2 coordinated protection for NEMA® and IEC® motor controllers.
- Space-saving package for equipment downsizing.

#### **Catalog symbols:**

- LPJ-(amp)SP (non-indicating)
- LPJ-(amp)SPI (indicating)

#### **Description**:

Bussmann<sup>®</sup> series Ultimate protection LPJ Class J dual element, current-limiting, time-delay fuses available with optional open fuse indication. Timedelay - 10 seconds (minimum) at 500% of rated current.

#### **Specifications:**

#### Ratings

- Volts
  - 600Vac
  - 300Vdc\*
- Amps 70-600A
- IR
  - 300kA Vac RMS Sym.
- 100kA Vdc
- \* Indicating versions not Vdc rated.

#### Agency information

- UL® Listed, Guide JDDZ, File E4273
- CSA® Certified, Class 1422-02, File 53787, Class J per CSA C22.2 No. 248.8
- CE

**RoHS** compliant



#### **Recommended fuse blocks:**

Fuse amps	1-Pole	2-Pole	3-Pole
70-100	JM60100-1CR	JM60100-2CR	JM60100-3CR
110-200	JM60200-1CR	JM60200-2CR	JM60200-3CR
225-400	JM60400-1CR	JM60400-2CR	JM60400-3CR
450-600	JM60600-1CR	JM60600-2CR	JM60600-3CR

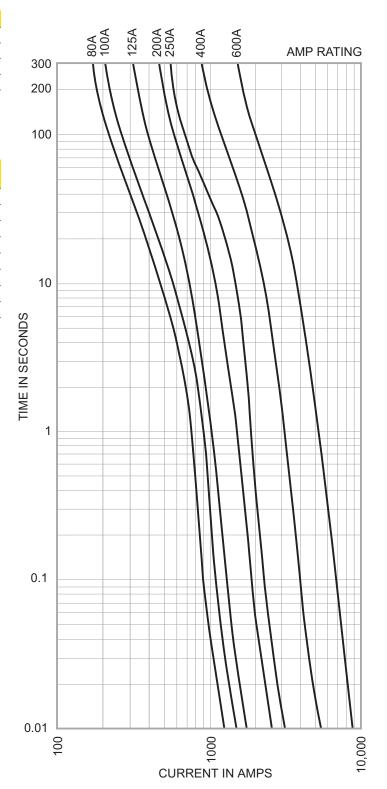
For additional information on the JM fuse blocks, see product brochure no. 3192.

#### Fuse reducers for Class J fuses:

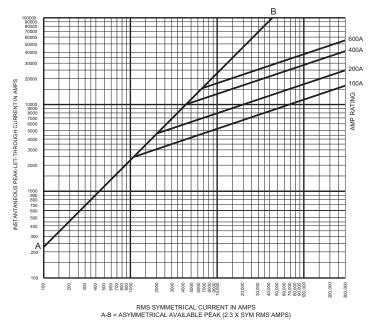
Equipment fuse clips	Desired fuse (case) size	Catalog numbers (pairs)
100A ——	30A	J-13
100A	60A	J-16
2004	60A	J-26†
200A ——	100A	J-21†
4004	100A	J-41†
400A ——	200A	J-42†
C004	200A	J-62†
600A ——	400A	J-64†

† Not for bolt-in applications.

#### Time-current curves - average melt:



#### **Current-limitation curves:**



#### **Current-limiting effects:**

Prospective	Let-through current Prospective _(apparent RMS symmetrical vs. fuse rating)				
S.C.C	100A	200A	400A	600A	
1000	1000	1000	1000	1000	
3000	2000	2000	3000	3000	
5000	2000	3000	5000	5000	
10,000	2000	4000	6000	8000	
15,000	3000	4000	7000	9000	
20,000	3000	4000	7000	10,000	
25,000	3000	5000	8000	10,000	
30,000	3000	5000	8000	11,000	
35,000	4000	5000	9000	12,000	
40,000	4000	6000	9000	12,000	
50,000	4000	6000	10,000	13,000	
60,000	4000	6000	11,000	14,000	
80,000	5000	7000	12,000	15,000	
100,000	5000	8000	12,000	17,000	
150,000	6000	9000	14,000	19,000	
200,000	6000	9000	16,000	21,000	
250,000	7000	10,000	17,000	23,000	
300,000	7000	11,000	18,000	24,000	

The only controlled copy of this data sheet is the electronic read-only version located on the Eaton network drive. All other copies of this document are by definition uncontrolled. This bulletin is intended to clearly present comprehensive product data and provide technical information that will help the end user with design applications. Eaton reserves the right, without notice, to change design or construction of any products and to discontinue or limit distribution of any products. Eaton also reserves the right to change or update, without notice, any technical information contained in this bulletin. Once a product has been selected, it should be tested by the user in all possible applications.

Eaton 1000 Eaton Boulevard Cleveland, OH 44122 Eaton.com

Bussmann Division 114 Old State Road Ellisville, MO 63021 United States Eaton.com/bussmannseries

© 2018 Eaton All Rights Reserved Printed in USA Publication No. 1007 — BU-SB13689 August 2018

Eaton, Bussmann and Low-Peak are valuable trademarks of Eaton in the US and other countries. You are not permitted to use the Eaton trademarks without prior written consent of Eaton.

CSA is a registered trademark of the Canadian Standards Group. IEC is a registered trademark of the International Electrotechnical Commission. NEMA is a registered trademark of the National Electrical Manufacturers Association. UL is a registered trademark of the Underwriters Laboratories, Inc.

For Eaton's Bussmann series product information, call 1-855-287-7626 or visit: Eaton.com/bussmannseries

Follow us on social media to get the latest product and support information.





## **Mouser Electronics**

Authorized Distributor

Click to View Pricing, Inventory, Delivery & Lifecycle Information:

### Eaton:

LPJ-150SP LPJ-250SP LPJ-350SPI LPJ-400SPI LPJ-175SP LPJ-200SPI LPJ-225SPI LPJ-300SPI LPJ-450SP LPJ-110SPI LPJ-300SP LPJ-500SPI LPJ-80SPI LPJ-500SP LPJ-80SP LPJ-70SP LPJ-250SPI LPJ-100SPI LPJ-350SP LPJ-8SP LPJ-17-1/2SP LPJ-200SP LPJ-40SP LPJ-90SP LPJ-3-1/2SP LPJ-12SP LPJ-70SPI LPJ-400SP LPJ-110SP LPJ-100SP LPJ-225SP LPJ-90SPI LPJ-450SPI LPJ-600SP LPJ-175SPI LPJ-600SPI LPJ-125SP LPJ-3SP LPJ-150SPI LPJ-125SPI LPJ-6SP