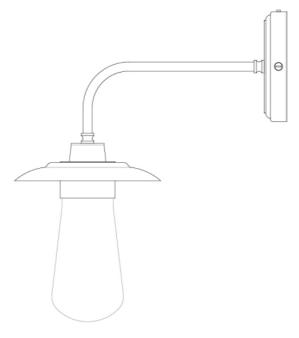


### MLBWL011ANTBRSCL

**Antique Brass** 

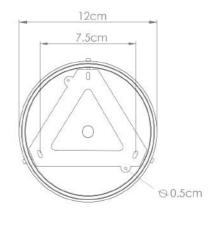






MATERIAL	Brass   Glass
HEIGHT	31.5cm   12.4"
WIDTH   DIAMETER	16cm   6.3"
LENGTH   PROJECTION	28cm   11.02"
WEIGHT	0.81KG   1.79lbs
LAMPHOLDER	E27 x 1
MAX WATTAGE	6.5W x 1
VOLTAGE	220/240v
IP RATING	65
CLASS PROTECTION	II
SHADE	GLWP01
FLEX   BAR   CHAIN LENGT	n/a
CABLE TYPE	-

Fixing Bracket MLWB17 | Antique Brass











### MLBWL011ANTBRSOP

**Antique Brass** 

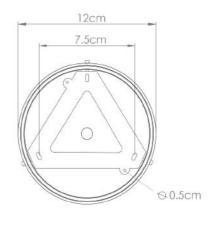






MATERIAL	Brass   Glass
HEIGHT	31.5cm   12.4"
WIDTH   DIAMETER	16cm   6.3"
LENGTH   PROJECTION	28cm   11.02"
WEIGHT	0.81KG   1.79lbs
LAMPHOLDER	E27 x 1
MAX WATTAGE	6.5W x 1
VOLTAGE	220/240v
IP RATING	65
CLASS PROTECTION	II
SHADE	GLWP02
FLEX   BAR   CHAIN LENGT	n/a
CABLE TYPE	-

Fixing Bracket MLWB17 | Antique Brass











### MLBWL011ANTSLVCL

Antique Silver

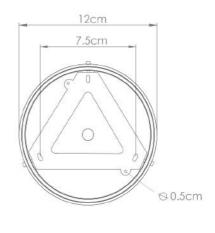






MATERIAL	Brass   Glass
HEIGHT	31.5cm   12.4"
WIDTH   DIAMETER	16cm   6.3"
LENGTH   PROJECTION	28cm   11.02"
WEIGHT	0.81KG   1.79lbs
LAMPHOLDER	E27 x 1
MAX WATTAGE	6.5W x 1
VOLTAGE	220/240v
IP RATING	65
CLASS PROTECTION	II
SHADE	GLWP01
FLEX   BAR   CHAIN LENGT	n/a
CABLE TYPE	-

Fixing Bracket MLWB17 | Antique Silver









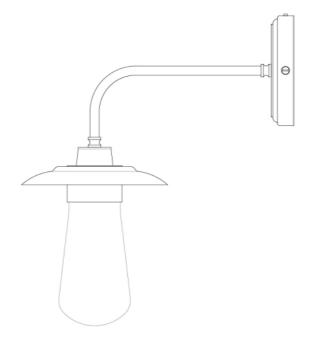


### MLBWL011ANTSLVOP

Antique Silver

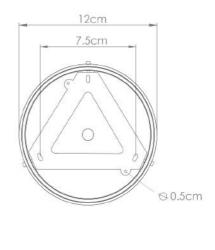






MATERIAL	Brass   Glass
HEIGHT	31.5cm   12.4"
WIDTH   DIAMETER	16cm   6.3"
LENGTH   PROJECTION	28cm   11.02"
WEIGHT	0.81KG   1.79lbs
LAMPHOLDER	E27 x 1
MAX WATTAGE	6.5W x 1
VOLTAGE	220/240v
IP RATING	65
CLASS PROTECTION	II
SHADE	GLWP02
FLEX   BAR   CHAIN LENGT	n/a
CABLE TYPE	-

Fixing Bracket MLWB17 | Antique Silver











### MLBWL011NATBRSCL

**Natural Brass** 

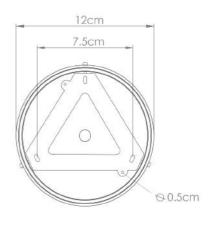






MATERIAL	Brass   Glass
HEIGHT	31.5cm   12.4"
WIDTH   DIAMETER	16cm   6.3"
LENGTH   PROJECTION	28cm   11.02"
WEIGHT	0.81KG   1.79lbs
LAMPHOLDER	E27 x 1
MAX WATTAGE	6.5W x 1
VOLTAGE	220/240v
IP RATING	65
CLASS PROTECTION	II
SHADE	GLWP01
FLEX   BAR   CHAIN LENGT	n/a
CABLE TYPE	-

Fixing Bracket MLWB17 | Natural Brass









#### MLBWL011NATBRSOP

**Natural Brass** 

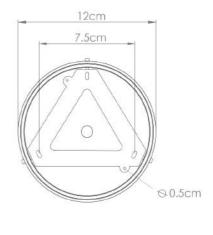






MATERIAL	Brass   Glass
HEIGHT	31.5cm   12.4"
WIDTH   DIAMETER	16cm   6.3"
LENGTH   PROJECTION	28cm   11.02"
WEIGHT	0.81KG   1.79lbs
LAMPHOLDER	E27 x 1
MAX WATTAGE	6.5W x 1
VOLTAGE	220/240v
IP RATING	65
CLASS PROTECTION	II
SHADE	GLWP02
FLEX   BAR   CHAIN LENGT	n/a
CABLE TYPE	-













MLBWL011PCMBKCL

Matt Black

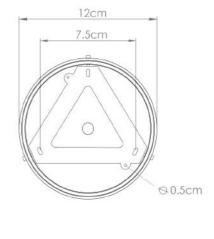






MATERIAL	Brass   Glass
HEIGHT	31.5cm   12.4"
WIDTH   DIAMETER	16cm   6.3"
LENGTH   PROJECTION	28cm   11.02"
WEIGHT	0.81KG   1.79lbs
LAMPHOLDER	E27 x 1
MAX WATTAGE	6.5W x 1
VOLTAGE	220/240v
IP RATING	65
CLASS PROTECTION	II
SHADE	GLWP01
FLEX   BAR   CHAIN LENGT	n/a
CABLE TYPE	

Fixing Bracket MLWB17 | Matt Black











#### MLBWL011PCMBKOP

Matt Black

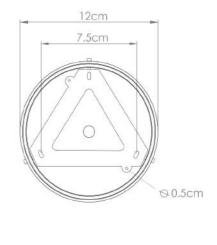






MATERIAL	Brass   Glass
HEIGHT	31.5cm   12.4"
WIDTH   DIAMETER	16cm   6.3"
LENGTH   PROJECTION	28cm   11.02"
WEIGHT	0.81KG   1.79lbs
LAMPHOLDER	E27 x 1
MAX WATTAGE	6.5W x 1
VOLTAGE	220/240v
IP RATING	65
CLASS PROTECTION	II
SHADE	GLWP02
FLEX   BAR   CHAIN LENGT	n/a
CABLE TYPE	-

Fixing Bracket MLWB17 | Matt Black











#### MLBWL011PCWTECL



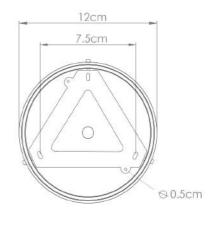






MATERIAL	Brass   Glass
HEIGHT	31.5cm   12.4"
WIDTH   DIAMETER	16cm   6.3"
LENGTH   PROJECTION	28cm   11.02"
WEIGHT	0.81KG   1.79lbs
LAMPHOLDER	E27 x 1
MAX WATTAGE	6.5W x 1
VOLTAGE	220/240v
IP RATING	65
CLASS PROTECTION	II
SHADE	GLWP01
FLEX   BAR   CHAIN LENGT	n/a
CABLE TYPE	-

Fixing Bracket MLWB17 | White











#### MLBWL011PCWTEOP

White

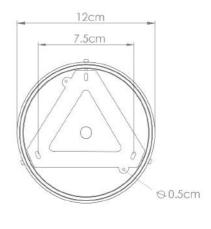






MATERIAL	Brass   Glass
HEIGHT	31.5cm   12.4"
WIDTH   DIAMETER	16cm   6.3"
LENGTH   PROJECTION	28cm   11.02"
WEIGHT	0.81KG   1.79lbs
LAMPHOLDER	E27 x 1
MAX WATTAGE	6.5W x 1
VOLTAGE	220/240v
IP RATING	65
CLASS PROTECTION	II
SHADE	GLWP02
FLEX   BAR   CHAIN LENGT	n/a
CABLE TYPE	

#### Fixing Bracket MLWB17 | White











### MLBWL011POLBRSCL

#### **Polished Brass**

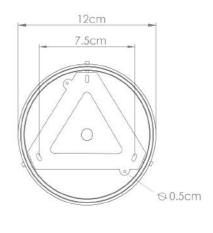






MATERIAL	Brass   Glass
HEIGHT	31.5cm   12.4"
WIDTH   DIAMETER	16cm   6.3"
LENGTH   PROJECTION	28cm   11.02"
WEIGHT	0.81KG   1.79lbs
LAMPHOLDER	E27 x 1
MAX WATTAGE	6.5W x 1
VOLTAGE	220/240v
IP RATING	65
CLASS PROTECTION	II
SHADE	GLWP01
FLEX   BAR   CHAIN LENGT	n/a
CABLE TYPE	-

#### Fixing Bracket MLWB17 | Polished Brass











#### MLBWL011POLBRSOP

**Polished Brass** 

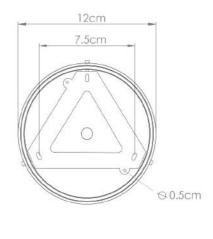






MATERIAL	Brass   Glass
HEIGHT	31.5cm   12.4"
WIDTH   DIAMETER	16cm   6.3"
LENGTH   PROJECTION	28cm   11.02"
WEIGHT	0.81KG   1.79lbs
LAMPHOLDER	E27 x 1
MAX WATTAGE	6.5W x 1
VOLTAGE	220/240v
IP RATING	65
CLASS PROTECTION	II
SHADE	GLWP02
FLEX   BAR   CHAIN LENGT	n/a
CABLE TYPE	-

Fixing Bracket MLWB17 | Polished Brass











MLBWL011SATBRSCL

Satin Brass

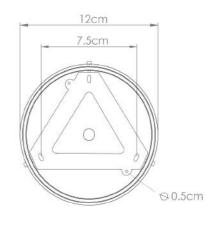






MATERIAL	Brass   Glass
HEIGHT	31.5cm   12.4"
WIDTH   DIAMETER	16cm   6.3"
LENGTH   PROJECTION	28cm   11.02"
WEIGHT	0.81KG   1.79lbs
LAMPHOLDER	E27 x 1
MAX WATTAGE	6.5W x 1
VOLTAGE	220/240v
IP RATING	65
CLASS PROTECTION	II
SHADE	GLWP01
FLEX   BAR   CHAIN LENGT	n/a
CABLE TYPE	-

Fixing Bracket MLWB17 | Satin Brass









#### MLBWL011SATBRSOP

Satin Brass







MATERIAL	Brass   Glass
HEIGHT	31.5cm   12.4"
WIDTH   DIAMETER	16cm   6.3"
LENGTH   PROJECTION	28cm   11.02"
WEIGHT	0.81KG   1.79lbs
LAMPHOLDER	E27 x 1
MAX WATTAGE	6.5W x 1
VOLTAGE	220/240v
IP RATING	65
CLASS PROTECTION	II
SHADE	GLWP02
FLEX   BAR   CHAIN LENGT	n/a
CABLE TYPE	-

#### Fixing Bracket MLWB17 | Satin Brass

