







Warm wood beats cold steel.


Decorating your home is an exciting albeit daunting task. At DirectDoors.com we try to make this as easy as possible for our customers, this is why we have decided to make our own range of stylish Handmade Bespoke Doors.

Sometimes, standard doors just aren't what you're looking for. Made by us in the UK, these British designed and made doors are some of the best on the market. Using sustainably sourced European solid laminated timber, we can make doors that are not only unique but fit your individual needs.

Single and double doors in four premium primed colours.

A new Eco Urban door range influenced by Industrial & Loft style décor, the Thru-Urban collection consists of numerous different styles that use panels and various glass styles combined with bold lines & geometric profiles to create an ultra-contemporary aesthetic.

Available in both single & double door configurations, we have a variation of panelled & glazed doors available with both clear and frosted glass, all have the choice of four premium primed colours; Black, White, Light Grey and Dark Grey. All these colours can be sent as a sample should you wish to colour match at home. Very on trend, these natural cool & crisp colours add an element of extravagance without the huge price tag to a range of bespoke doors made entirely in the UK.



Handmade Eco]Urban Doors- Thickness\Stiles ¶ Rails\Core

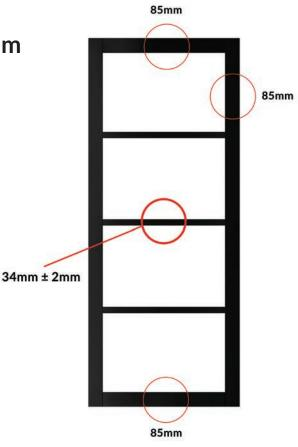
Rails and Stiles are 85mm Astragals are all nominal 34mm ± 2mm

These heavily dowel jointed solid laminated wood doors are **40mm thick** and are designed to meet the most demanding quality requirements. Eco-Urban are **British made** industrial style doors, made of sustainable, fast growing solid laminated timber .



The supplier of our **solid laminated core** timber for the Eco-Urban door range guarantee the wood is responsibly sourced and 100% FSC compliant.

Door stiles, rails and astragal materials are an Eco sustainable solid laminated timber in what is known as a laminated construction, this is when thick sections of timber are laminated to provide a product stronger and more stable than an individual timber section and all from FSC registered and managed forests, door panels are always 9mm thick moisture resistant MDF.





Handmade Eco]Urban Doors- Colour\Finish

Four Premium Primed Colour Options - Samples available.




Premium Primed Finish:

The beauty of the grain may be visible on some of the real wood door material.

All our Eco-Urban products from our Thru brand are hand prepared with a premium high quality primer, these paint materials have been scientifically designed for our use in Germany from the world leading paint supplier "Remmers" and although we realise that some customers may feel the finish is more than enough we recommend the addition of a topcoat before hanging and then touching up thereafter.

One point to note is that all primed or painted doors but especially black primed doors will show movement between door rails and panels, the panel will possibly show "shrinkage" in the finish at the edges which will ultimately lead to customers unease, this is not a manufacturing issue, these doors need to be finished on site.



Handmade Eco]Urban Doors- Hinges

The Eco-Urban are bespoke solid timber doors and four hinges are required due to their weight.

Hinges are available at an additional cost.

We suggest setting the hinges as shown in the pictures below:





Handmade Eco]Urban Doors- Sizing

The below are minimum and maximum sizes*

Single Doors:

Double Doors:

Width: 600 - 1150mm Height: 1800-2350mm

Width: 1200 - 2300mm Height: 1800-2350mm

*Smaller and larger sizes may be available, please ask for a quote if you need something different for under your staircase etc., we can also supply the full range pre-hinged and as a full frame/door set.

Matching frames are also available and can add additional width and height to the sizes above (see page 24 for more details).



Handmade Eco]Urban Doors · Panel ¶ Glass Options

Panel, Clear Glass & Frosted Glass options are available.

Glass: All doors except Baltimore will be 4mm Toughened glass, some of the smallest panes may be 4mm annealed glass, Baltimore doors are glazed with 6mm thick glass.

Panels: 9mm thick moisture-resistant MDF, recessed within the door thickness.





For our glazed versions we also have a choice of:

- White Laminate Glass
- Smoke Tinted Glass
- Reeded Glass

Please contact us for more details at enquiries@directdoors.com

If there is any glass other than those listed above that you would like to order, please contact us and we will provide you with a quote.



Handmade Eco]Urban Doors Panel ¶ Glass Options



Panel Doors:

Rails & Stiles: Solid laminated timber.

Panels: 9mm thick moisture resistant MDF, recessed within the door thickness.

Finish: Premium Primed

Glazed Doors:

Rails & Stiles: Solid laminated timber.

Glass: All doors except Baltimore will be 4mm Toughened glass, some of the smallest panes may be 4mm annealed glass, Baltimore doors are glazed with 6mm thick glass.

Finish: Premium Primed



Handmade Eco]Urban Doors- Glazing

Glass supplied withour Handmade Eco-Urban doors conforms to British Standard BS EN 12600

Glazing:

A feature of safety glass is that each pane will have a safety stamp etched within the glass. The style and positioning of this etching varies depending on the manufacturer, most will be visible but some may be discreet or on occasion, they are hidden. This feature is in order to comply with safety building regulations and we, therefore, have no control over the requirement or style (annealed glass will not have a safety stamp).

Safety glass is defined as glass which must have passed an impact test and either must not break or must break safely. The test is intended to classify flat glass products into three principal classes by performance under impact and by mode of breakage.

Characteristics of toughened glass:

Fragmentation

Should the glass break, it will fragment into small pieces with dulled edges, thereby greatly reducing the risk of injury.


Increased resistance to mechanical stresses

Toughened glass offers impact resistance and bending strength up to five times more than annealed glass of the same thickness.

Increased resistance to thermal stresses

It offers greater resistance to thermal stresses than ordinary float annealed glass.







DD6305 MANCHESTER PANEL

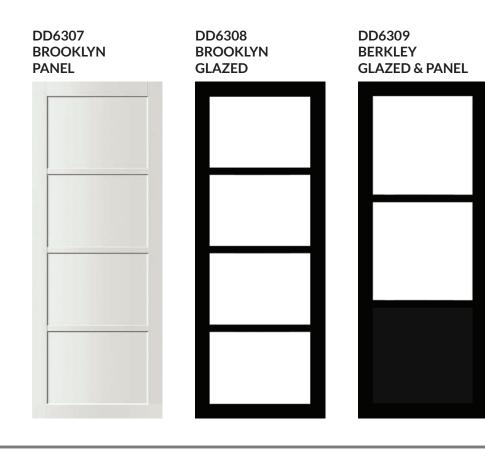


DD6306 MANCHESTER GLAZED



DD6310 STATEN GLAZED & PANEL

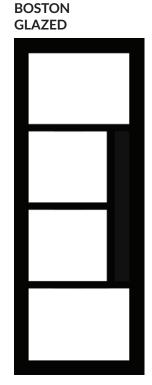





DD6311

DD6311 BOSTON PANEL












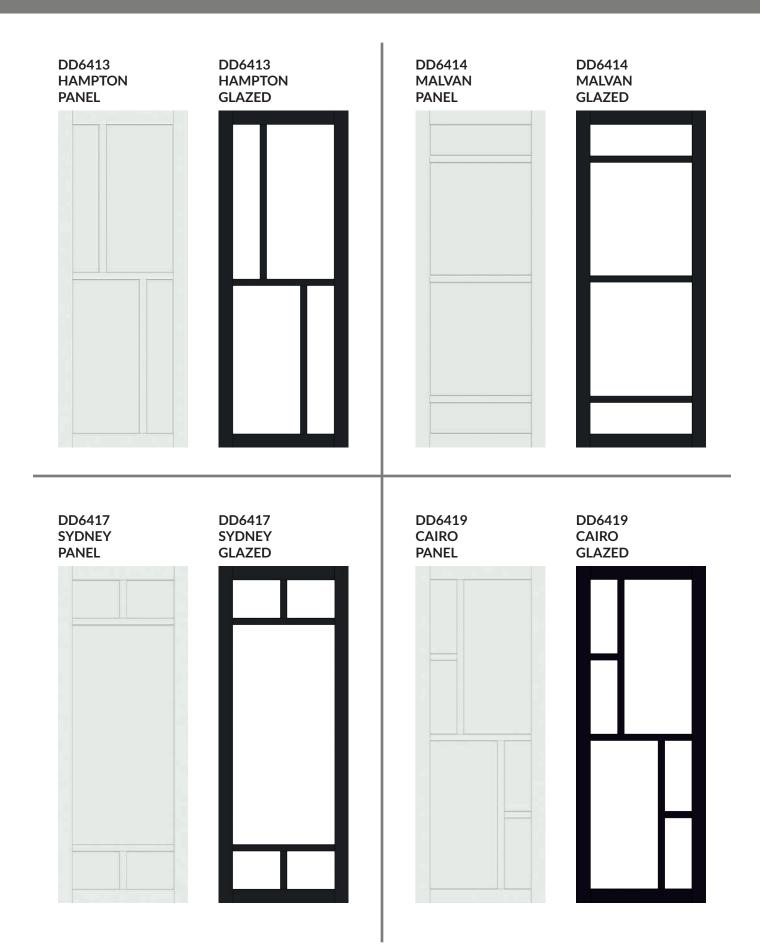


DD6410 AVENUE GLAZED & PANEL



DD6434 IRVINE PANEL








DD6422 MILAN PANEL



DD6422 MILAN GLAZED



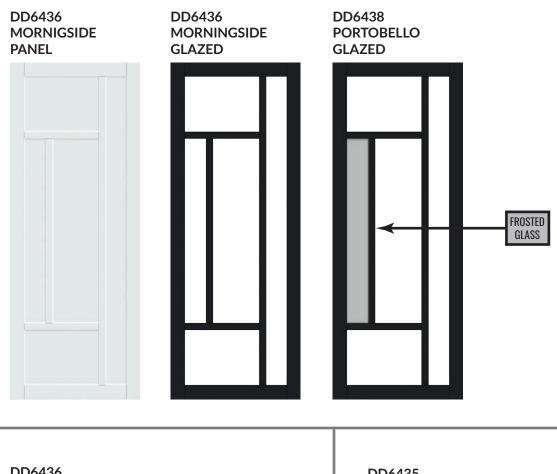
DD6423 ΤΟΚΥΟ **PANEL & GLAZED**





22






DD6436 COLORADO PANEL



DD6435 SKYE PANEL







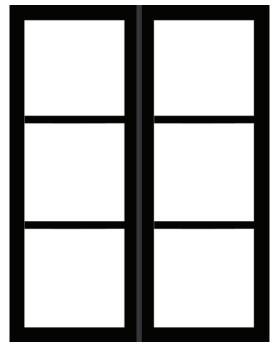
DOUBLE DOORS



DD6305 MANCHESTER PANEL

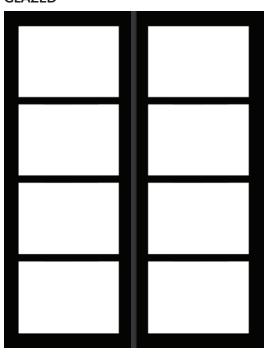


DD6306 MANCHESTER GLAZED






DD6307 BROOKLYN GLAZED




DD6310 STATEN GLAZED & PANEL





DD6309 BERKLEY GLAZED & PANEL

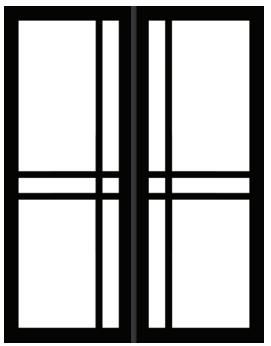




DD6314 GLASGOW PANEL



DD6314 GLASGOW GLAZED

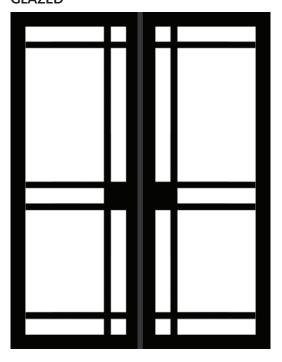




DD6316 LEITH PANEL




DD6316 LEITH GLAZED






DD6402 TROMOSO GLAZED WITH SMALL PANEL




DD6403 ORKNEY PANEL




DD6403 ORKNEY PANEL & GLAZED









DD6400 OSLO PANEL

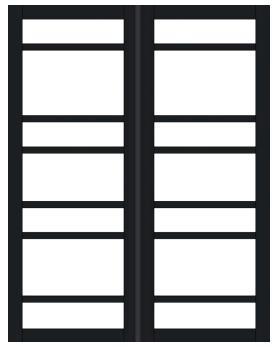




DD6405 METROPOLITAN PANEL




DD6405 METROPOLITAN GLAZED





DD6407 STOCKHOLM PANEL







DD6404 CORNWALL PANEL & GLAZED



DD6410 AVENUE GLAZED & PANEL




DD6409 MELVILLE PANEL




DD6419 CAIRO PANEL



DD6419 CAIRO GLAZED








DD6414 MALVAN PANEL




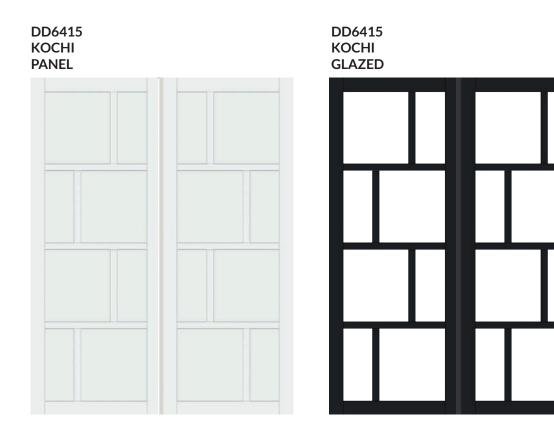
DD6414 MALVAN GLAZED






DD6435 SKYE PANEL






DD6416 CUSCO PANEL & GLAZED






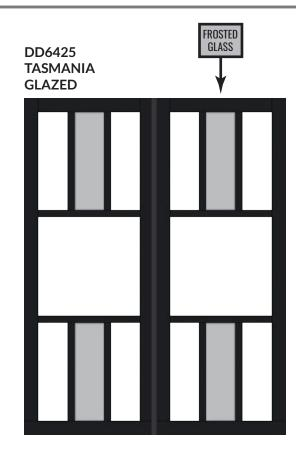
DD6416 TOKYO PANEL & GLAZED



DD6424










DD6431 JURA GLAZED WITH SMALL PANEL






DD6427 LAGOS PANEL



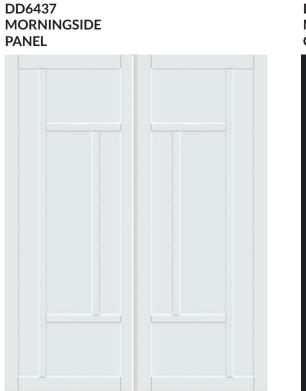
DD6427 LAGOS PANEL & GLAZED






DD6433 CALEDONIA PANEL

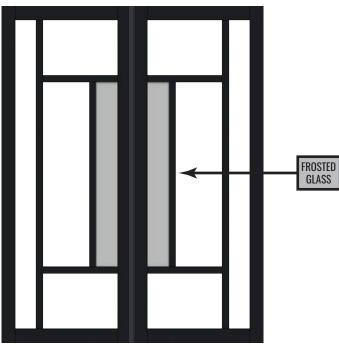





DD6437 MORNINGSIDE GLAZED



DD6438 PORTOBELLO GLAZED



DD6436 COLORADO PANEL





Handmade Eco]Urban Doors · Designs] Samples ¶ Offer

Multi door discount available.

To order a colour sample contact us at: enquiries@directdoors.com



Handmade Eco]Urban Doors · Door Pairs] Pairmaker


Any door pair can be supplied with or without the pairmaker.

If the pairmaker is selected, 12mm will be included in the overall sizes provided by the client.

The pairmaker is supplied loose so you can choose which door opens first when fitting.

Pairmakers finish will match your chosen door pair.





Bespoke Frame Lining kit will suit all doors from our Handmade Eco-Urban Range.

All precut to a set large dimension so they suit multiple door widths and heights, end legs both pre-drilled as is the lintol on one side with a template supplied to allow correct drilling of the other side of the lintol to your chosen width, all for ease of assembly, the pins, screws and caps are supplied but drilling for wall fixing has to be done by you to suit your home or project.

Single And Double Door Frames are available in Four Premium Primed colour options.

Thruframe Bespoke Door Lining Frames are 133x30mm thick with 62mm door stops and are mainly used where there is a timber stud style partition wall or a robust wall to give extra stability, the price is per 6 piece pack including the door stops, to suit one large doorway, sold in kit form.

Door Frame Material: Premium Primed MDF





Handmade Eco]Urban Doors- Handles Available

A range of handles to suit our Eco-Urban single and double doors.



FORME ARTEMIDE - URBAN GRAPHITE (FMS213UG)



FORME MILLY - DUAL FINISH (FMR158SCPC)



FORME ARTEMIDE- MATT BLACK (FMS213MB)



FORME BOSTON - URBAN GRAPHITE (FMR422UG)



FORME NAXOS - MATT BLACK (FMS215MB)



FORME ASTI - YESTER BRONZE (FMR254YB)



FORME ASTI - URBAN GRAPHITE (FMR254UG)



FORME ASTI - POLISHED CHROME (FMR254PC)

Handmade Eco]Urban Doors- Handles Available



FORME BOSTON - MATT BLACK (FMS422MB)



FORME BOSTON - URBAN GRAPHITE (FMR254PC)

Matching latches are also available.



FORME BOSTON -POLISHED CHROME (FMS422PC)



FORME ELLE - MATT BLACK (FMR236MB)

Please note: The Handmade Eco-Urban Doors will require a 64mm latch, do not drill any more than 70mm from the edge of the door.



Handmade Eco]Urban Doors · Pull Handles Available

Most Pull Handles Below are only suitable for our double doors.*



*Offset type suits single doors. Please use ball catches or similar (not latches) for this type of handle.

Handmade Eco]Urban Doors- Contact\Ordering



ECO Urban

Contact details:

Email : enquiries@directdoors.com

Contact Telephone Number: +44 (0)1968 671 681

Our admin hours are 8am until 4.30pm Monday to Thursday, 8am to 3.30pm on a Friday and 9am until 2pm on a Saturday, we are on lunch break from 12.15 to 1.15 Monday to Friday. We do not have access or a showroom for public viewing.

Our standard delivery service is operating for almost all products, albeit some may have slight delays that are subject to change due to supply source issues. Our aim is to dispatch all orders with a minimum of delay.











