









#### Warm wood beats cold steel.


Decorating your home is an exciting albeit daunting task. We try to make this as easy as possible for our customers, this is why we have decided to make our own range of stylish Handmade Bespoke Doors.

Sometimes, standard doors just aren't what you're looking for. Made n the UK, these British designed and made doors are some of the best on the market. Using sustainable sourced European solid laminated timber, we can make doors that are not only unique but it your individual needs.

# Single and double doors in four premium primed colours.

A new Eco Urban door range influenced by Industrial & Loft style décor, the Thru-Urban collection consists of numerous different styles that use panels and various glass styles combined with bold lines & geometric profiles to create an ultra-contemporary aesthetic.

Available in both single & double door configurations, we have a variation of panelled & glazed doors available with both clear and frosted glass, all have the choice of four premium primed colours; Black, White, Light Grey and Dark Grey. All these colours can be sent as a sample should you wish to colour match at home. Very on trend, these natural cool & crisp colours add an element of extravagance without the huge price tag to a range of bespoke doors made entirely in the UK.



### Handmade Eco-Urban Doors: Thickness, Stiles & Rails, Core

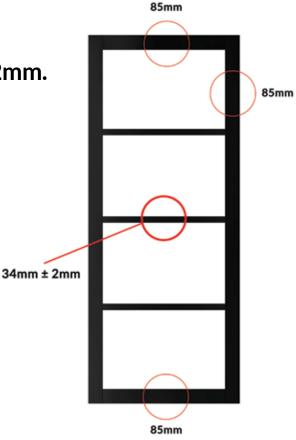
#### Rail & Stile breadths are 85mm, astragals are 34x40mm. All dimensions and thicknesses are ± 2mm.

These heavily dowel jointed solid laminated wood doors are **40mm thick** and are designed to meet the most demanding quality requirements. Eco-Urban are **British made** industrial style doors, made of sustainable, fast growing solid laminated timber .



The supplier of our **solid laminated core** timber for the Eco-Urban door range guarantee the wood is responsibly sourced and 100% FSC compliant.

Door stiles, rails and astragal materials are an Eco sustainable solid laminated timber in what is known as a laminated construction, this is when thick sections of timber are laminated to provide a product stronger and more stable than an individual timber section and all from FSC registered and managed forests, door panels are always 9mm thick moisture resistant MDF.





# Handmade Eco-Urban Doors: Colour, Finish

#### Four Premium Primed Colour Options - Samples available.




#### **Premium Primed Finish:**

#### The beauty of the grain may be visible on some of the real wood door material.

All our Eco-Urban products from our Thru brand are hand prepared with a premium high quality primer, these paint materials have been scientifically designed for our use in Germany from the world leading paint supplier "Remmers" and although we realise that some customers may feel the finish is more than enough we recommend the addition of a topcoat before hanging and then touching up thereafter.

One point to note is that all primed or painted doors but especially black primed doors will show movement between door rails and panels, the panel will possibly show "shrinkage" in the finish at the edges which will ultimately lead to customers unease, this is not a manufacturing issue, these doors need to be finished on site.



### Handmade Eco-Urban Doors: Hinges

The Eco-Urban are bespoke solid timber doors and four hinges are required due to their weight.

#### Hinges are available at an additional cost.

#### We suggest setting the hinges as shown in the pictures below:





### Handmade Eco-Urban Doors: Sizing

The below are minimum and maximum sizes\*

### **Single Doors:**

#### **Double Doors:**

Width: 600 - 1150mm Height: 1800-2350mm

Width: 1200 - 2300mm Height: 1800-2350mm

\*Smaller and larger sizes may be available, please ask for a quote if you need something different for under your staircase etc., we can also supply the full range pre-hinged and as a full frame/door set.

Matching frames are also available and can add additional width and height to the sizes above (see page 24 for more details).



# Handmade Eco-Urban Doors: Panel & Glass Options

#### Panel, Clear Glass & Frosted Glass options are available.

**Glass:** All doors except Baltimore will be 4mm Toughened glass, some of the smallest panes may be 4mm annealed glass, Baltimore doors are glazed with 6mm thick glass.

**Panels:** 9mm thick moisture-resistant MDF, recessed within the door thickness.





For our glazed versions we also have a choice of:

- White Laminate Glass
- Smoke Tinted Glass
- Reeded Glass

If there is any glass other than those listed above that you would like to order, please contact your supplier for a quote.



### Handmade Eco-Urban Doors: Panel & Glass Options



### **Panel Doors:**

Rails & Stiles: Solid laminated timber.

**Panels:** 9mm thick moisture resistant MDF, recessed within the door thickness.

Finish: Premium Primed

# **Glazed Doors:**

Rails & Stiles: Solid laminated timber.

**Glass:** All doors except Baltimore will be 4mm Toughened glass, some of the smallest panes may be 4mm annealed glass, Baltimore doors are glazed with 6mm thick glass.

Finish: Premium Primed



# Handmade Eco-Urban Doors: Glazing

#### Glass supplied with our Handmade Eco-Urban doors conforms to British Standard BS EN 12600

# **Glazing**:

A feature of safety glass is that each pane will have a safety stamp etched within the glass. The style and positioning of this etching varies depending on the manufacturer, most will be visible but some may be discreet or on occasion, they are hidden. This feature is in order to comply with safety building regulations and we, therefore, have no control over the requirement or style (annealed glass will not have a safety stamp).

Safety glass is defined as glass which must have passed an impact test and either must not break or must break safely. The test is intended to classify flat glass products into three principal classes by performance under impact and by mode of breakage.

### **Characteristics of toughened glass:**

#### Fragmentation

Should the glass break, it will fragment into small pieces with dulled edges, thereby greatly reducing the risk of injury.

#### Increased resistance to mechanical stresses

Toughened glass offers impact resistance and bending strength up to five times more than annealed glass of the same thickness.


#### Increased resistance to thermal stresses

It offers greater resistance to thermal stresses than ordinary float annealed glass.






#### DD6301 BALTIMORE GLAZED




#### DD6305 MANCHESTER PANEL

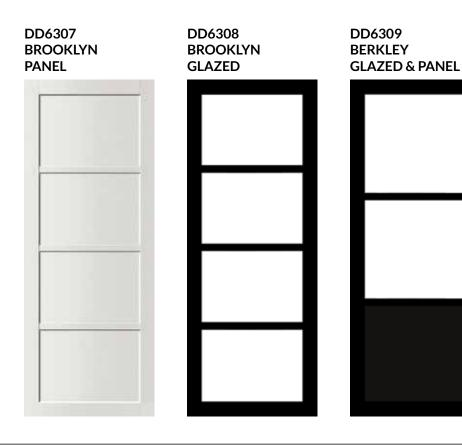


DD6306 MANCHESTER GLAZED



DD6310 STATEN GLAZED & PANEL

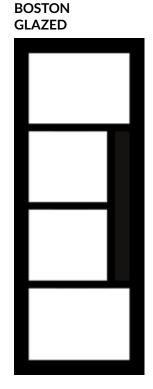




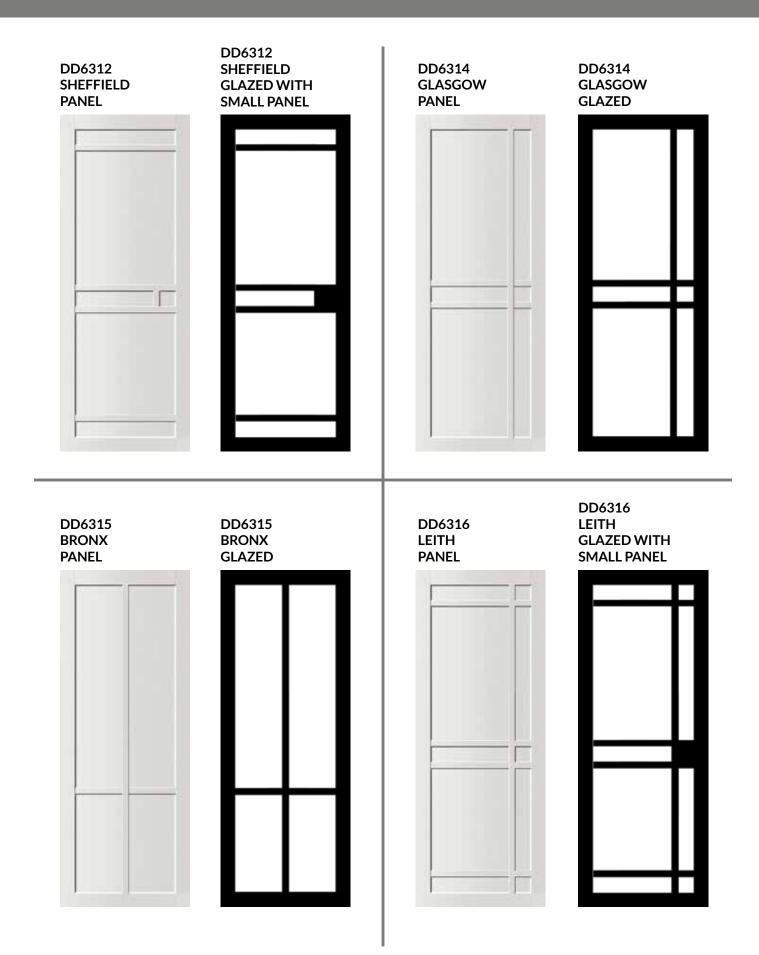
DD6311


DD6311 BOSTON PANEL






15








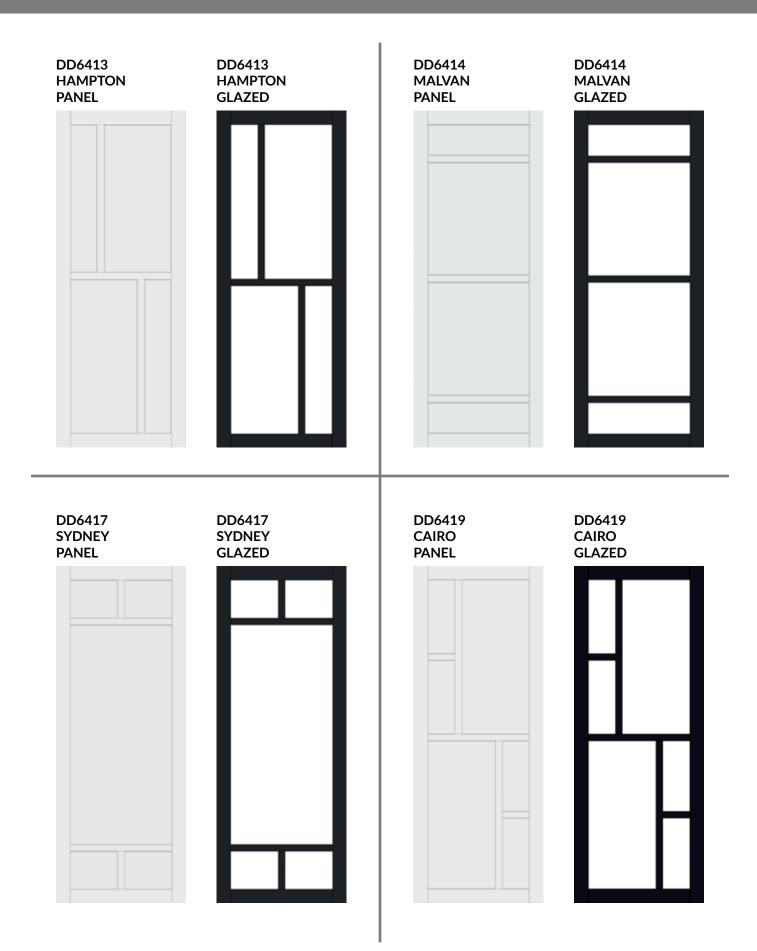


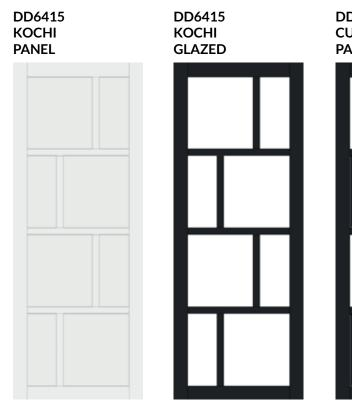
DD6410 AVENUE GLAZED & PANEL



DD6434 IRVINE PANEL












#### DD6422 MILAN PANEL

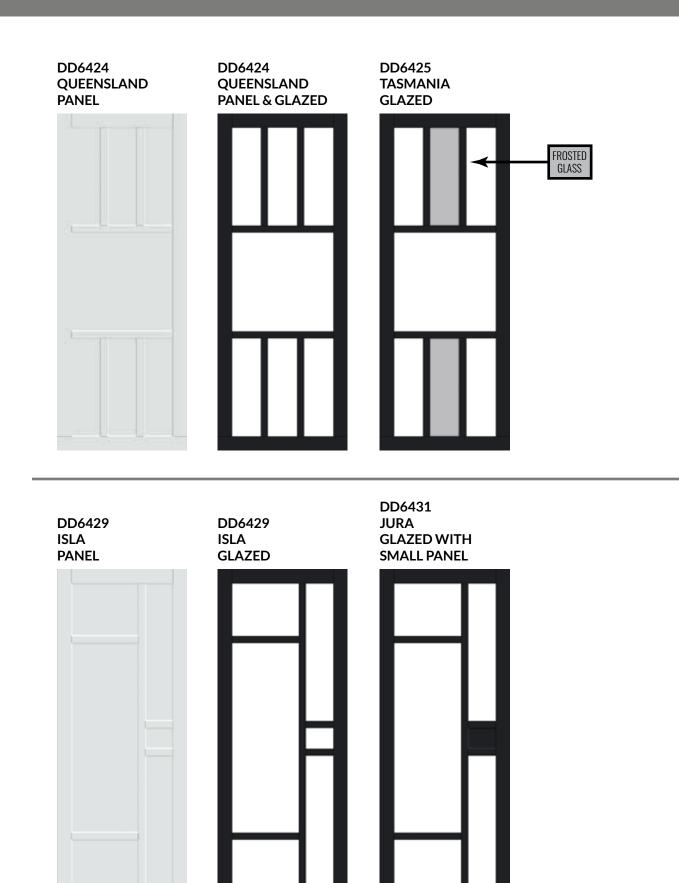


DD6422 MILAN GLAZED

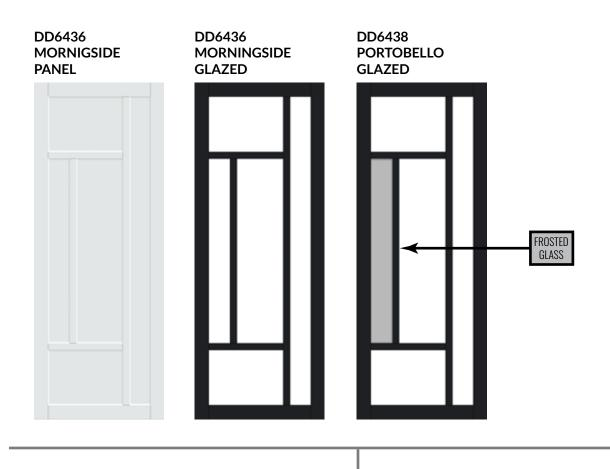


DD6423 TOKYO PANEL & GLAZED










#### DD6436 COLORADO PANEL



DD6435 SKYE PANEL



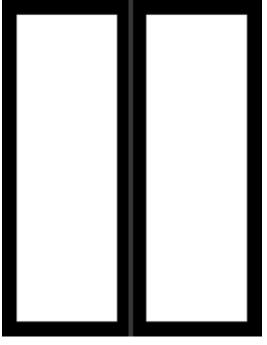




# DOUBLE DOORS



DD6301 BALTIMORE GLAZED

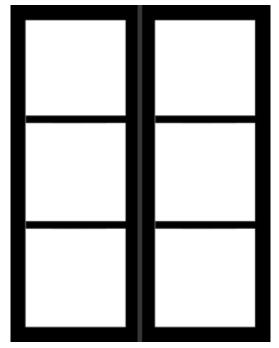


#### DD6305 MANCHESTER PANEL

DD6301

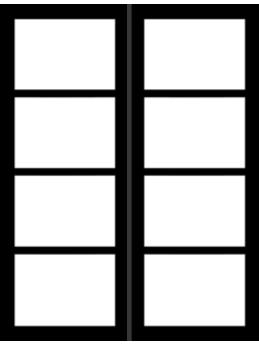


#### DD6306 MANCHESTER GLAZED






DD6307 BROOKLYN GLAZED




#### DD6310 STATEN GLAZED & PANEL





#### DD6309 BERKLEY GLAZED & PANEL

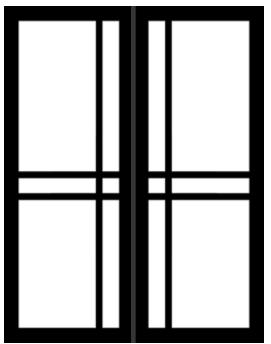




#### DD6314 GLASGOW PANEL



DD6314 GLASGOW GLAZED

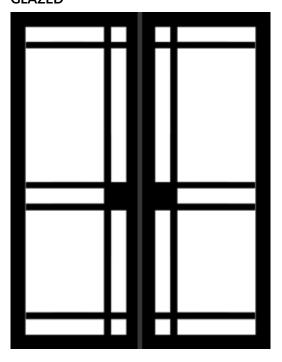





#### DD6316 LEITH PANEL



#### DD6316 LEITH GLAZED



TROMOSO PANEL DD6402 TROMOSO GLAZED WITH SMALL PANEL




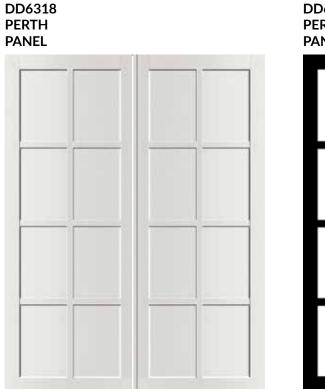
#### DD6403 ORKNEY PANEL

DD6402




#### DD6403 ORKNEY PANEL & GLAZED









#### DD6400 OSLO PANEL






#### DD6405 METROPOLITAN PANEL




#### DD6405 METROPOLITAN GLAZED






#### DD6407 STOCKHOLM PANEL







DD6404 CORNWALL PANEL & GLAZED




DD6410 AVENUE GLAZED & PANEL




#### DD6409 MELVILLE PANEL




#### DD6419 CAIRO PANEL



#### DD6419 CAIRO GLAZED








#### DD6414 MALVAN PANEL




#### DD6414 MALVAN GLAZED






#### DD6435 SKYE PANEL






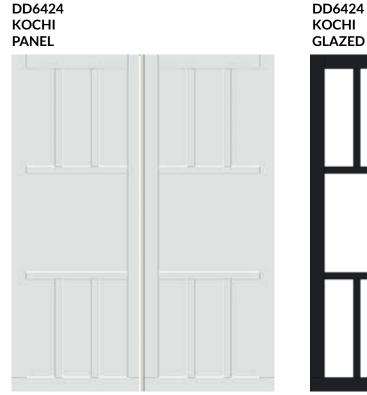
DD6416 CUSCO PANEL & GLAZED



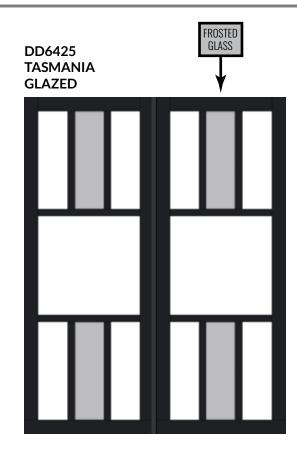


DD6416 TOKYO PANEL & GLAZED












DD6431 JURA GLAZED WITH SMALL PANEL





#### DD6427 LAGOS PANEL



DD6427 LAGOS PANEL & GLAZED



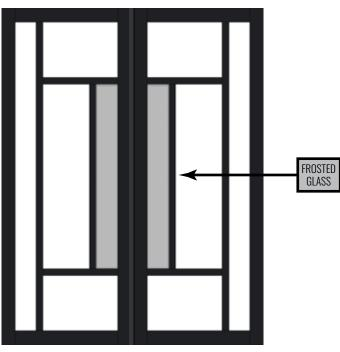


#### DD6433 CALEDONIA PANEL






DD6438 PORTOBELLO GLAZED



DD6436 COLORADO PANEL





#### Handmade Eco-Urban Doors: Designs - Samples & Offer

Multi door discount available.

If you require a colour sample, please get in touch with your supplier.



### Handmade Eco-Urban Doors: Door Pairs - Pairmaker


#### Any door pair can be supplied with or without the pairmaker.

If the pairmaker is selected, 12mm will be included in the overall sizes provided by the client.

The pairmaker is supplied loose so you can choose which door opens first when fitting.

Pairmakers finish will match your chosen door pair.





# Bespoke Frame Lining kit will suit all doors from our Handmade Eco-Urban Range.

All precut to a set large dimension so they suit multiple door widths and heights, end legs both pre-drilled as is the lintol on one side with a template supplied to allow correct drilling of the other side of the lintol to your chosen width, all for ease of assembly, the pins, screws and caps are supplied but drilling for wall fixing has to be done by you to suit your home or project.

# Single And Double Door Frames are available in Four Premium Primed colour options.

Thruframe Bespoke Door Lining Frames are 133x30mm thick with 62mm door stops and are mainly used where there is a timber stud style partition wall or a robust wall to give extra stability, the price is per 6 piece pack including the door stops, to suit one large doorway, sold in kit form.

Door Frame Material: Premium Primed MDF





#### Handmade Eco-Urban Doors: Handles Available

#### A range of ironmongery to suit our Eco-Urban single and double doors.









SHELTON BLACK (TH-003-BLACK)

SHELTON SATIN STAINLESS (TH-003-SSS)



SHELTON POLISHED STAINLESS STEEL (TH-003-BSS)


Matching locks and minimalistic thumb-turns for the bathroom doors are also available. Please ask your supplier for more details.



**Please note:** The Handmade Eco-Urban Artisan Doors will require a maximum 64mm latch. Do not drill any more than 70mm from the edge of the door.

### Handmade Eco-Urban Doors: Handles Available

#### The below are available from Autumn 2023



ORLANDO BLACK (TH-019-BLACK)

ORLANDO SATIN STAINLESS (TH-019-SSS)

ORLANDO POLISHED STAINLESS STEEL (TH-019-BSS)

Matching locks and minimalistic thumb-turns for the bathroom doors are also available. Please ask your supplier for more details.

#### Handmade Eco-Urban Doors: Hinges Available





CERBERUS CONCEALED HINGE SATIN CHROME (G135-SSS)

CERBERUS CONCEALED HINGE BLACK (G135-BLACK)







DD RADIUS HINGE SATIN STAINLESS STEEL (H433-SSS)



DD RADIUS HINGE BLACK (H433-BLACK)



DD HINGE POLISHED STAINLESS STEEL (H42652-BSS)



DD HINGE SATIN STAINLESS STEEL (H42652-SSS)



DD HINGE BLACK (H42652-BLACK)

### Handmade Eco-Urban Doors: Contact, Ordering



### Delivery

Our standard delivery service is operating for almost all products, albeit some may have slight delays that are subject to change due to supply source issues. Our aim is to dispatch all orders with a minimum of delay.

We provide tailored support and exceptional service, creating a bespoke door experience that makes our clients feel valued and cared for. We aim to build long-term relationships built on trust and mutual respect.



