

Drop-In Modular/Ganged Slim Heated Wells

Models:

HWBI-S2, -S2D, -2SDA, -S2M, -S2MA HWBI-S3, -S3D, -S3DA, -S3M, -S3MA HWBI-S4, -S4D, -S4DA, -S4M, -S4MA


Hatco Drop-In Modular/Ganged Slim Heated Wells keep hot food at safe-serving temperatures, with better quality construction, longer holding times and more accurate temperatures. They are full-sized wells but placed lengthwise and grouped together in a modular fashion to provide customers with a complete steam table that has an easy reach, regardless of the sneeze guards. This one modular unit also means easy installation with a clean integrated look for your buffet line.

Choose the number of wells, from 2 to 4 well configurations, as well as voltage, auto-fill, controls, drain, cord and mounting options. Each well has its own individual control to regulate the temperature of each separate food offering. The auto-fill option automatically fills and replenishes water without checking and maintaining individual or manifold drain options let you empty wells quickly and easily.

Standard features

- Fully insulated wells on sides and bottom ensure better heat retention and cooler surrounding surfaces for customer safety
- Separate lighted On/Off rocker switch and temperature dial for easy operation
- 50% larger drain with flat screen simplifies cleaning and holds pans level
- Faster pre-heat and recovery for improved energy efficiency
- Easy service access to heating elements and thermostats
- Stainless steel well construction and solid brazed drain fitting joints for durability
- Includes a 6' (1829 mm) conduit for convenient placement of controls
- Wells are designed for both WET or DRY operation

Project _	
Item # _	
Quantity	



paris and standard single control box
Options (available at time of purchase only)
\Box Three-Phase Wiring (field convertible and not available for export voltages
☐ Copper Drain Manifold with side exit
□ Copper Drain with bottom exit
☐ Cord for HWBI-S2, -S3, -S4 (Single phase/single control box only, not for export voltages)
Accessories
Rectangular Full-Size Stainless Steel Food Pans: □Third-Size (2.5" [64 mm] H)□ Half-Size (2.5" [64 mm] H) □Full-Size (2.5" [64 mm] H)□ □Full-Size (4" [101 mm] H) □Full-Size (6" [152 mm] H)
Round Food Pans: 4 Quart (4 Liter) 7 Quart (7 Liter)
Hinged Lid for Round Pans: □ 4 Quart (4 Liter) □ 7 Quart (7 Liter)

☐ Full-Size Adapter to Convert Warmers to hold Round Pans: Holds two 4-Quart (4-Liter) Rounds

☐ Holds two 7-Quart (7-Liter) Rounds

☐ 4 Quart (4 Liter) ☐ 7 Quart (7 Liter)

Support Bars: □ 12" (305 mm)

☐ Half-Size

Ball Valve for Unit with Drains:

Notched Lid for Round Pans:

Stainless Steel Wire Trivets:

□1" □¾"

Gate Valve for Unit with Drains:

□1"

☐ Heated Well Remote Handle for ¾" drains

For operation, location and safety information, please refer to the Installation & Operating Manual.







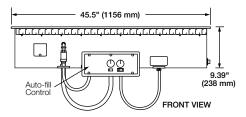




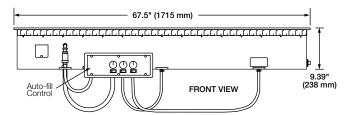
Drop-In Modular/Ganged Slim Heated Wells

Models: HWBI-S2, -S3, -S4 (with/without Drains and Manifolds)

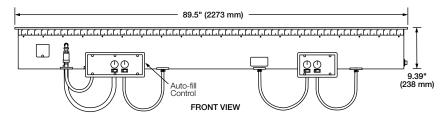
HWBI-S2 Series



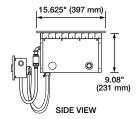
HWBI-S3 Series



HWBI-S4 Series



All HWBI-S2, -S3, -S4 Series (Side view)



Please specify the following with each order:

- 1. Desired Voltage: 208, 220 or 240V A. Single phase
 - B. Three phase (Optional, not available for export)
- 2. Number of Modular/Ganged Slim Heated Wells Required:

2-, 3-, 4-pan

NOTE: Modular/Ganged Slim units are only offered as rectangular, full-size (placed lengthwise) (12" x 20" [305 x 508 mm])

- 3. Drain (With or without choose drain below):
 - A. Standard Individual Well ¾" NPT Drain
 - B. Manifold 1" NPT Drain with side drain, field selectable left or right side
 - C. Manifold 1" NPT Drain with bottom drain, field selectable left or right well
- Cord (with or without) Optional on HWBI-S2, -S3, -S4 models, single phase and single control units (not for export)
- 5. Auto-fill (With or without)

6. Agency:

- A. UL, C-UL
- B. UL-EPH (Sanitary listing)
- C. CE mark available
- 7. Control:
 - A. Single Control box (Standard on all units)
 - B. Split Controls boxes (Optional on 4-pan units, not available in Canada)

DROP-IN MODULAR/GANGED SLIM HEATED WELLS COUNTERTOP CUT-OUTS

Model	Minimum Width	Maximum Width	Minimum Depth	Maximum Depth
HWBI-S2 Series	44.125" (1121 mm)	44.375" (1127 mm)	14.25" (362 mm)	14.5" (368 mm)
HWBI-S3 Series	66.125" (1680 mm)	66.375" (1686 mm)	14.25" (362 mm)	14.5" (368 mm)
HWBI-S4 Series	88.125" (2238 mm)	88.375" (2245 mm)	14.25" (362 mm)	14.5" (368 mm)

HATCO CORPORATION (800) 558-0607 | (414) 671-6350

P.O. Box 340500 Milwaukee, WI 53234-0500 U.S.A. www.hatcocorp.com | support@hatcocorp.com

Form No. HWBI-S Spec Sheet Page 2 of 3 April 2019



Drop-In Modular/Ganged Slim Heated Wells

Models: HWBI-S2, -S3, -S4 (with/without Drains and Manifolds)

SPECIFICATIONS Drop-In Modular/Ganged Slim Heated Wells

The shaded areas contain electrical information for International models only

Model	Dimensions (Width x Depth x Height)	Volts	Phase	Watts	Amps	Optional Plug	Control Configuration	Ship Weight*
HWBI-S2 HWBI-S2D HWBI-S2DA* HWBI-S2M HWBI-S2MA	45.5" x 15.625" x 9.39" (1156 x 397 x 238 mm)	208 208 240 240	Single Three Single Three	2415 2415/2640 2218/2415	11.6 10.1 10.1 8.7	6-15P Not Available 6-15P Not Available	Standard single	84 lbs. (38 kg) 81 lbs. (37 kg) 81 lbs. (37 kg) 84 lbs. (38 kg) 91 lbs. (41 kg)
		220			11.0	BS 1363		
		220-230-CE 230-240-CE	Single		11.0/11.5 9.6/10.1	Not Available		
HWBI-S3 HWBI-S3D HWBI-S3DA* HWBI-S3M	67.5" x 15.625" x 9.39"	208 208 240 240	Single Three Single Three	3615	17.4 10.1 15.1 8.8	6-30P Not Available 6-20P Not Available	Standard single	118 lbs. (54 kg) 115 lbs. (52 kg) 125 lbs. (57 kg) 125 lbs. (57 kg)
HWBI-S3MA	(1715 x 397 x 243 mm)	220			16.4			125 lbs. (57 kg)
		220-230-CE 230-240-CE	Single	3615/3951 3320/3615	16.4/17.2 14.4/15.1	Not Available		3,
HWBI-S4 HWBI-S4D	89.5" x 15.625" x 9.39" (2273 x 397 x 243 mm)	208†	Single	4815	23.2	6-30P	Standard single Optional split (Not available in Canada)	155 lbs. (70 kg) 155 lbs. (70 kg) 160 lbs. (73 kg) 154 lbs. (70 kg 153 lbs. (69 kg
HWBI-S4DA*		208	Three		15.8	Not Available		
HWBI-S4M HWBI-S4MA		240 [†]	Single		20.1	6-30P		
		240	Three		13.7	Not Available		
		220			21.9			
		220-230-CE 230-240-CE	Single	4815/5262 4422/4815	21.9/22.9 19.2/20.1			

[†]Unit with multiple circuit connections. Each circuit requires a sepearate circuit breaker. *Auto-fill located on left control only and fills left-hand well. To fill all wells, drains must be connected with external manifold by installer.

PLUG CONFIGURATIONS (Optional)











PRODUCT SPECS Drop-In Modular/Ganged Slim Heated Wells

Form No. HWBI-S Spec Sheet

The Drop-In Modular/Ganged Slim Heated Well shall be a model manufactured by the Hatco Corporation, Milwaukee, WI 53234 U.S.A.

The Drop-In Modular/Ganged Slim Heated Well shall be rated atwatts,volts, and beinches (millimeters) in overall width and beinches

(millimeters) in overall depth. It shall consist of stainless and aluminized steel housing with a metal sheathed heating element, EZ locking hardware for installation, and a remote thermostat with lighted power switch.

Warranty consists of 24/7 parts and service assistance (U.S. and Canada only).

P.O. Box 340500 Milwaukee, WI 53234-0500 U.S.A. www.hatcocorp.com | support@hatcocorp.com

(800) 558-0607 (414) 671-6350

Page 3 of 3 April 2019

^{*} Shipping weight includes packaging