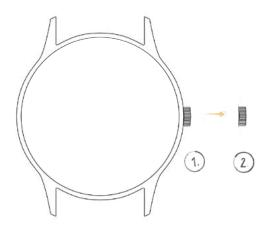
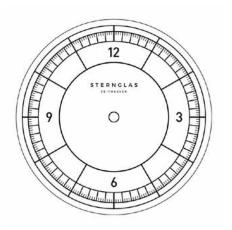
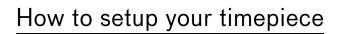
ZEITMESSER







- O1 Remove the lock on the crown.
- Now you are ready to <u>set the time.</u> To do so, pull the crown to position 2 and turn until the hands are in the correct position.
- Now you can push the crown back to the starting position (position 1).

