6 Piece Sling Patio Set

with Folding Chairs



Assembly Instructions

Made in China

The owner's manual contains important safety information as well as assembly, use and maintenance instructions. Keep the packaging and bags away from children and dispose of all packaging properly before use. Keep this manual for future reference.



PLEASE DO NOT RETURN THIS PRODUCT TO THE STORE

We will be happy to correct any problems that you may have, or answer any of your questions regarding the purchase of this product. Please contact us at our Toll Free customer service number 1-800-599-8898 for any assistance and replacement parts. Thank You.

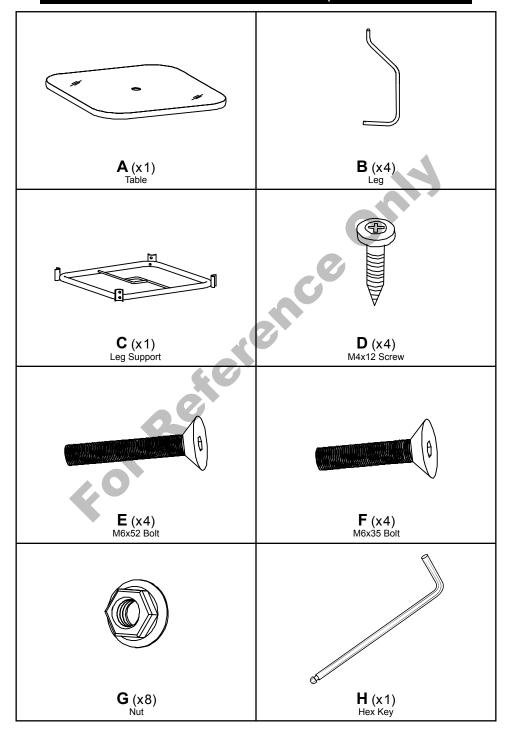
Dist. by TDC USA, Inc. Fairfield, NJ 07004 ©2023 All Rights Reserved. Made in China Item 20560, 20574, 20579 www.tdcusainc.com

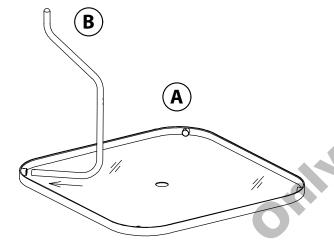
A WARNING!

- Keep all children and pets away from assembly area.
 Children and pets should be supervised when they are in the area of the product construction.
- Some parts may contain sharp edges. When assembling and using this product, basic safety precautions should always be.
- Please read all the instructions and warnings before assembling. In order to make the whole product adjust to the best, please install all the screws on the product and tighten all the screws after adjusting the product which can stand on the floor even. Not intended for commercial use.
- · Check all bolts for tightness before use.
- IMPORTANT check and tighten bolts often to keep them secure

- CHOKING HAZARD Small parts. Not suitable for children under 36 months. The product contains small parts, keep children away when assembling.
- · ADULT ASSEMBLY REQUIRED.

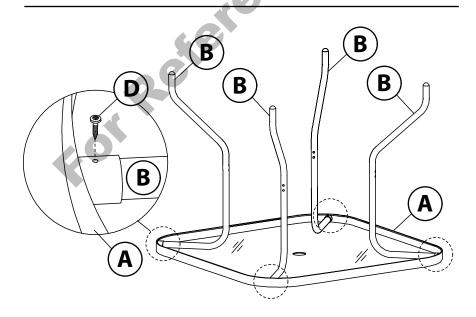
Parts | 4





Step 1:

Carefully lay Table (A) upside down on the ground; be mindful of the glass when setting it down. Insert end of Leg (B) into the plastic-insert inside of rim of Table (A). Follow this step to place the remaining Legs (B) at each corner of Table (A).



Step 2:

Insert Screws (D) through these plastic-inserts and into the Legs (B); see Figure 1. It is recommended to not tighten screws and bolts completely until all parts have been assembled.

Step 3:

Place Leg Support (C) in between the four previously assembled Legs (B); see Figure 2. Insert one Bolt M6x52 (E) through a Leg (B) and through the bracket and the ring of Leg Support (C). Use a Nut (G) to hold these parts together; do not tightened down all the way. Insert one Bolt M6x35 (F) in the adjacent eyelet so that this bolt goes through the Leg (B) and only the bracket of Leg Support (C). Use a Nut (G) to hold these parts together. Follow these steps to assemble the remaining Legs (B) to Leg Support (C).



Step 4:

Tighten all screws and bolts left loose throughout the assembly process. Carefully turn the table right-side up.

Limited Warranty | 7

LIMITED WARRANTY

Please contact our service hot line by phone, email, or fax when needing assistance with assembly or with faulty parts. This allows us to provide support in the event of possible operator errors.

All furniture manufactured and sold by TDC USA, Inc. is warranted to the original purchaser against defects in workmanship and materials. If a product manufactured by TDC fails during the first year from date of purchase under the terms of our limited warranty, TDC will replace the item at no charge. After one year, it will be the original purchases' responsibility to pay for freight and packing. TDC reserves the right, in the case of discontinued or out of production models, to replace with an item of similar quality. (Glass breakage is not warranted.)

NOTE: You must retain original receipt to obtain warranty!

FRAMES:

Frames are warranted against defects in materials and workmanship from the date of original purchase. Damage to frames or welds due to commercial use, improper assembly, exposure to water and sub-freezing temperatures, and/or abuse are not covered.

FABRIC:

Fabric on cushions, slings, and umbrellas is warranted against separation at the seams. Fading, mildew, and/or discoloration due to exposure to elements, chemicals, and spills are not covered.

POWDER COAT AND/OR PAINT:

The finish is warranted against blistering, peeling, or cracking. Fading resulting from exposure to the elements, chemicals, and spills are not covered. Scratches and chips due to normal wear and use are not covered.

FREIGHT & PACKING:

TDC will be responsible for shipping, handling, and packaging charges for all valid warranty claims.

CARE & MAINTENANCE:

Be careful to never allow water build up in fames as this will cause corrosion and freeze damage in cold climates. Wash all frames with a solution of mild soap and water. Rinse will clean water and dry with a soft absorbent cloth towel. Frames can be treated with a liquid wax for maximum protection against UV rays and/or salty damp air. If your set includes cushions, slings, and/or an umbrella, they may be cleaned be hand with a solution of soap and water with a clean water rinse.

LIMITED WARRANTY EXCLUSIONS:

- Damage caused by acts of nature
- Wind damage
- Failure caused by unreasonable, unanticipated, or abusive use
- Failure caused by a lack of reasonable and necessary care and maintenance
- Normal fade of fabrics, upholstery, or woven materials
- Glass table tops
- Bursting or cracking of tubing due to exposure to water and freezing temperatures
- Changes in wood color due to the natural aging of the wood

A sales receipt must be provided to validate the 1-Year Limited Warranty.

Customer Service:

Monday - Friday • 9:00 am - 5:00 pm

Phone: 800-599-8898

Email: support@tdcusainc.com

TDC USA, Inc. 5 Industrial Rd, STE 1 Fairfield, NJ 07004-3017 con Reference

6 Piece Sling Patio Set

with Folding Chairs

Dist. by TDC USA, Inc. Fairfield, NJ 07004 ©2023 All Rights Reserved. Made in China. Item #20560, 20574, 20579

Questions and Comments
1-800-599-8898 (9 am - 5 pm EST)
www.tdcusainc.com