
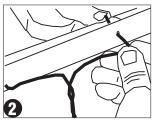
plastic delta trap



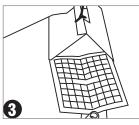
assembling the trap




fold and attach at the roof by pushing the tab through the slit, through holes making a triangle shape



square off the wire and insert through holes



place the sticky liner face-up in the trap



place lure in the center of the sticky liner, use tweezers to align correctly




fold the borders into the corners to encase the trap



install the trap at the specified height or at eye level

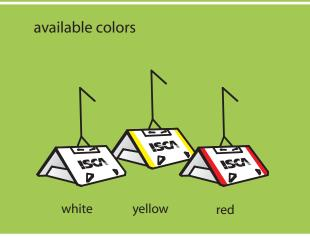


info@iscatech.com www.iscatech.com www.isca.com.br PO Box 5266 Riverside, California 92517 USA



plastic delta trap

- made with durable plastic
- plastic protects against ultra violet rays which prolongs the life of the trap
- long field life
- replaceable sticky inserts contain permanent adhesive and printed grid to aid in insect counting
- easy to assemble and manage
- use with species specific pheromone-based ISCAlures to attract insects (ISCAlure sold separately)



product specifications

parts	characteristics	measurements
1 housing	durable plastic	28.2 x 53.7 cm 74.9 g
1 hanger	galvanized wire	30 cm 8.3 g
2 sticky liners	paper panel with adhesive glue and printed grid	20.5 g/liner